

Ecommerce Sales Dashboard

Qtr 1

Qtr 2

Qtr 3

Qtr 4

All

438K

Sum of Amount

5615

Sum of Quantity


37K

Sum of Profit

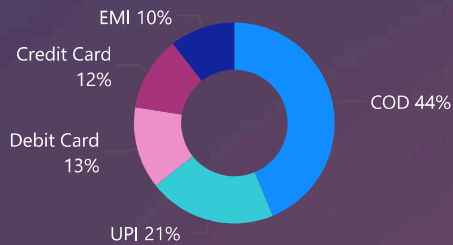
121K

Sum of AOV

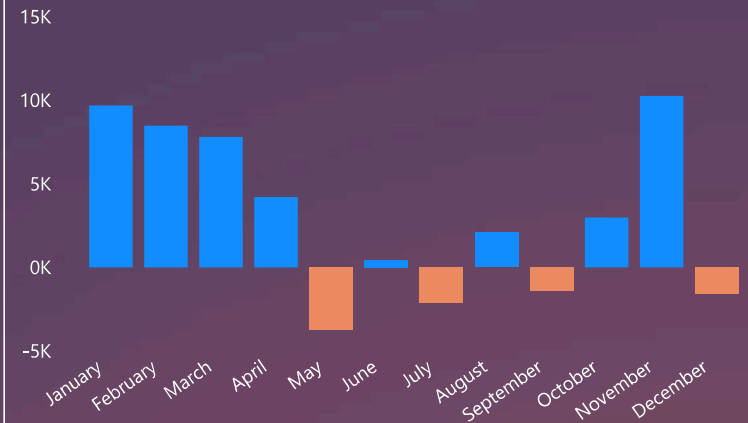
Top 5 States



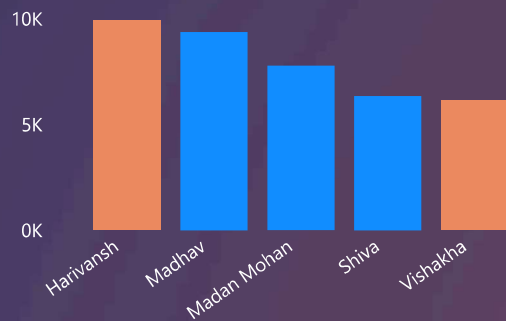
Sum of Quantity by PaymentMode



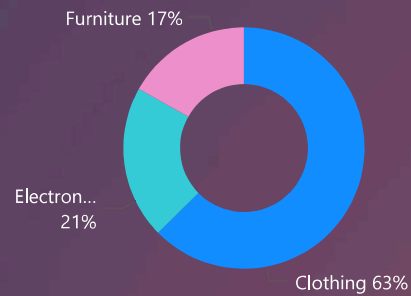
Profit by Month



Top 5 Customers



Sum of Quantity by Category



Profit by Month

