

blinkit

India's Last Minute App

Outlet Establishment Year

2011

2022

Outlet Size

All

Outlet Type

All

\$1.20M
TOTAL SALES



\$141
AVERAGE SALES



8,523
NO OF ITEMS



3.92
AVERAGE RATINGS



Total Sales

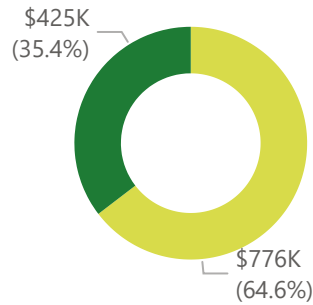
Average Sales

Average Ratings

No of Items

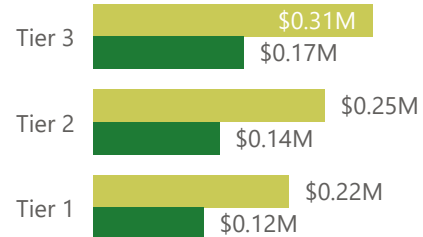
Item Fat Content

Low Fat Regular

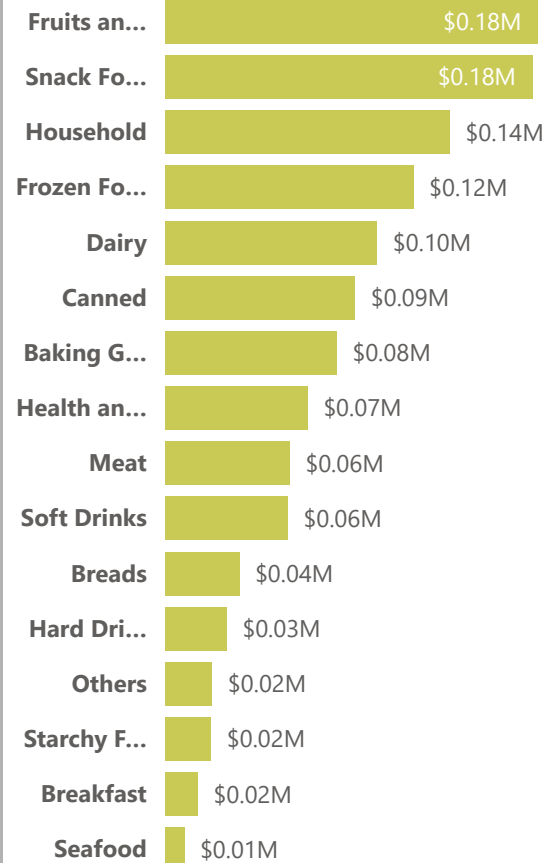


Fat Content & Outlet Location Type

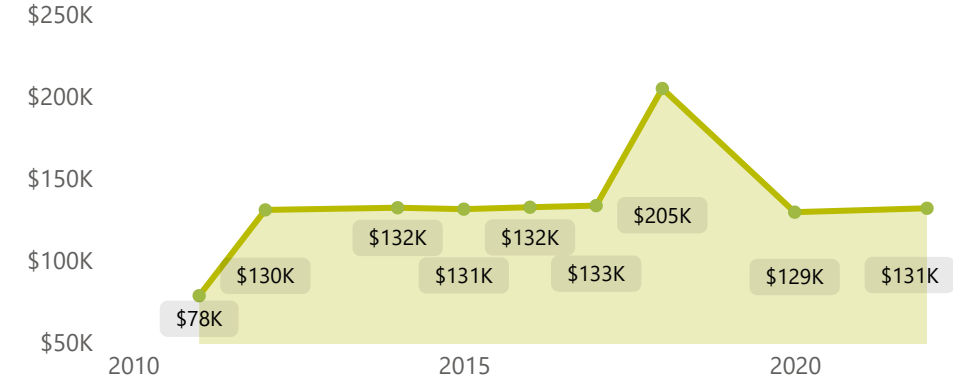
Low Fat Regular



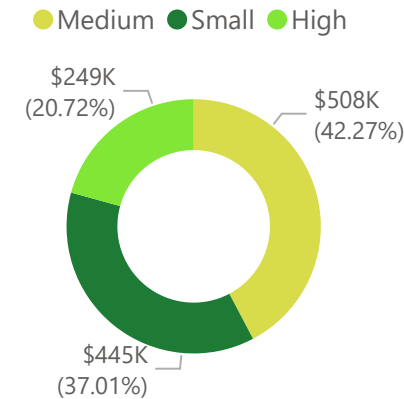
Item Type



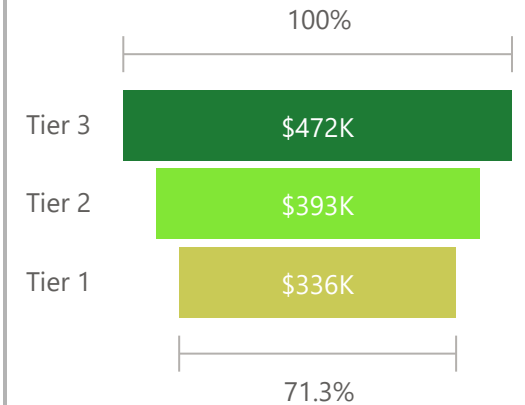
Total Sales by Outlet Establishment Year



Total Sales by Outlet Size



Total Sales by Outlet Location Type



Outlet Type	Total Sales	Avg Sales	No of Item	Avg Rating	Item Visibility
Grocery Store	\$1,51,939	\$140	1083	3.93	0.10
Supermarket Type1	\$7,87,550	\$141	5577	3.92	0.06
Supermarket Type2	\$1,31,478	\$142	928	3.93	0.06
Supermarket Type3	\$1,30,715	\$140	935	3.91	0.06