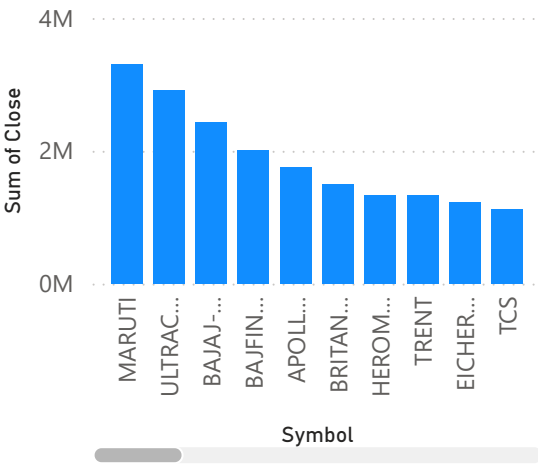
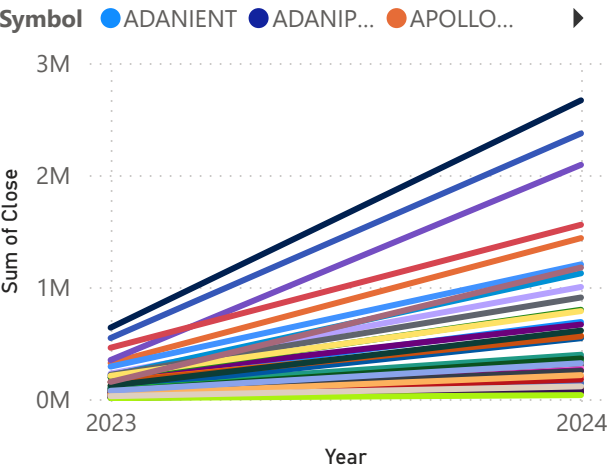


Top Performing Stocks(TOP 10 GREEN STOCKS)



PRICE TREND(Cumulative Return)



MARKET SUMMARY

97bn

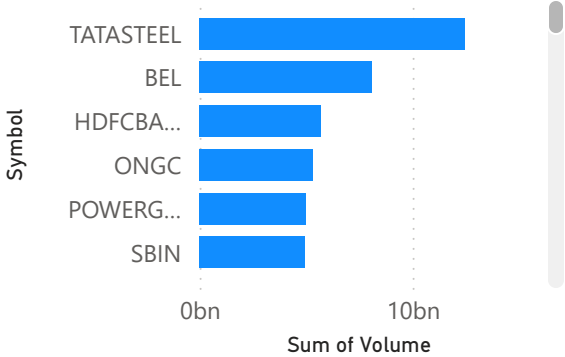
Sum of Volume

MARKET SUMMARY

Total Stocks

Symbol
ADANIENT
ADANIPTS
APOLLOHOSP
ASIANPAINT
AXISBANK
BAJAJ-AUTO
BAJAJFINSV
BAJFINANCE

Highest Volume Stocks(VOLATILITY)



CORRELATION

Symbol	Sum of Close
ADANIENT	8,38,670.20
ADANIPTS	3,57,989.45
APOLLOHOSP	17,58,363.25
ASIANPAINT	8,57,504.70
AXISBANK	3,19,916.85
BAJAJ-AUTO	24.38.469.00
Total	3,47,81,698.39

34.78M

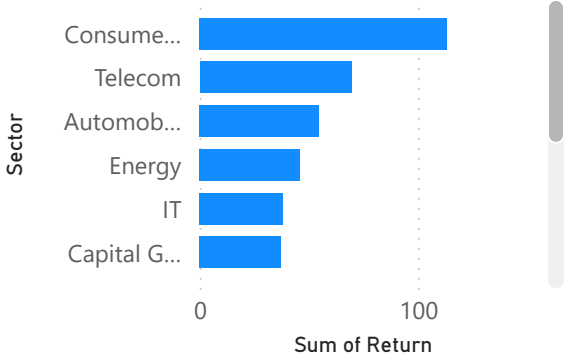
Sum of Close

MARKET SUMMARY

SLICER

Year	Quarter	Month	Day
2023	Qtr 1	January	1
2023	Qtr 1	January	2
2023	Qtr 1	January	3
2023	Qtr 1	January	4
2023	Qtr 1	January	5
2023	Qtr 1	January	6
2023	Qtr 1	January	7
2023	Qtr 1	January	8

SECTOR PERFORMANCE



Monthly Top Gainers/Losers

Symbol	Year	Quarter	Month	Day	Sum of Close
ADANIENT	2023	Qtr 4	October	3	2,387.25
ADANIENT	2023	Qtr 4	October	4	2,464.95
ADANIENT	2023	Qtr 4	October	5	2,466.35
ADANIENT	2023	Qtr 4	October	6	2,478.10
ADANIENT	2023	Qtr 4	October	9	2,442.60
ADANIENT	2023	Qtr 4	October	10	2,498.30
ADANIENT	2023	Qtr 4	October	11	2,488.60
Total					3,47,81,698.39

ADANIENT

First Symbol