

E-commerce sales Analysis dashboard

total_sales

1,609,488.86

Total_customers

21,241

cust_state

51

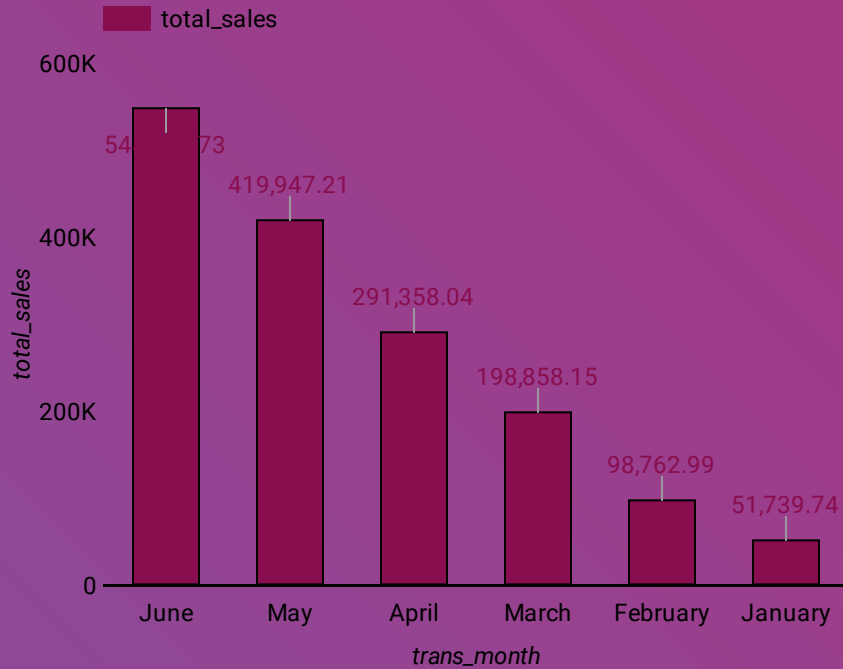
prod_title

21

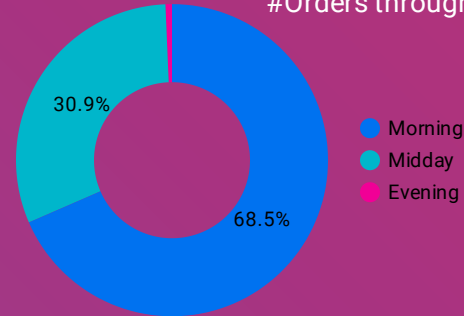
total_sales

42

#Sales by Month



#Orders throughout Day

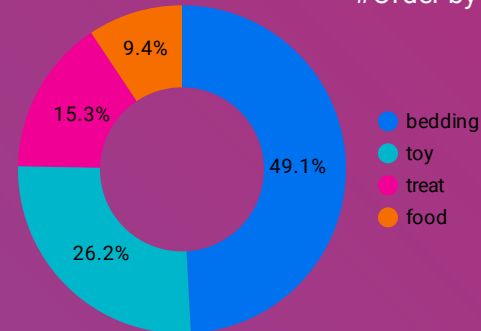


prod_category

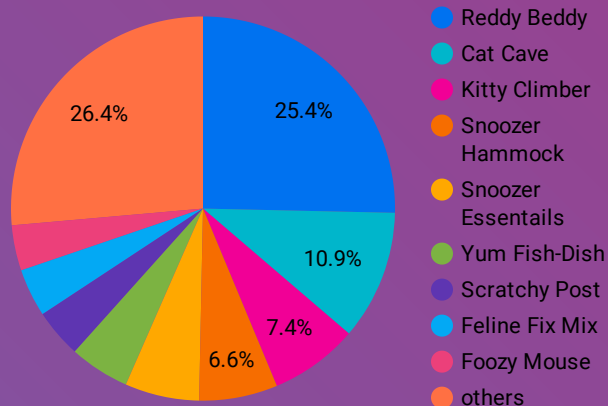
trans_month

cust_state

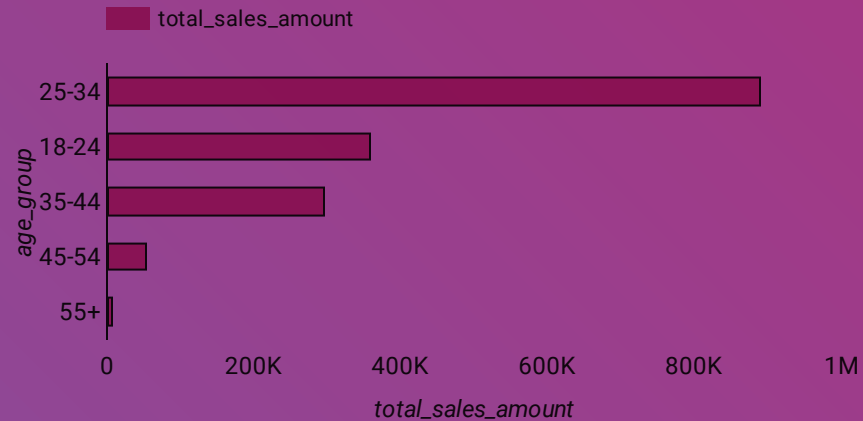
#Order by category



#Most sold product



#Orders by age groups



#Physical Location of most Of Customers

	cust_stat...	number_...	total_sales
1..	Wyoming	19	1,256.5
2..	Wisconsin	156	11,600.89
3..	West Virginia	61	5,602.62
4..	Washington	205	15,697.97
5..	Virginia	255	18,049.04
6..	Vermont	23	1,645.95
7..	Utah	94	8,397.14
8..	Texas	836	63,355.13
9..	Tennessee	191	14,953.04
1..	South Dakota	19	1,362.68
1..	South Caroli...	161	12,838.01

1 - 51 / 51

< >

