

# ELECTRIC VEHICLE ANALYSIS

Total Vehicles

150.42K

Avg Electric Range

67.83

FILTER PANEL

City

All

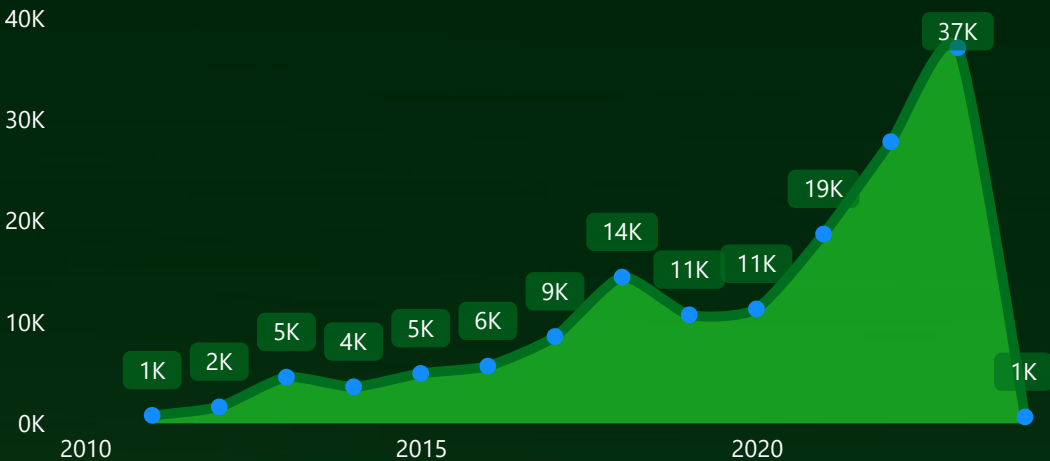
Electric Utility

All

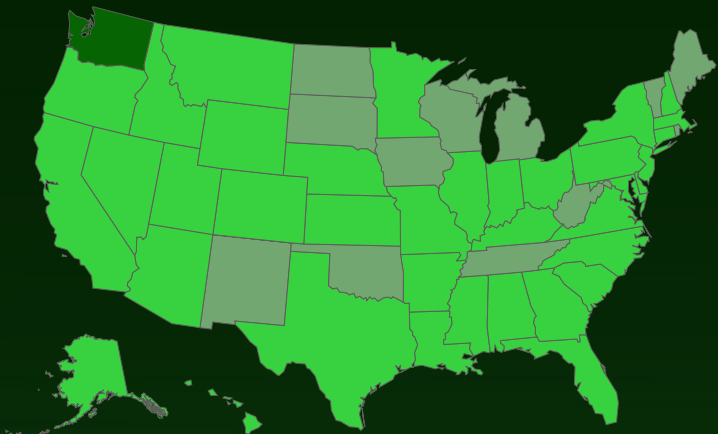
Electric Vehicles Type

All

Total Vehicales by Model Year



Total Vehicles by State



BEV Vehicles

117K

% of Total

78%


PHEV Vehicles

34K

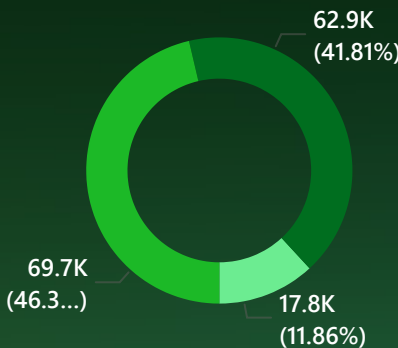
% of Total

22%

Total Vehicales by Make



Total Vehicales by (CAFV) Eligibility



Total Vehicales by Model

MODEL Y	LEAF	MODEL S
29K	13K	8K
MODEL 3	BOLT EV	ID.4
28K	6K	3K
	MODEL X	NIRO
	5K	3K
	VOLT	PACIFICA
	5K	3K