

Cucumber Report

08-Nov-2022, 11:22:01 PM

Start : Nov 08, 11:19:56.775 PM

End : Nov 08, 11:21:59.013 PM

Duration : 2 m 2.238 s

Features

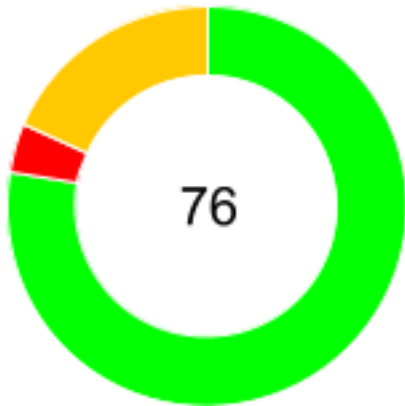
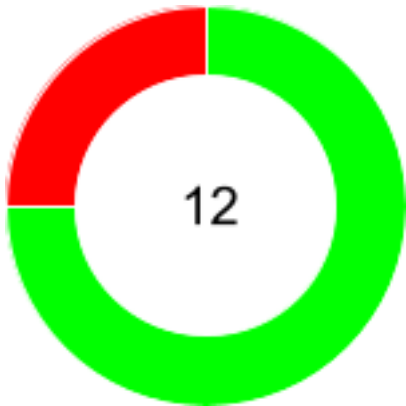
Scenarios

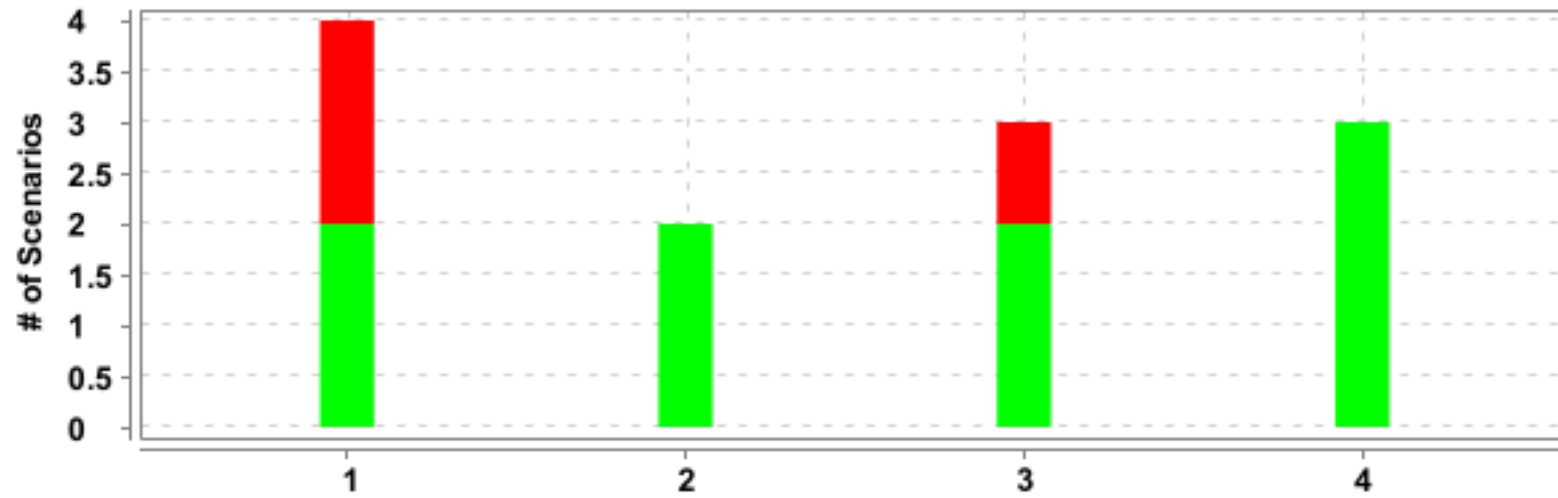
Steps

PASSED - 2
FAILED - 2
SKIPPED - 0

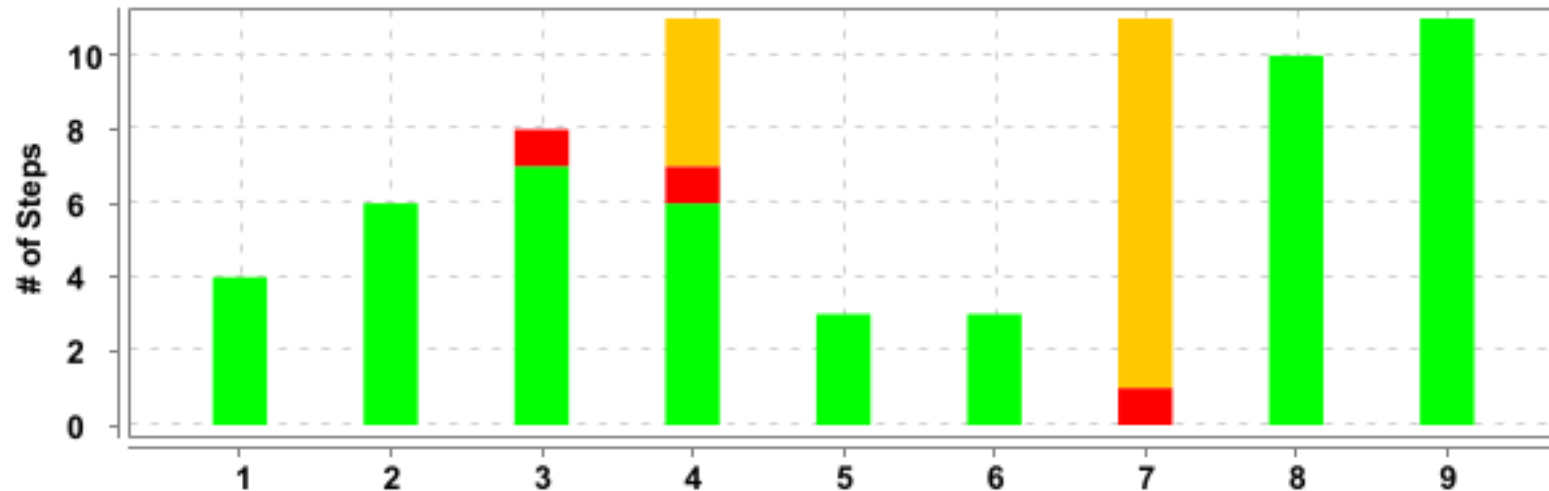
PASSED - 9
FAILED - 3
SKIPPED - 0

PASSED - 59
FAILED - 3
SKIPPED - 14

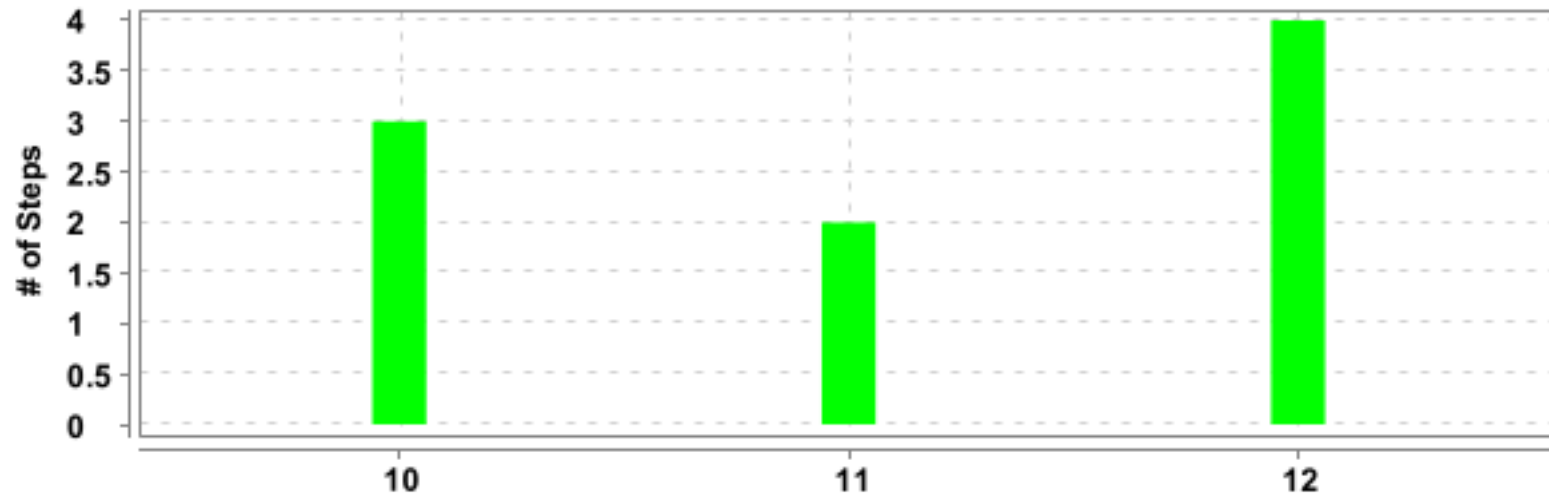




#	Feature Name	T	P	F	S	Duration
1	<u>Appointment feature in RedBeltGyms</u>	4	2	2	0	32.790 s
2	<u>Dashboard feature</u>	2	2	0	0	53.769 s
3	<u>Gym details feature</u>	3	2	1	0	17.774 s
4	<u>Login page feature</u>	3	3	0	0	17.833 s


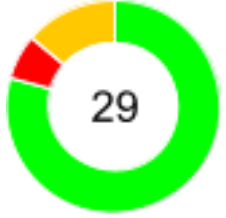


#	Feature Name	Scenario Name	T	P	F	S	Duration
1	<u>Appointment feature in RedBeltGyms</u>	<u>Appointment Page Title</u>	4	4	0	0	13.484 s
2	<u>Appointment feature in RedBeltGyms</u>	<u>Create Appointment</u>	6	6	0	0	6.130 s
3	<u>Appointment feature in RedBeltGyms</u>	<u>View Appointments</u>	8	7	1	0	6.661 s
4	<u>Appointment feature in RedBeltGyms</u>	<u>Create and check Appointments</u>	11	6	1	4	6.319 s
5	<u>Dashboard feature</u>	<u>Dashboard page title</u>	3	3	0	0	16.227 s
6	<u>Dashboard feature</u>	<u>Select previous month for additional revenue</u>	3	3	0	0	37.507 s
7	<u>Gym details feature</u>	<u>As a gym owner he/she should be able to add the gym details for first time</u>	11	0	1	10	3.604 s
8	<u>Gym details feature</u>	<u>Gym profile picture can be added but this not mandatory</u>	10	10	0	0	6.203 s
9	<u>Gym details feature</u>	<u>As a gym owner once the details are added now i should only see the edit button</u>	11	11	0	0	7.917 s

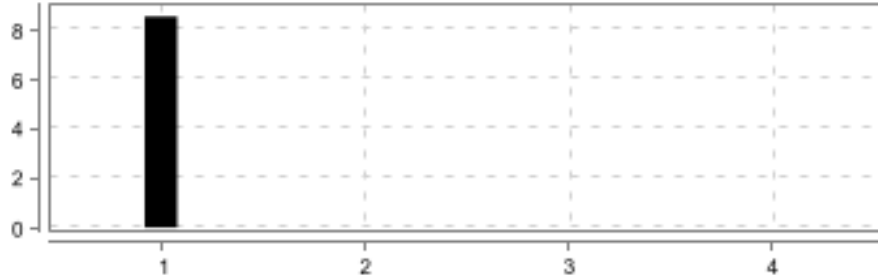



#	Feature Name	Scenario Name	T	P	F	S	Duration
10	Login page feature	Login page title	3	3	0	0	4.242 s
11	Login page feature	Forgot Password link	2	2	0	0	5.852 s
12	Login page feature	Login with correct credentials	4	4	0	0	7.712 s

(F)- Appointment feature in RedBeltGyms

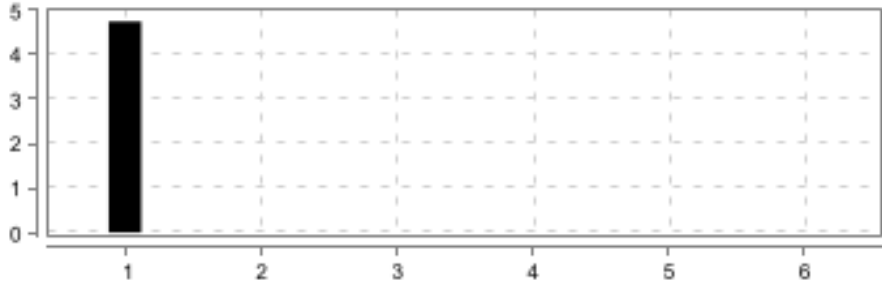

FAILED	DURATION - 32.790 s	Scenarios		Steps	
/ 11:19:56.775 PM // 11:20:29.565 PM /		Total - 4		Total - 29	
		Pass - 2		Pass - 23	
		Fail - 2		Fail - 2	
		Skip - 0		Skip - 4	

(S)- Appointment Page Title

PASSED	DURATION - 13.484 s		Steps	
/ 11:19:56.784 PM // 11:20:10.268 PM /			Total - 4	
Appointment feature in RedBeltGyms			Pass - 4	
			Fail - 0	
			Skip - 0	

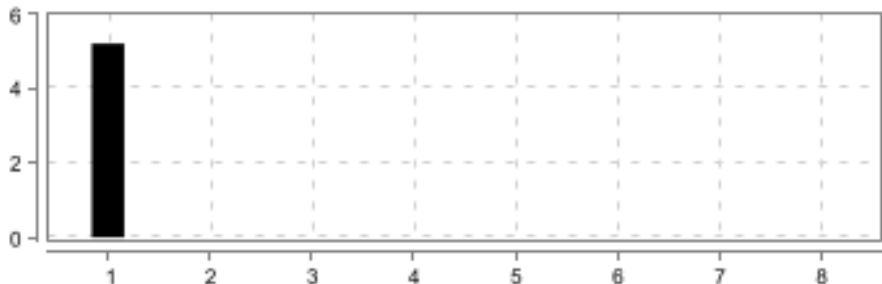

#	Step / Hook Details	Status	Duration	
1	Given - Given user has already logged in to application	PASSED	8.534 s	
	username			password
	test-user26@rbg.in			123456
2	Given - Given user is on dashboard page	PASSED	0.001 s	
3	When - When user clicks on appointment section	PASSED	0.001 s	
4	Then - Then page title should be "Red Belt Gym - Appointment"	PASSED	0.003 s	

(S)- Create Appointment

PASSED	DURATION - 6.130 s		Steps Total - 6 Pass - 6 Fail - 0 Skip - 0	
/ 11:20:10.315 PM // 11:20:16.445 PM /				
Appointment feature in RedBeltGyms				

#	Step / Hook Details		Status	Duration
1	Given - Given user has already logged in to application		PASSED	4.740 s
	username	password		
	test-user26@rbg.in	123456		
2	Given - Given user is on dashboard page		PASSED	0.001 s
3	When - When user clicks on appointment section		PASSED	0.001 s
4	Then - Then user will see appointment screen		PASSED	0.001 s
5	And - And user will click on create appointment		PASSED	0.001 s
6	Then - Then user will enter the appointment details and click on submit		PASSED	0.001 s

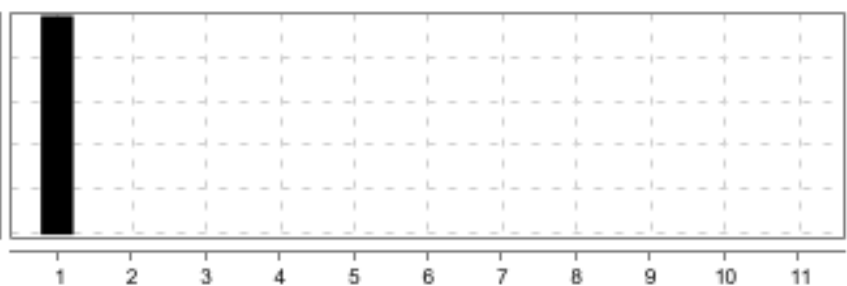

(S)- View Appointments

FAILED	DURATION - 6.661 s		Steps Total - 8 Pass - 7 Fail - 1 Skip - 0	
/ 11:20:16.537 PM // 11:20:23.198 PM /				
Appointment feature in RedBeltGyms				

#	Step / Hook Details	Status	Duration
1	Given - Given user has already logged in to application	PASSED	5.210 s
	usernamepassword		
	test-user26@rbg.in123456		
2	Given - Given user is on dashboard page	PASSED	0.000 s



#	Step / Hook Details	Status	Duration
3	When - When user clicks on appointment section	PASSED	0.001 s
4	Then - Then user will see appointment screen	PASSED	0.000 s
5	And - And click on Month tab	PASSED	0.001 s
6	And - And click on Week tab	PASSED	0.000 s
7	And - And click on Day tab	PASSED	0.002 s
8	And - And finally click on List	FAILED	0.003 s
	Step undefined		

(S)- Create and check Appointments

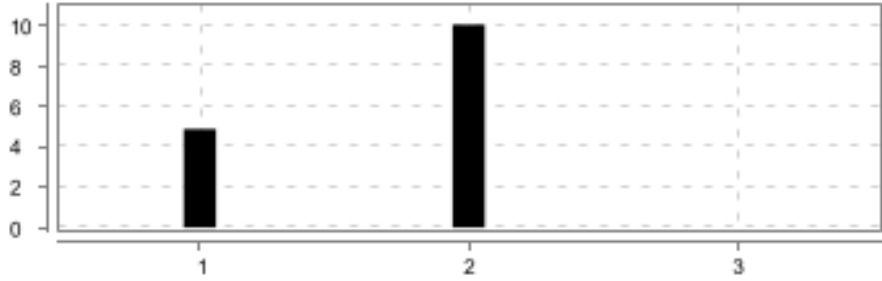

<div>FAILED</div> <div>DURATION - 6.319 s</div>		<div></div>	<div>Steps</div> <div>Total - 11</div> <div>Pass - 6</div> <div>Fail - 1</div> <div>Skip - 4</div>	<div></div>
/ 11:20:23.246 PM // 11:20:29.565 PM /				
Appointment feature in RedBeltGyms				

#	Step / Hook Details	Status	Duration	
1	Given - Given user has already logged in to application	PASSED	4.959 s	
	username			password
	test-user26@rbg.in			123456
2	Given - Given user is on dashboard page	PASSED	0.002 s	
3	When - When user clicks on appointment section	PASSED	0.001 s	
4	Then - Then user will see appointment screen	PASSED	0.001 s	
5	And - And user will click on create appointment	PASSED	0.002 s	
6	Then - Then user will enter the appointment details and click on submit	PASSED	0.001 s	
7	And - And user will go to Contacts section	FAILED	0.001 s	
	Step undefined			
8	And - And search for the contact whose appointment was created	SKIPPED	0.001 s	
9	Then - Then user will click on that contact	SKIPPED	0.001 s	
10	And - And in contact modal user will click on Appointment section	SKIPPED	0.000 s	
11	And - And the appoinments created should show	SKIPPED	0.001 s	

(F)- Dashboard feature

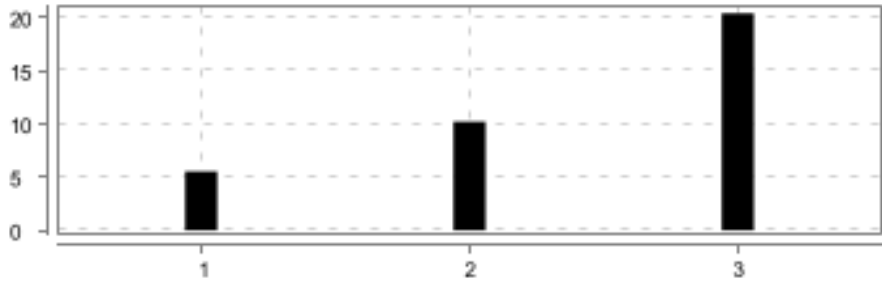

PASSED	DURATION - 53.769 s	Scenarios		Steps	
/ 11:20:29.588 PM // 11:21:23.357 PM /		Total - 2		Total - 6	
		Pass - 2		Pass - 6	
		Fail - 0		Fail - 0	
		Skip - 0		Skip - 0	

(S)- Dashboard page title

PASSED	DURATION - 16.227 s		Steps	
/ 11:20:29.588 PM // 11:20:45.815 PM /			Total - 3	
Dashboard feature			Pass - 3	
			Fail - 0	
			Skip - 0	


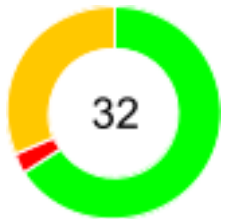
#	Step / Hook Details	Status	Duration	
1	Given - Given user has already logged in to application	PASSED	4.869 s	
	username			password
	test-user26@rbg.in			123456
2	Given - Given user is on Dashboard page	PASSED	10.030 s	
3	Then - Then Dashboard page title should be "Red Belt Gym - Dashboard"	PASSED	0.006 s	

(S)- Select previous month for additional revenue

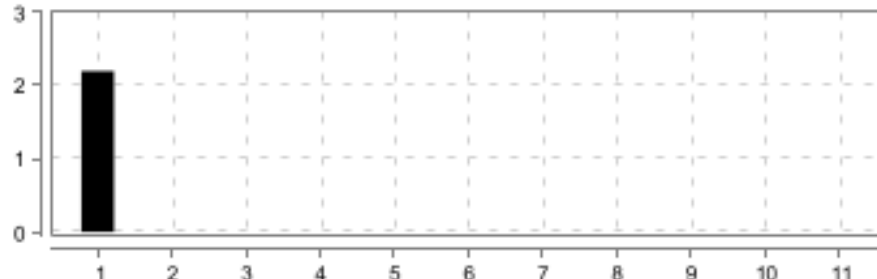
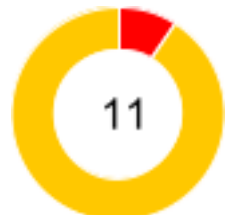
PASSED	DURATION - 37.507 s		Steps	
/ 11:20:45.850 PM // 11:21:23.357 PM /			Total - 3	
Dashboard feature			Pass - 3	
			Fail - 0	
			Skip - 0	

#	Step / Hook Details	Status	Duration	
1	Given - Given user has already logged in to application	PASSED	5.553 s	
	username			password
	test-user26@rbg.in			123456
2	Given - Given user is on Dashboard page	PASSED	10.237 s	
3	Then - Then user selects previous month in additional revenue	PASSED	20.412 s	

(F)- Gym details feature

FAILED	DURATION - 17.774 s	Scenarios		Steps	
/ 11:21:23.386 PM // 11:21:41.160 PM /		Total - 3		Total - 32	
		Pass - 2		Pass - 21	
		Fail - 1		Fail - 1	
		Skip - 0		Skip - 10	

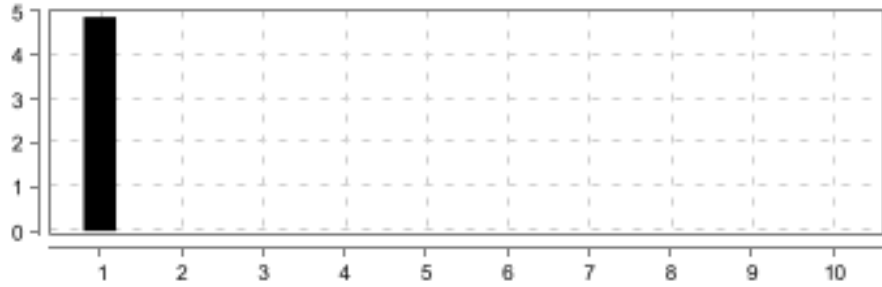
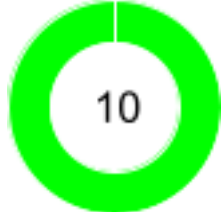
(S)- As a gym owner he/she should be able to add the gym details for first time

<div>FAILED</div> <div>DURATION - 3.604 s</div>		<div></div>	<div>Steps</div> <div>Total - 11</div> <div>Pass - 0</div> <div>Fail - 1</div> <div>Skip - 10</div>	<div></div>
<div>/ 11:21:23.386 PM // 11:21:26.990 PM /</div>				
<div>Gym details feature</div>				

#	Step / Hook Details	Status	Duration				
1	<div>Given - Given user has already logged in to application</div> <table><tr><td>username</td><td>password</td></tr><tr><td>test-user26@rbg.in</td><td>123456</td></tr></table> <div>org.openqa.selenium.NoSuchElementException: no such element: Unable to locate element: {"method":"xpath","selector":"//input[@name='email']"} (Session info: headless chrome=107.0.5304.88) For documentation on this error, please visit: https://www.seleniumhq.org/exceptions/no_such_element.html Build info: version: '3.141.59', revision: 'e82be7d358', time: '2018-11-14T08:17:03' System info: host: 'DESKTOP-C3NVCIR', ip: '192.168.56.1', os.name: 'Windows 10', os.arch: 'amd64', os.version: '10.0', java.version: '11.0.15' Driver info: org.openqa.selenium.chrome.ChromeDriver Capabilities {acceptInsecureCerts: false, browserName: chrome, browserVersion: 107.0.5304.88, chrome: {chromedriverVersion: 107.0.5304.62 (1eec40d3a576..., userDataDir: C:\Users\Pratim\AppData\Loc...}, goog:chromeOptions: {debuggerAddress: localhost:50198}, javascriptEnabled: true, networkConnectionEnabled: false, pageLoadStrategy: normal, platform: WINDOWS, platformName: WINDOWS, proxy: Proxy(), setWindowRect: true, strictFileInteractability: false, timeouts: {implicit:</div>	username	password	test-user26@rbg.in	123456	FAILED	2.196 s
username	password						
test-user26@rbg.in	123456						

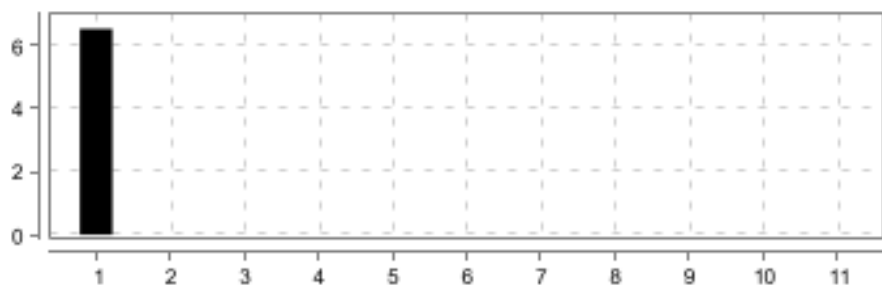

#	Step / Hook Details	Status	Duration
	<p>0, pageLoad: 300000, script: 30000}, unhandledPromptBehavior: dismiss and notify, webauthn:extension:credBlob: true, webauthn:extension:largeBlob: true, webauthn:virtualAuthenticators: true} Session ID: 750fe6a5a4988968690c551650c6a7db *** Element info: {Using=xpath, value=//input[@name='email']}</p> <p>at java.base/jdk.internal.reflect.NativeConstructorAccessorImpl.newInstance0(Native Method) at java.base/jdk.internal.reflect.NativeConstructorAccessorImpl.newInstance(NativeConstructorAccessorImpl.java:62) at java.base/jdk.internal.reflect.DelegatingConstructorAccessorImpl.newInstance(DelegatingConstructorAccessorImpl.java:45) at java.base/java.lang.reflect.Constructor.newInstance(Constructor.java:490) at org.openqa.selenium.remote.http.W3CHttpResponseCodec.createException(W3CHttpResponseCodec.java:187) at org.openqa.selenium.remote.http.W3CHttpResponseCodec.decode(W3CHttpResponseCodec.java:122) at org.openqa.selenium.remote.http.W3CHttpResponseCodec.decode(W3CHttpResponseCodec.java:49) at org.openqa.selenium.remote.HttpCommandExecutor.execute(HttpCommandExecutor.java:158) at org.openqa.selenium.remote.service.DriverCommandExecutor.execute(DriverCommandExecutor.java:83) at org.openqa.selenium.remote.RemoteWebDriver.execute(RemoteWebDriver.java:552) at org.openqa.selenium.remote.RemoteWebDriver.findElement(RemoteWebDriver.java:323) at org.openqa.selenium.remote.RemoteWebDriver.findElementByXPath(RemoteWebDriver.java:428) at org.openqa.selenium.By\$ByXPath.findElement(By.java:353) at org.openqa.selenium.remote.RemoteWebDriver.findElement(RemoteWebDriver.java:315) at com.pages.LoginPage.doLogin(LoginPage.java:48) at parallel.DashboardPageSteps.user_has_already_logged_in_to_application(DashboardPageSteps.java:34) at ?.user has already logged in to application(file:///C:/Users/Pratim/eclipse-workspace/RBG_Hybrid/src/test/resources/parallel/gymdetailspage.feature:4) * Not displayable characters are replaced by '?'. </p>		
2	Given - Given User Launch Chrome browser	SKIPPED	0.001 s
3	When - When User Opens URL "https://www.redbeltgym.com"	SKIPPED	0.001 s
4	Then - Then Page Title should be "Red Belt Gym - Login"	SKIPPED	0.001 s
5	And - And User will Enter Email as "test-user26@rbg.in" and Password as "123456"	SKIPPED	0.001 s
6	And - And User will click on Login button	SKIPPED	0.000 s
7	Then - Then User will click on general settings	SKIPPED	0.000 s
8	And - And User will click on gym details	SKIPPED	0.001 s
9	And - And Accordingly User will click on Edit button	SKIPPED	0.001 s
10	Then - Then User will fill up all fields	SKIPPED	0.001 s
11	And - And Finally click on Save	SKIPPED	0.001 s

(S)- Gym profile picture can be added but this not mandatory

<div>PASSED</div> <div>DURATION - 6.203 s</div>	<div></div>	<div>Steps</div> <div>Total - 10</div> <div>Pass - 10</div> <div>Fail - 0</div> <div>Skip - 0</div>	<div></div>
<div>/ 11:21:27.017 PM // 11:21:33.220 PM /</div>			
<div>Gym details feature</div>			


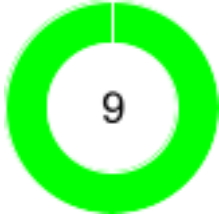
#	Step / Hook Details		Status	Duration
1	Given - Given user has already logged in to application		PASSED	4.863 s
	username	password		
	test-user26@rbg.in	123456		
2	Given - Given User Launch Chrome browser		PASSED	0.000 s
3	When - When User Opens URL "https://www.redbeltgym.com"		PASSED	0.000 s
4	Then - Then Page Title should be "Red Belt Gym - Login"		PASSED	0.000 s
5	And - And User will Enter Email as "test-user26@rbg.in" and Password as "123456"		PASSED	0.001 s
6	And - And User will click on Login button		PASSED	0.001 s
7	Then - Then User will click on general settings		PASSED	0.000 s
8	And - And User will click on gym details		PASSED	0.000 s
9	And - And Accordingly User will click on Edit button		PASSED	0.001 s
10	Then - Then User will click on upload and select any png or jpg file		PASSED	0.001 s

(S)- As a gym owner once the details are added now i should only see the edit button

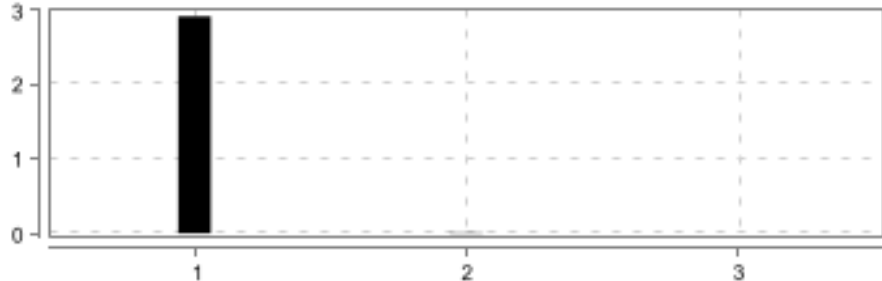

<div>PASSED</div> <div>DURATION - 7.917 s</div>		<div></div>	<div>Steps</div> <div>Total - 11</div> <div>Pass - 11</div> <div>Fail - 0</div> <div>Skip - 0</div>	<div></div>
/ 11:21:33.243 PM // 11:21:41.160 PM /				
Gym details feature				

#	Step / Hook Details	Status	Duration
1	Given - Given user has already logged in to application <div> <div>username</div> <div>password</div> <div>test-user26@rbg.in</div> <div>123456</div> </div>	PASSED	6.528 s
2	Given - Given User Launch Chrome browser	PASSED	0.001 s
3	When - When User Opens URL "https://www.redbeltgym.com"	PASSED	0.001 s
4	Then - Then Page Title should be "Red Belt Gym - Login"	PASSED	0.003 s
5	And - And User will Enter Email as "test-user26@rbg.in" and Password as "123456"	PASSED	0.001 s
6	And - And User will click on Login button	PASSED	0.001 s
7	Then - Then User will click on general settings	PASSED	0.002 s
8	And - And User will click on gym details	PASSED	0.000 s
9	Then - Then User must see the edit button beside the name of the gym	PASSED	0.001 s
10	And - And Accordingly User will click on Edit button	PASSED	0.001 s
11	And - And Update the details	PASSED	0.002 s

(F)- Login page feature

PASSED	DURATION - 17.833 s	Scenarios		Steps	
/ 11:21:41.180 PM // 11:21:59.013 PM /		Total - 3		Total - 9	
		Pass - 3		Pass - 9	
		Fail - 0		Fail - 0	
		Skip - 0		Skip - 0	



(S)- Login page title

PASSED		DURATION - 4.242 s			Steps	
/ 11:21:41.180 PM // 11:21:45.422 PM /					Total - 3	
Login page feature					Pass - 3	
					Fail - 0	
					Skip - 0	

#	Step / Hook Details	Status	Duration
1	Given - Given user is on login page	PASSED	2.917 s

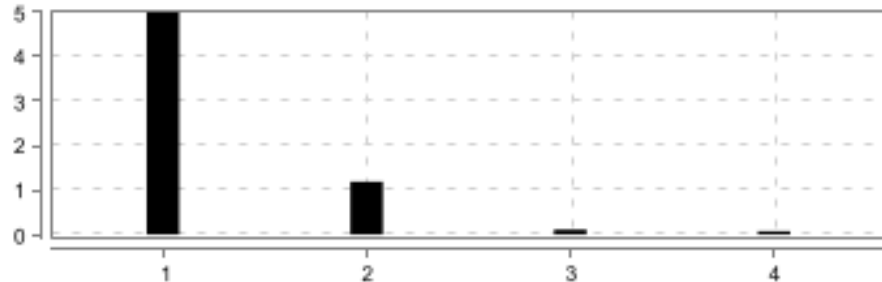

#	Step / Hook Details	Status	Duration
2	When - When user gets the title of the page	PASSED	0.010 s
3	Then - Then login page title should be "Red Belt Gym - Login"	PASSED	0.000 s

(S)- Forgot Password link

PASSED		DURATION - 5.852 s			Steps Total - 2 Pass - 2 Fail - 0 Skip - 0			
/ 11:21:45.435 PM // 11:21:51.287 PM /								
Login page feature								

#	Step / Hook Details	Status	Duration
1	Given - Given user is on login page	PASSED	3.217 s
2	Then - Then forgot your password link should be displayed	PASSED	1.087 s

(S)- Login with correct credentials

PASSED		DURATION - 7.712 s			Steps Total - 4 Pass - 4 Fail - 0 Skip - 0			
/ 11:21:51.301 PM // 11:21:59.013 PM /								
Login page feature								

#	Step / Hook Details	Status	Duration
1	Given - Given user is on login page	PASSED	4.995 s
2	When - When user enters username "test-user26@rbg.in"	PASSED	1.189 s
3	And - And user enters password "123456"	PASSED	0.107 s
4	And - And user clicks on Login button	PASSED	0.076 s