



286.40K

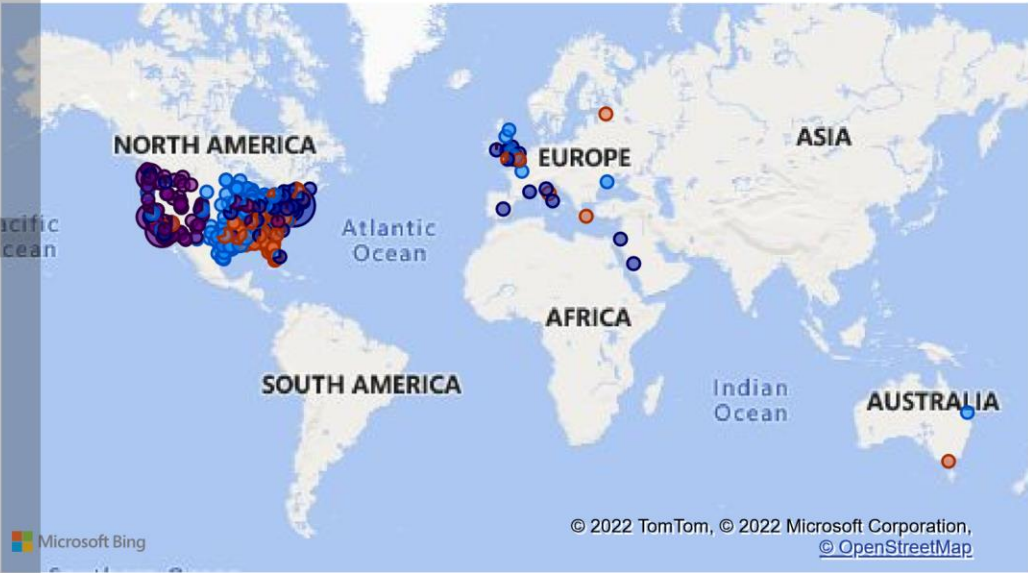
Profit

2.30M

Sales

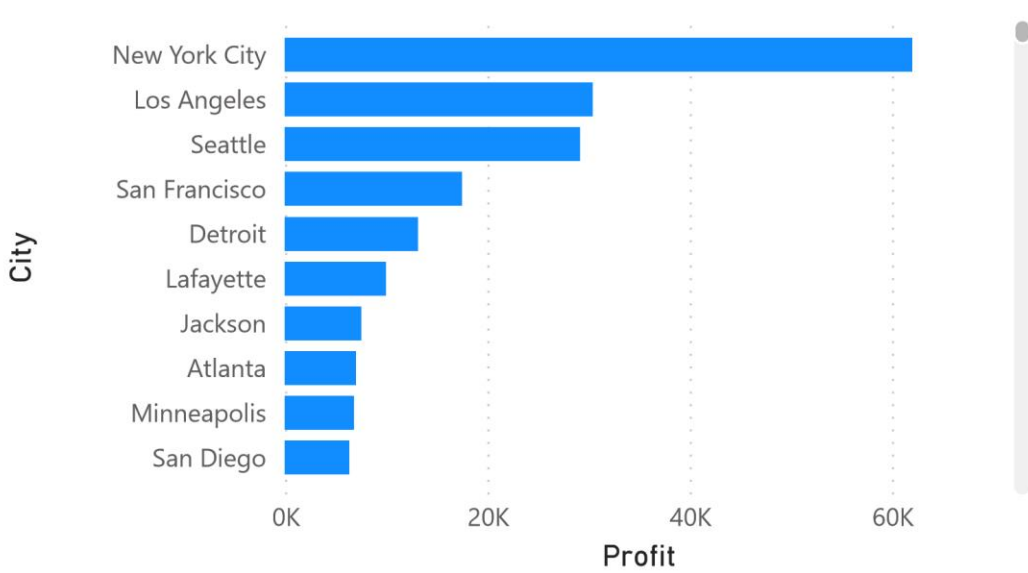
Sales by City and Region

Region ● Central ● East ● South ● West



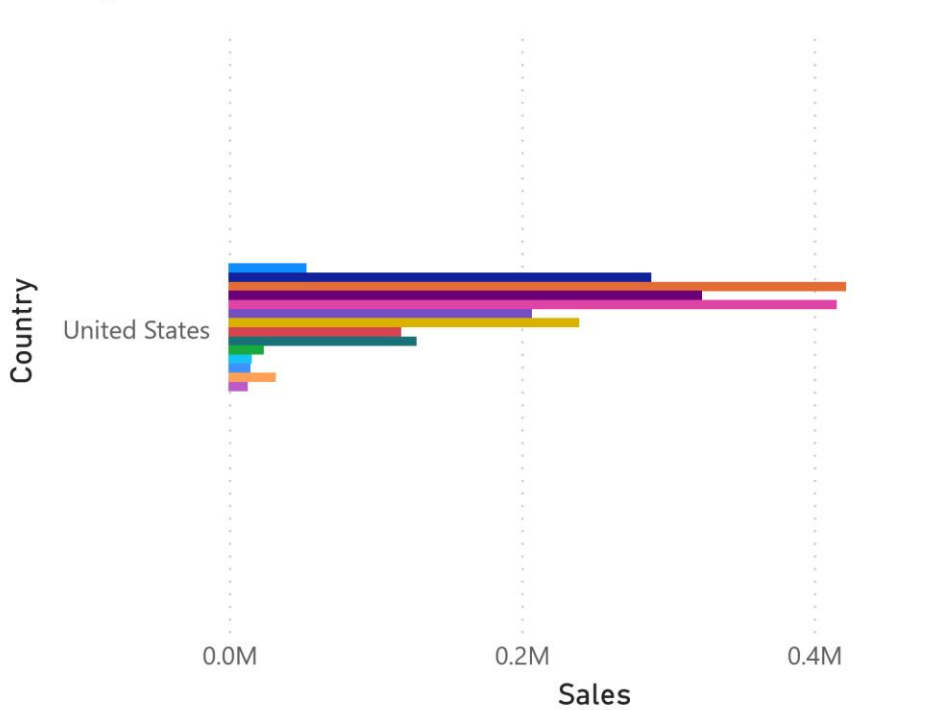
Profit by City and Country

Country ● United States



Sales by Country and Quantity

Quantity ● 1 ● 2 ● 3 ● 4 ● 5 ● 6 ● 7 ● 8 ● 9 ● 10 ● 11 ● 12 ● 13 ● 14



Sales Count of Equipment Quantity

Sales	Count of Equipment	Quantity
12.96	56	120
15.55	39	117
19.44	39	117
10.37	36	72
25.92	36	162
32.40	28	140
6.48	21	24
17.94	21	63
20.74	19	76
14.94	17	51
11.52	14	61
10.27	13	39
45.36	13	87
5.76	12	24
8.64	12	35
14.62	12	24
31.10	12	72
20.06	12	30
Total	9994	37873

Profit by Category and Equipment

Equipment ● Accessor... ● Applian... ● Art ● Binders ● Bookcases ● Chairs

