

# Cucumber Report

Jul 31, 2022, 10:00:15 PM

Start : Jul 31, 9:59:48.564 PM

End : Jul 31, 10:00:14.025 PM

Duration : 25.461 s

Features

Scenarios

Steps

PASSED - 1  
FAILED - 0  
SKIPPED - 0

PASSED - 1  
FAILED - 0  
SKIPPED - 0

PASSED - 3  
FAILED - 0  
SKIPPED - 0



Feature		Scenario				Step			
Name	Duration	T	P	F	S	T	P	F	S
<u>New Launches</u>	25.461 s	1	1	0	0	3	3	0	0

<b>Tag</b>	<b>Scenario</b>				<b>Feature</b>			
<b>Name</b>	<b><i>T</i></b>	<b><i>P</i></b>	<b><i>F</i></b>	<b><i>S</i></b>	<b><i>T</i></b>	<b><i>P</i></b>	<b><i>F</i></b>	<b><i>S</i></b>
@Regression	1	1	0	0	1	1	0	0
@sanity	1	1	0	0	1	1	0	0





#	Feature Name	T	P	F	S	Duration
1	<u>New Launches</u>	1	1	0	0	25.461 s

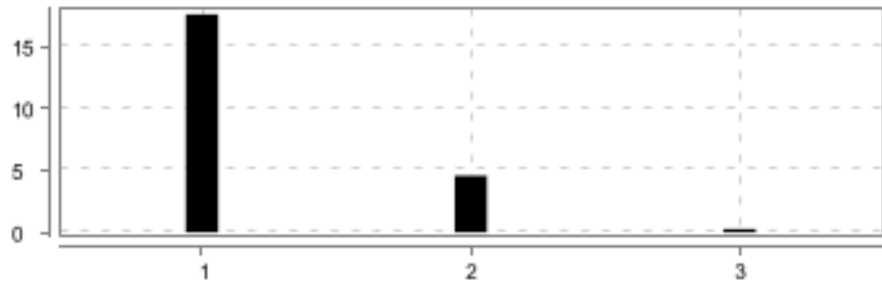



#	Feature Name	Scenario Name	T	P	F	S	Duration
1	<u>New Launches</u>	<u>Whats new</u>	3	3	0	0	25.454 s

## New Launches

<b>PASSED</b>	DURATION - 25.461 s	Scenarios		Steps	
/ 9:59:48.564 PM // 10:00:14.025 PM /		Total - 1 Pass - 1 Fail - 0 Skip - 0		Total - 3 Pass - 3 Fail - 0 Skip - 0	

## Whats new

<div>PASSED</div> <div>DURATION - 25.454 s</div>		<div>Steps</div> <div>Total - 3</div> <div>Pass - 3</div> <div>Fail - 0</div> <div>Skip - 0</div>	
<div>/ 9:59:48.571 PM // 10:00:14.025 PM /</div>			
<div>New Launches</div>			
<div>@Regression @sanity</div>			

#	Step / Hook Details	Status	Duration
1	Given i am on tide homePage	PASSED	17.588 s
2	When i click on whats new	PASSED	4.565 s
3	Then it should display new Launches	PASSED	0.259 s