



Credit Card Transaction Report

Week_Start_Date

All

Q4

Q3

Q2

Q1

Transaction Count

656K

Transaction Amount

8M

Total Interest

45M

Revenue

55M

F

M

Med

High

Low

Silver

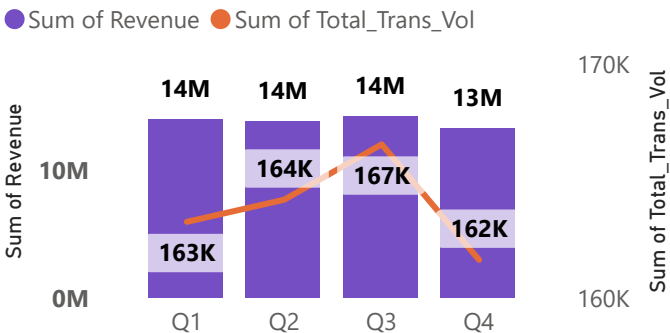
Blue

Gold

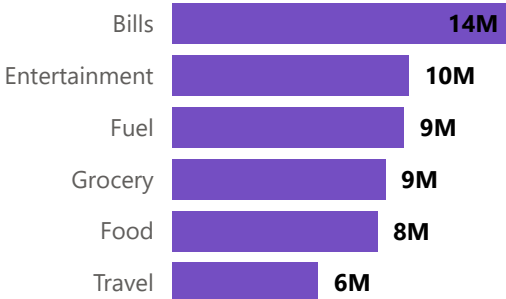
Platinum

Card_Category	Sum of Revenue	Sum of Total_Trans_Amt	Sum of Interest_Earned
Platinum	1135608	953314	161629
Gold	2454073	2024078	373785
Silver	5586334	4586746	812083
Blue	46139418	36957875	6495908
Total	55315433	44522013	7843405

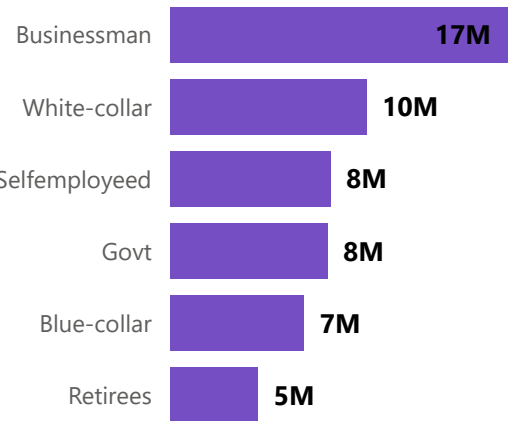
Qtr Revenue and Total Transaction Count



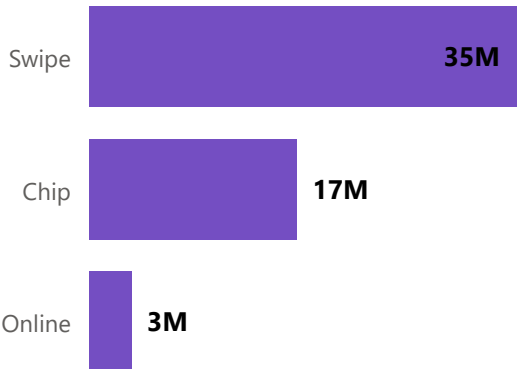
Revenue by Expenditure Type



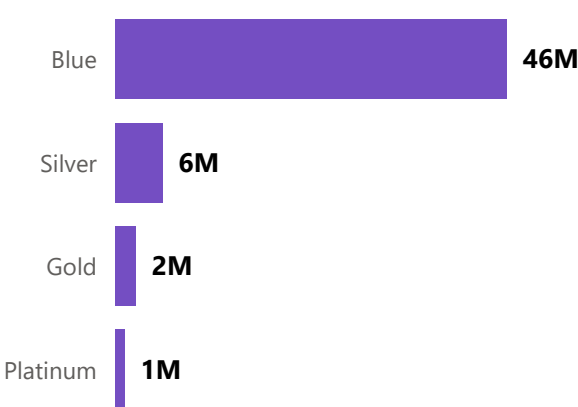
Revenue by Job Type



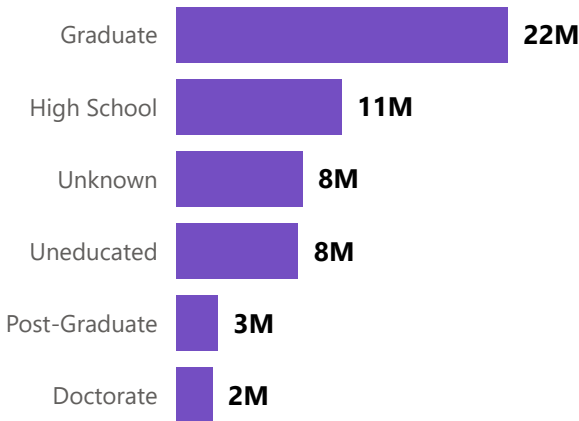
Revenue by Card Use Chip



Revenue by Card Type



Revenue by Education





Credit Card Customer Report

Income

576M

CSS

3.19

Total Interest

45M

Revenue

55M

Week_Start_Date

All

Q4

Q3

Q2

Q1

M

30M

F

25M

Med

High

Low

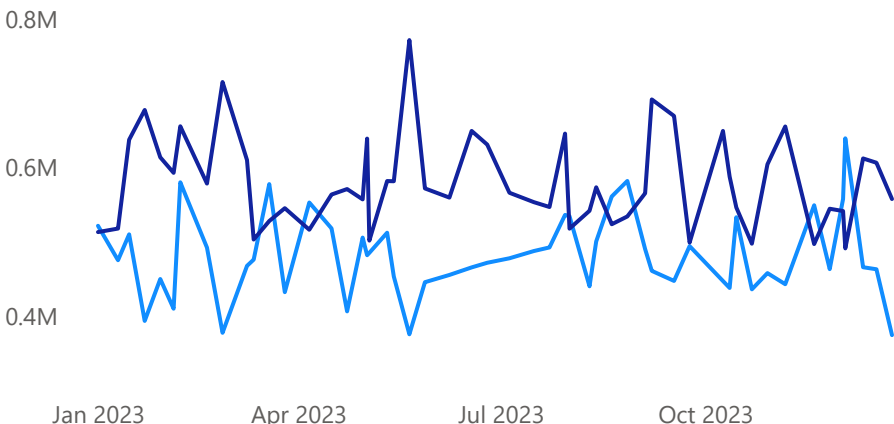
Silver

Blue

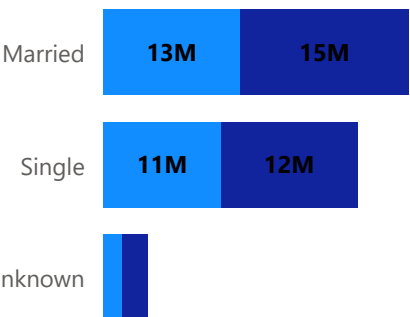
Gold

Platinum

Revenue by Week



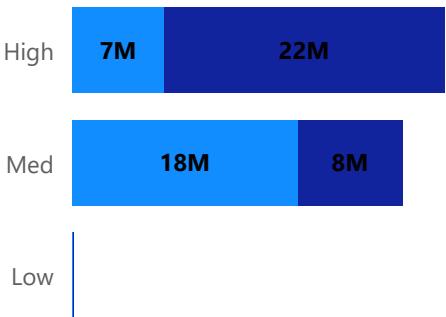
Revenue by Marital Status



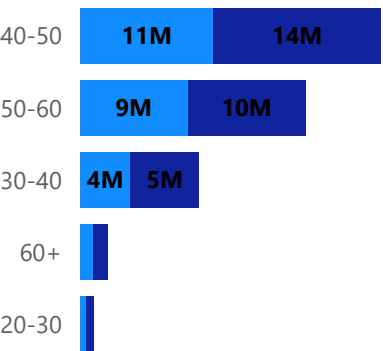
Customer_Job Sum of Revenue Sum of Interest_Earned Sum of Income

White-collar	10114670	1441088	103930055
Selfemployeed	8261747	1119731	75313288
Retirees	4535185	630360	48675030
Govt	8111713	1160028	88773989
Businessman	17387832	2539390	186959919
Blue-collar	6904286	952808	72262158
Total	55315433	7843405	575914439

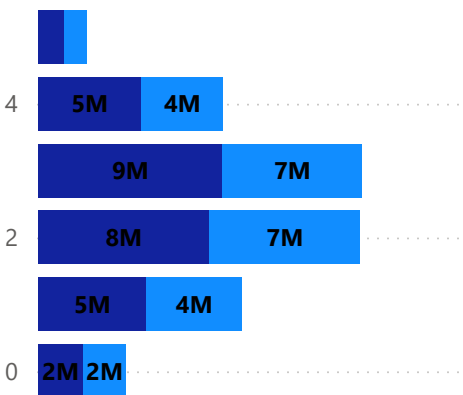
Revenue by Income Group



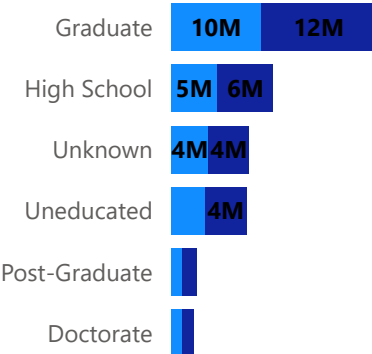
Revenue by Age Group



Revenue by Dependent Count



Revenue by Education level



Revenue by State Code

