

CAR SALES DASHBOARD | OVERVIEW

Total YTD Sales

\$70.84M

23.6%

\$371.2M

MTD Total Sales : \$54.28M

YT AVG PRICE

(\$0.22K)

-0.79%

\$28.0K

MTD AVG Price : \$28.26K

YTD Car Sold

2.62K

19.73%

13.3K

MTD Cars Sold : 1.92K

Menu

Car Sales Dasboard

Details Dashboard

Filters

Body Style

All

Dealer_Name

All

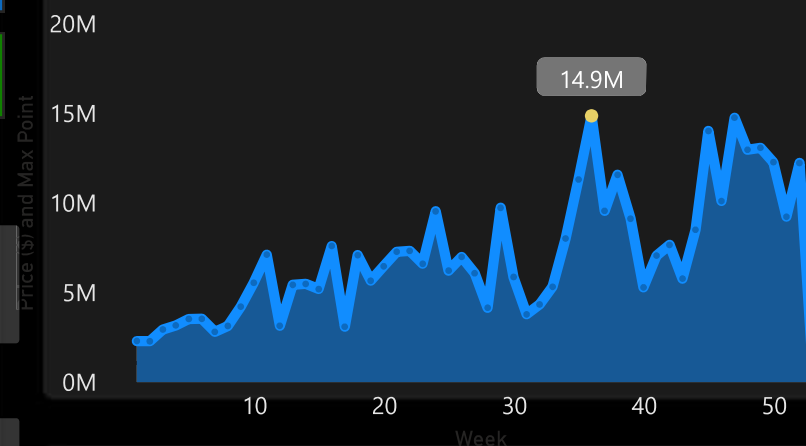
Transmission

All

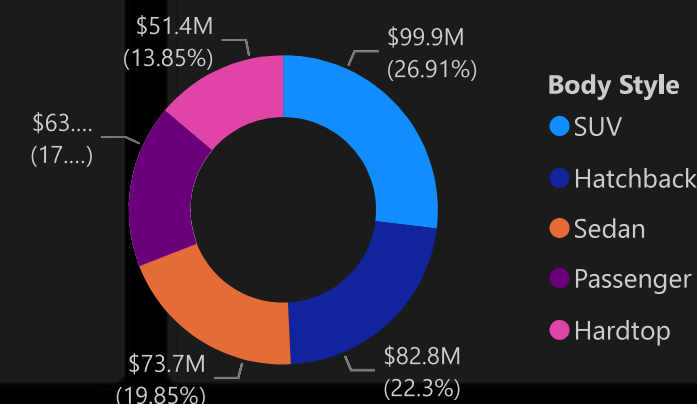
Engine

All

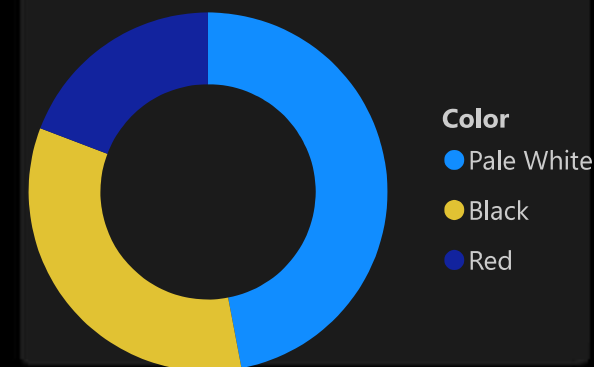
YTD Sales Weekly Trend



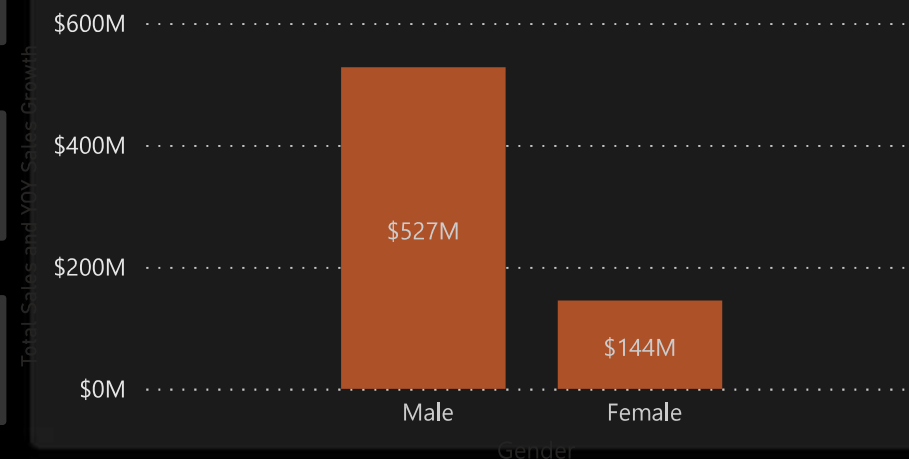
YTD Total Sales by Body Style



YTD Total Sales by Color



Total Sales By Gender



Company Wise Sales Details

| Company | YTD AVG Price | YTD Cars Sold | YTD Total Sales | %GT YTD Total Sales |
|-----------|---------------|---------------|-----------------|---------------------|
| Acura | \$24.9K | 376.0 | \$9.3M | 2.52% |
| Audi | \$22.2K | 259.0 | \$5.8M | 1.55% |
| BMW | \$25.7K | 445.0 | \$11.4M | 3.08% |
| Buick | \$32.2K | 243.0 | \$7.8M | 2.11% |
| Cadillac | \$42.2K | 363.0 | \$15.3M | 4.13% |
| Chevrolet | \$26.0K | 1043.0 | \$27.1M | 7.30% |
| Chrysler | \$25.9K | 618.0 | \$16.0M | 4.31% |
| Dodge | \$26.4K | 949.0 | \$25.0M | 6.74% |