

Patient: **MR.RUTURAJ MISAL**

Age : 22 YEARS

Sex: MALE

Lab No. 191049

Ref. by: DR.VIDYADHAR WADKE

Reg. Date 4 Oct 2025 5:50 PM

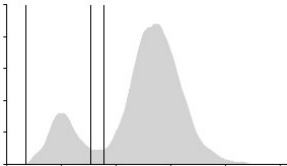
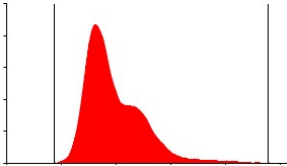
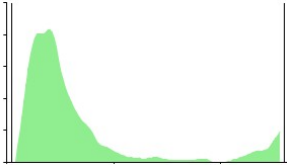
Report Date 4 Oct 2025 6:42 PM

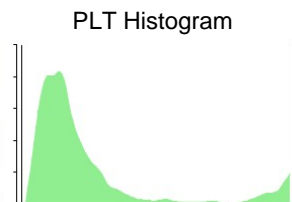
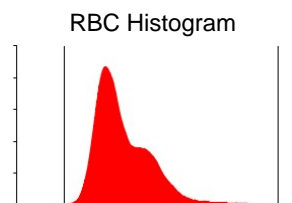
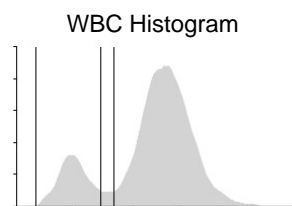
035451



191049

HAEMOGRAM ON CELL COUNTER

TEST	RESULT	UNIT	REFERENCE RANGE	
Haemoglobin	15.3	gm/dl	13.0 to 18.0	
Total WBC Count	3700	/cmm	4500 to 10500	
R.B.C. Count	5.30	mill/cmm	4.70 to 6.00	
PCV	46.90	%	40.00 to 56.00	
MCV	88.50	fL	76.00 to 96.00	
MCH	28.80	pgms	27.00 to 32.00	
MCHC	32.60	%	31.50 to 36.00	
RDW-CV	15.20	%	11.50 to 14.50	
RDW- SD	44.20	fL	36.00 to 56.00	
Differential Count				
Neutrophils %	80.0	%	40.0 to 70.0	
Lymphocytes %	17.0	%	20.0 to 45.0	
Eosinophils %	2.0	%	0.0 to 6.0	
Monocytes %	1.0	%	0.0 to 8.0	
Basophils %	0.0	%	0.0 to 1.0	
Platelet Parameters				
Platelet Count	155000	/cmm	150000 to 450000	
MPV (Mean Platelet Volume)	6.70	fL	7.40 to 10.40	
PDW-SD	14.40	fL		
PDW-CV	16.60	%		
PCT	0.10	%	0.10 to 0.28	
Plt large cell count	26.00	*10^9/L		
Plt. large cell Ratio	17.40	%	15.00 to 35.00	
Peripheral Smear Examination				
RBC Morphology	Normocytic Normochromic			
WBC Morphology	Neutrophilia			
Platelets on smear	Adequate			
Malarial Parasites	Smear Negative for Malarial Parasite			
Instrument Used	PERFEXN PX 3000 T			
Note: Kindly Co-relate Clinically				



End of Report

Hitesh C. Shah
MLT, DMLT

Vikas Bhuskute
MLT, DMLT



Fully Automatic

► Bio Chemistry Analyzer ► Cell Counter
► Dry Chemistry Analyzer ► Electrolyte Analyzer



Goregaon : 428 /1,Bazar Peth, Goregaon, Ph.: 250830
Lonere : Near Vinod Medical, Lonere-Raigad, Ph.: 9370890646



vikaspathlab1@gmail.com

MPMC Reg.No: MCVC/MLT/0002/2021

Patient: **MR.RUTURAJ MISAL**

Age : 22 YEARS

Sex: MALE

Lab No. 191049

Ref. by: DR.VIDYADHAR WADKE

Reg. Date 4 Oct 2025 5:50 PM

Report Date 4 Oct 2025 6:42 PM

035451



191049

WIDAL SLIDE TEST

TEST	RESULT	UNIT	REFERENCE RANGE
Method	Widal - Slide		
Salmonella Typhi 'O'	1: 80		
Salmonella Typhi 'H'	1: 80		
Salmonella Typhi 'AH'	No Agglutination		
Salmonella Typhi 'BH'	No Agglutination		
Note	Titres above 1:80 suggest positive reaction		
Note	All positive serology tests for antibody detection should be repeated after 2 weeks to demonstrate rise or fall in titres.		

Note: Kindly Co-relate Clinically

End of Report

Hitesh C. Shah
MLT, DMLT

Vikas Bhuskute
MLT, DMLT



Fully Automatic

- ▶ Bio Chemistry Analyzer
- ▶ Cell Counter
- ▶ Dry Chemistry Analyzer
- ▶ Electrolyte Analyzer



Goregaon : 428 /1,Bazar Peth, Goregaon, Ph.: 250830
Lonere : Near Vinod Medical, Lonere-Raigad, Ph.: 9370890646



vikaspathlab1@gmail.com

MPMC Reg.No: MCVC/MLT/0002/2021

Patient: **MR.RUTURAJ MISAL**

Age : 22 YEARS

Sex: MALE

Lab No. 191049

Ref. by: DR.VIDYADHAR WADKE

Reg. Date 4 Oct 2025 5:50 PM

Report Date 4 Oct 2025 6:42 PM

035451



191049

Biochemistry

TEST	RESULT	UNIT	REFERENCE RANGE
Bilirubin - Total Method: Tab	0.74	mg/dl	0.10 to 1.20
Bilirubin - Direct Method: Daizo	0.35	mg/dl	0.00 to 0.40
Bilirubin - Indirect Method: Calculated	0.39	mg/dl	0.10 to 1.00

Instrument used

Fully Automated Random Access Biochemistry Analyzer

Note: Kindly Co-relate Clinically

End of Report

Hitesh C. Shah
MLT, DMLT

Vikas Bhuskute
MLT, DMLT



Fully Automatic

- ▶ Bio Chemistry Analyzer
- ▶ Cell Counter
- ▶ Dry Chemistry Analyzer
- ▶ Electrolyte Analyzer