

HR ANALYTICS DASHBOARD

Human Resources

Research &
Development

Sales

Count of Employee

1470

Attrition

237

Attrition Rate

16.1%

Avg. Age

37

Avg. Sal

6.5K

Avg. Years

7.0

Attrition By
Gender

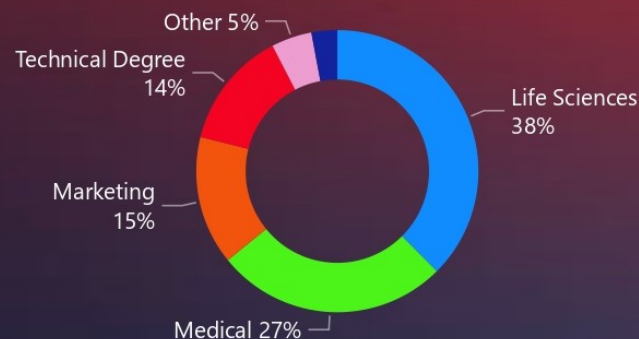
Male

143

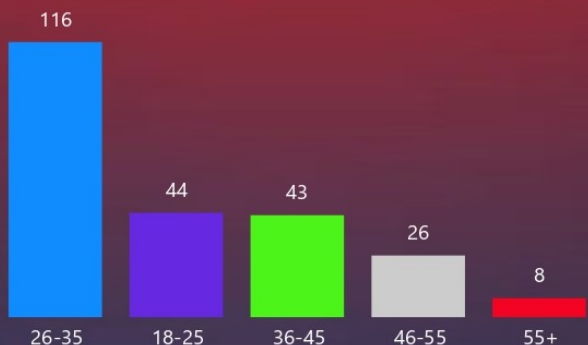
Female

80

Attrition By Education



Attrition By Age Group



JobRole

	1	2	3	4	Total
Healthcare Representative	2	2	1	4	9
Human Resources	5	2	3	2	12
Laboratory Technician	20	8	21	13	62
Manager	1	2	1	1	5
Manufacturing Director	2	2	4	2	10
Research Director	0	1	1	0	2
Research Scientist	13	10	15	9	47
Sales Executive	16	9	18	14	57
Sales Representative	7	10	9	7	33
Total	66	46	73	52	237

Attrition By Salary Slab



Attrition By Years At Company



Attrition By Job Role



HR ANALYTICS DASHBOARD

Human Resources

Research &
Development

Sales

Count of Employee

796

Attrition

143

Attrition Rate

18.0%

Avg. Age

36

Avg. Sal

5.6K

Avg. Years

5.2

Attrition By
Gender

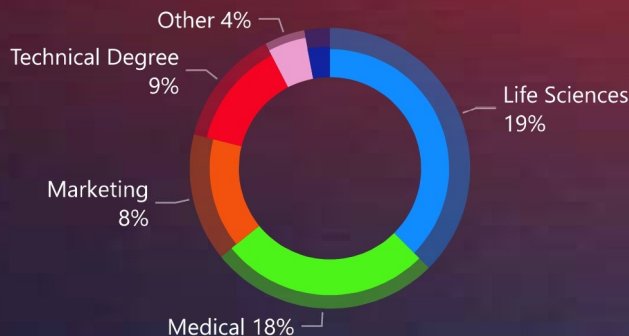
Male

143

Female

80

Attrition By Education



Attrition By Age Group



JobRole	1	2	3	4	Total
Healthcare Representative	2	0	1	0	3
Human Resources	3	0	1	1	5
Laboratory Technician	12	6	18	10	46
Manager	1	1	1	0	3
Manufacturing Director	1	1	3	1	6
Research Director	0	0	0	0	0
Research Scientist	9	4	9	8	30
Sales Executive	9	5	9	10	33
Sales Representative	6	4	3	4	17
Total	43	21	45	34	143

Attrition By Salary Slab



Attrition By Years At Company



Attrition By Job Role



HR ANALYTICS DASHBOARD

Human Resources

Research &
Development

Sales

Count of Employee

63

Attrition

12

Attrition Rate

19.0%

Avg. Age

38

Avg. Sal

6.7K

Avg. Years

7.2

Attrition By
Gender

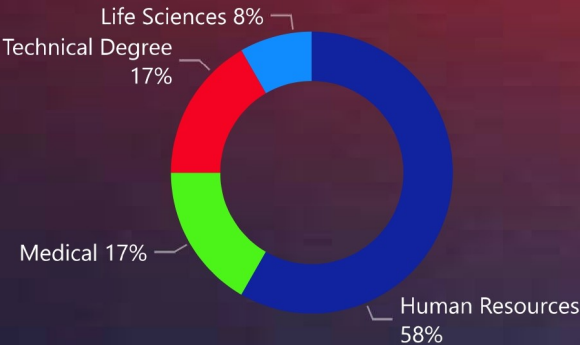
Female

6

Male

5

Attrition By Education

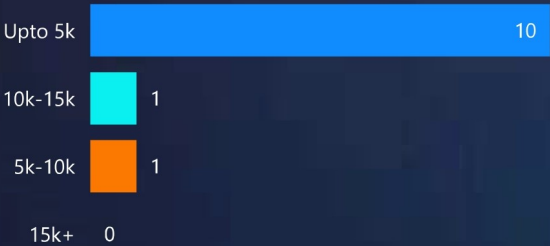


Attrition By Age Group



JobRole	1	2	3	4	Total
Human Resources	5	2	3	2	12
Manager	0	0	0	0	0
Total	5	2	3	2	12

Attrition By Salary Slab



Attrition By Years At Company



Attrition By Job Role



HR ANALYTICS DASHBOARD

Human Resources

Research &
Development

Sales

Count of Employee

606

Attrition

116

Attrition Rate

19.1%

Avg. Age

31

Avg. Sal

4.9K

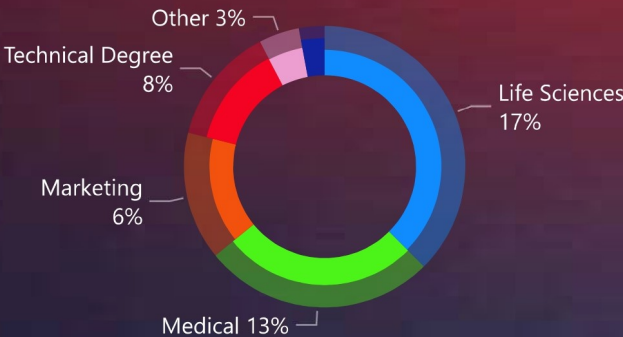
Avg. Years

6.0

Attrition By Gender

Male	Female
70	45

Attrition By Education



Attrition By Age Group



JobRole	1	2	3	4	Total
Healthcare Representative	1	0	1	1	3
Human Resources	3	2	2	1	8
Laboratory Technician	7	7	10	7	31
Manager	0	0	1	0	1
Manufacturing Director	0	1	2	0	3
Research Director	0	0	0	0	0
Research Scientist	10	5	8	6	29
Sales Executive	11	4	6	8	29
Sales Representative	3	2	5	2	12
Total	35	21	35	25	116

Attrition By Salary Slab



Attrition By Years At Company



Attrition By Job Role



HR ANALYTICS DASHBOARD

Human Resources

Research &
Development

Sales

Count of Employee

606

Attrition

89

Attrition Rate

14.7%

Avg. Age

37

Avg. Sal

6.5K

Avg. Years

7.0

Attrition By Gender

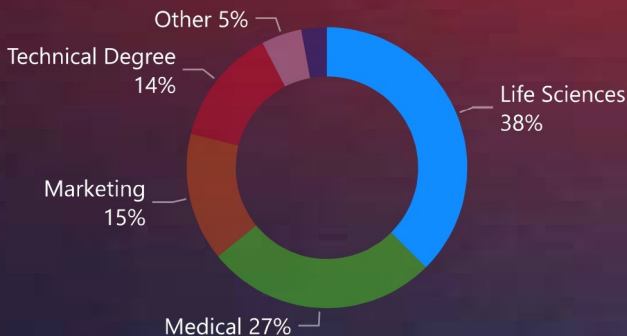
Male

46

Female

37

Attrition By Education



Attrition By Age Group



JobRole

	1	2	3	4	Total
Healthcare Representative	0	0	1	1	2
Human Resources	0	0	1	0	1
Laboratory Technician	12	2	11	8	33
Manager	0	1	0	0	1
Manufacturing Director	0	1	2	1	4
Research Director	0	1	0	0	1
Research Scientist	5	5	6	2	18
Sales Executive	6	4	7	3	20
Sales Representative	3	2	1	3	9
Total	26	16	29	18	89

Attrition By Salary Slab



Attrition By Years At Company



Attrition By Job Role

