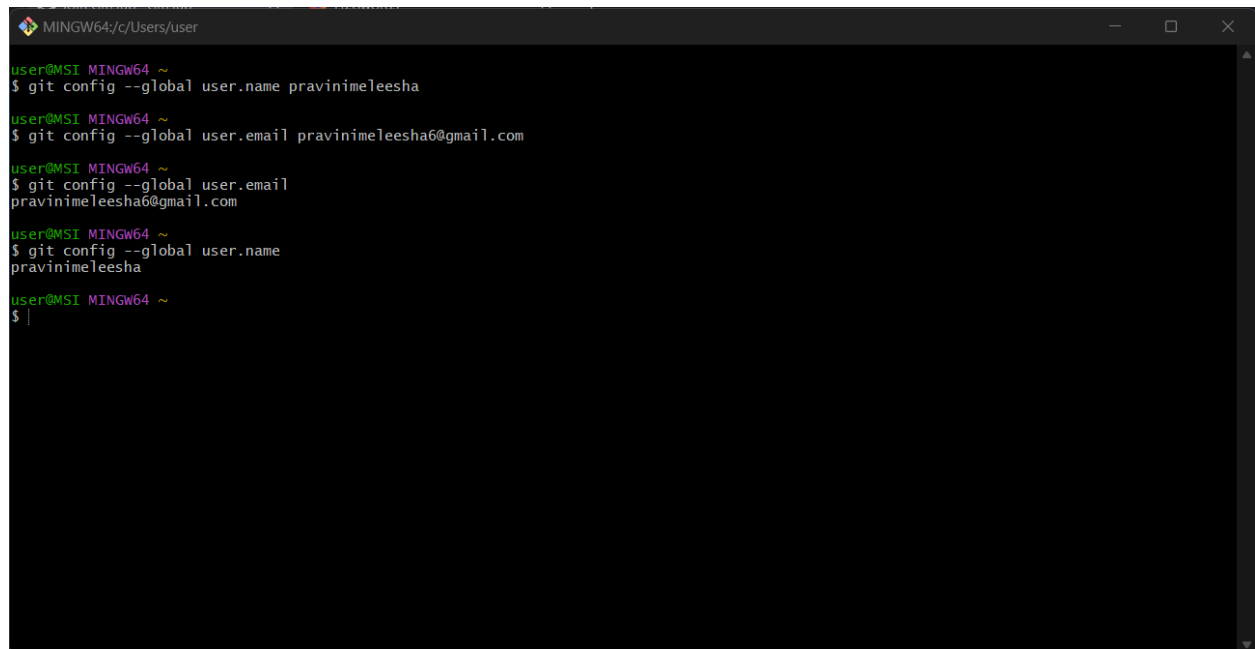


A screenshot of a Windows Command Prompt window. The title bar shows 'Git - Downloads' and 'Command Prompt'. The window content displays the following text:

```
Microsoft Windows [Version 10.0.22631.3880]
(c) Microsoft Corporation. All rights reserved.

C:\Users\user> git --version
git version 2.46.0.windows.1

C:\Users\user>
```



A screenshot of a MINGW64 terminal window. The title bar shows 'MINGW64/c/Users/user'. The window content displays the following text:

```
user@MSI MINGW64 ~
$ git config --global user.name pravinimelesha

user@MSI MINGW64 ~
$ git config --global user.email pravinimelesha@gmail.com

user@MSI MINGW64 ~
$ git config --global user.email
pravinimelesha@gmail.com

user@MSI MINGW64 ~
$ git config --global user.name
pravinimelesha

user@MSI MINGW64 ~
$
```

Already have a

Welcome to GitHub!
Let's begin the adventure

Verify your account

Protecting your account

Please solve this puzzle so we know you are a real person

Verify



Audio

Course: SCS1303 Introduction | Pravinimeleesha | <https://github.com/Pravinimeleesha>

Pravinimeleesha

Overview Repositories Projects Packages Stars

Popular repositories

You don't have any public repositories yet.

1 contribution in the last year

Contribution settings 2024

Aug Sep Oct Nov Dec Jan Feb Mar Apr May Jun Jul

Mon

Wed

Fri

Learn how we count contributions

Less More

This is your **contribution graph**. Your first square is for joining GitHub and you'll earn more as you make [additional contributions](#). More contributions means a higher contrast square color for that day. Over time, your chart might start looking [something like this](#).

We have a quick guide that will show you how to create your first repository and earn more green squares!

[Read the Hello World guide](#)

Contribution activity

2:22 PM

Course: SCS1303 Introduction | New repository | <https://github.com/new>

New repository

Create a new repository

A repository contains all project files, including the revision history. Already have a project repository elsewhere? [Import a repository](#).

Required fields are marked with an asterisk (*).

Owner * Repository name *

Pravinimeleesha / SCS1303

SCS1303 is available.

Great repository names are short and memorable. Need inspiration? How about [urban-waddle](#) ?

Description (optional)

This is a course introduction

Public
Anyone on the internet can see this repository. You choose who can commit.

Private
You choose who can see and commit to this repository.

Initialize this repository with:

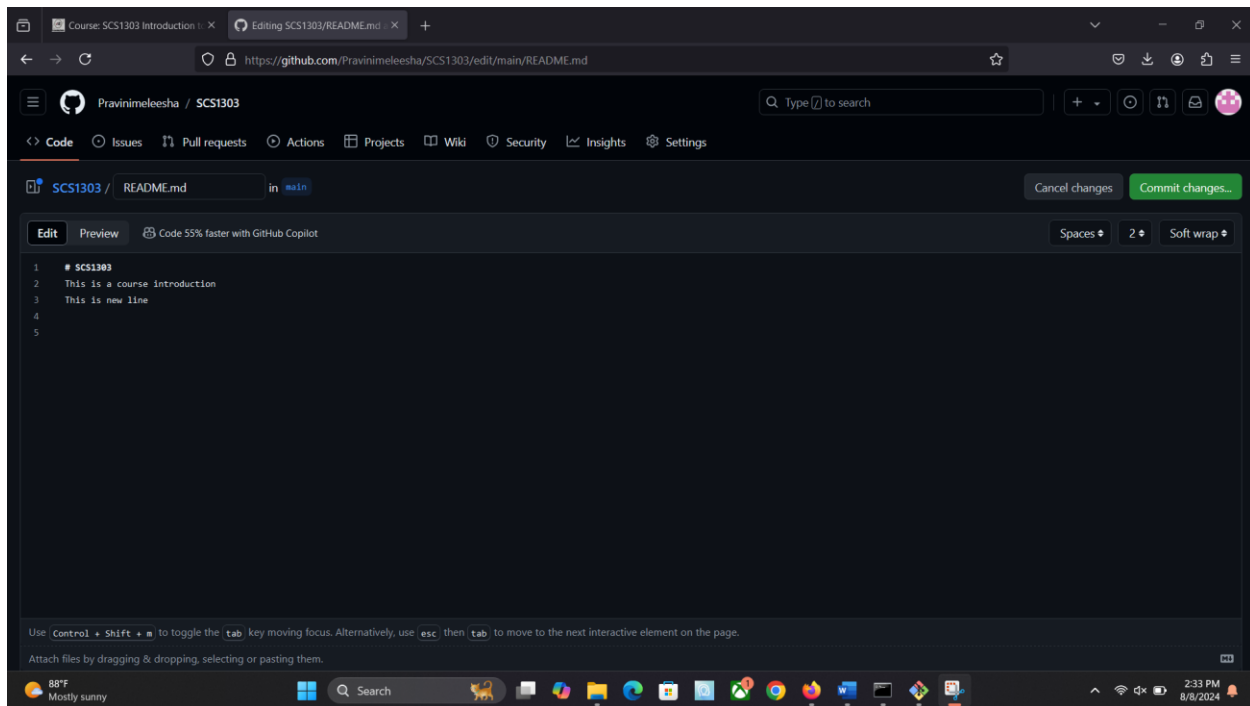
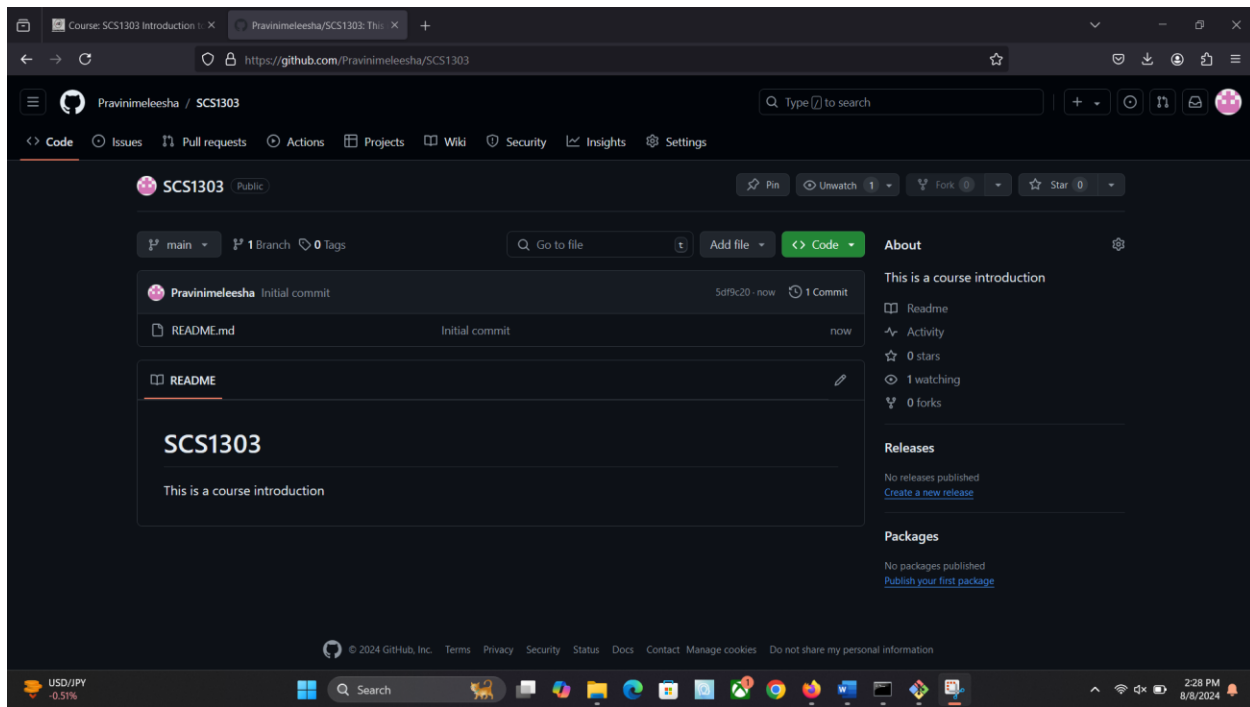
☒ Add a README file
This is where you can write a long description for your project. [Learn more about READMEs](#).

Add .gitignore

.gitignore template: None

Choose which files not to track from a list of templates. [Learn more about ignoring files](#).

2:27 PM 8/8/2024



Course: SCS1303 Introduction I · X

Upload files · Pravinimeleesha · X

+

←

→

↻

🔒

🌐

https://github.com/Pravinimeleesha/SCS1303/upload/main

🌟

🔒

⬇️

👤

🏠

☰

☰

Pravinimeleesha / SCS1303

🔍 Type / to search

+

⌵

🕒

🔗

📧

👤

<>

Code

🕒 Issues

🔗 Pull requests

🕒 Actions

📁 Projects

📖 Wiki

🔒 Security

📈 Insights

⚙️ Settings

SCS1303 /

📄

Drag files here to add them to your repository

Or [choose your files](#)

👤

Commit changes

Add files via upload

Add an optional extended description...

☒ Commit directly to the `main` branch.

☐ Create a new branch for this commit and start a pull request. [Learn more about pull requests](#)

88°F
Mostly sunny

🔍 Search

📶

🔊

🔌

2:36 PM

8/6/2024

🔔