

Filter by City

All

Filter by Room Type

All

Select all

May, 2022

June, 2022

W 19

W 20

W 21

W 22

W 23

W 24

W 25

W 26

W 27

W 28

W 29

W 30

>

Revenue

0.07bn

Revpar

7,393

ADR

12,590

↓ -0.42

↑ 0.01

↑ -0.42

Occupancy %

50%

Realisation %

70%

DSRN

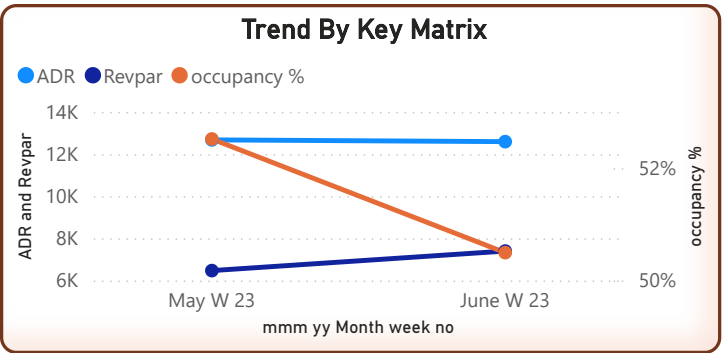
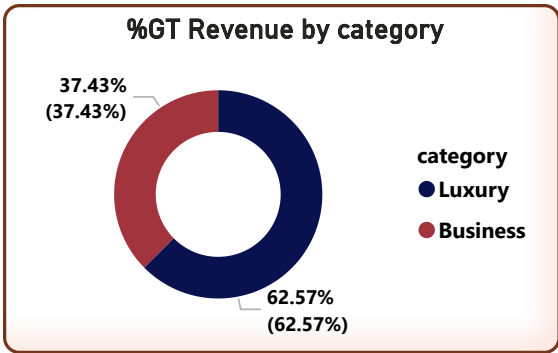
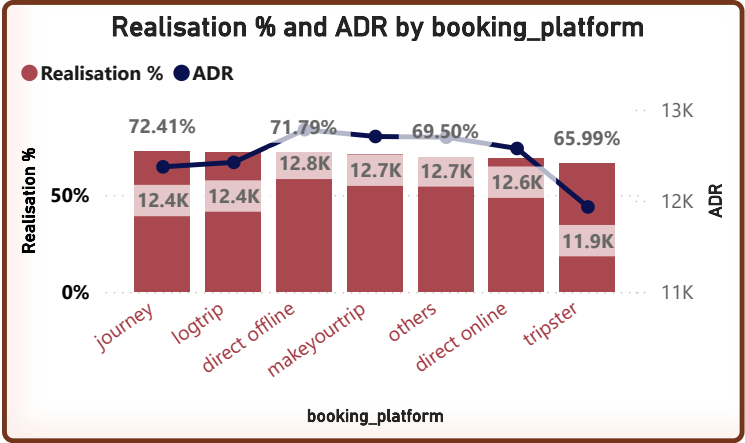
2,528

↓ -0.42

↑ -0.42

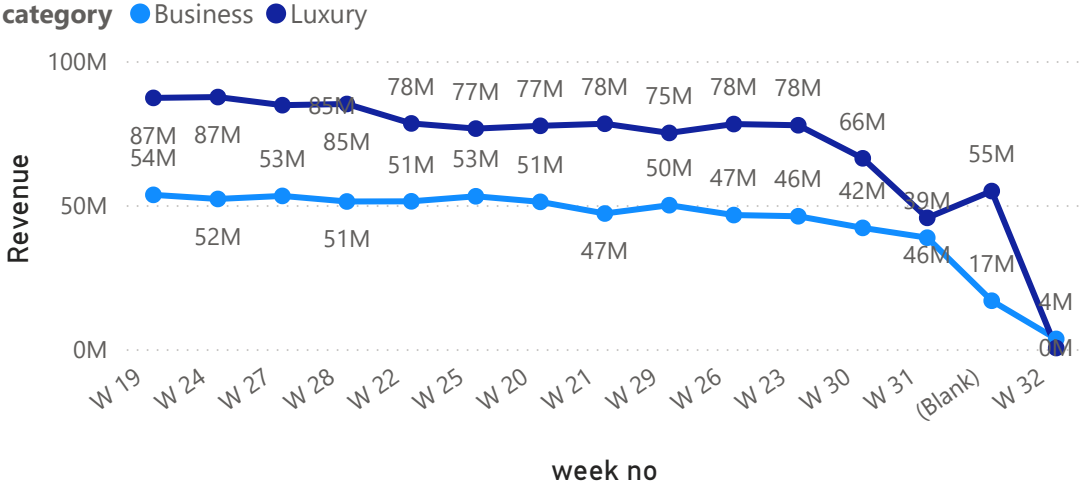
↑ -0.42

day_type	Revpar	occupancy %	ADR	Realisation %
weekday	7,080.52	45.53%	12,547.89	70.14%
weekend	7,705.42	55.46%	12,628.39	69.95%
Total	7,392.97	50.49%	12,589.71	70.04%



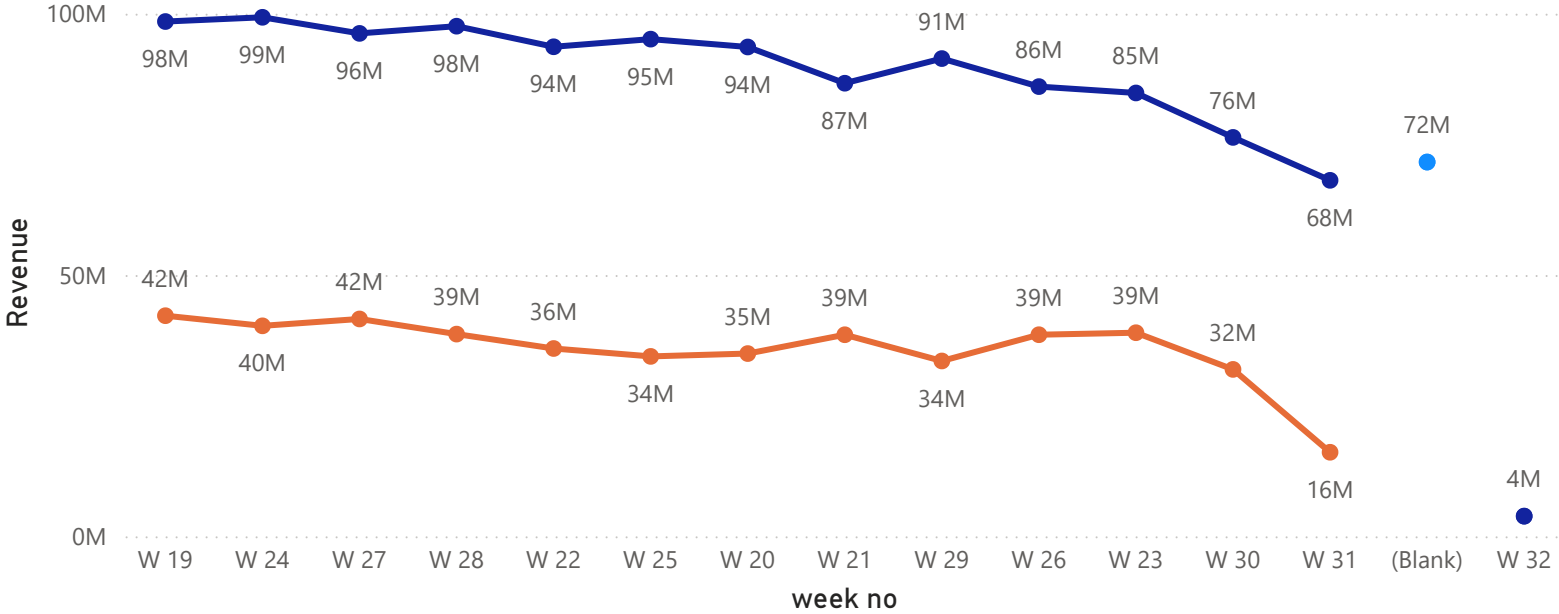
property_id	property_name	city	Revenue	Revpar	occupancy %	ADR	DSRN	DBRN	DURN	Realisation %
19558	Atliq Grands	Bangalore	2M	5,651	38.55%	12,866	107	47	35	73.94%
19559	Atliq Exotica	Bangalore	3M	7,031	47.89%	13,227	95	51	37	73.76%
19560	Atliq City	Bangalore	4M	8,948	56.31%	13,524	99	66	44	66.41%
19561	Atliq Blu	Bangalore	3M	6,638	45.94%	12,629	117	62	44	71.54%
19562	Atliq Bay	Bangalore	4M	9,150	56.51%	13,671	96	64	41	64.20%
19563	Atliq Palace	Bangalore	3M	6,673	49.09%	12,765	110	58	41	71.74%
16558	Atliq Grands	Delhi	2M	7,692	56.25%	10,958	52	37	24	65.75%
16560	Atliq City	Delhi	2M	6,114	46.05%	11,616	95	50	36	71.50%
16561	Atliq Blu	Delhi	3M	9,180	59.93%	13,336	73	50	37	74.13%
16562	Atliq Bay	Delhi	3M	6,412	46.17%	11,222	98	56	39	68.75%
16563	Atliq Palace	Delhi	4M	8,045	57.69%	12,508	117	75	53	70.10%
18558	Atliq Grands	Hyderabad	2M	6,113	46.70%	10,207	91	55	39	70.64%
18559	Atliq Exotica	Hyderabad	2M	4,492	39.06%	9,273	128	62	45	71.77%
18560	Atliq City	Hyderabad	3M	5,773	58.03%	8,832	109	71	50	69.82%
18561	Atliq Blu	Hyderabad	2M	5,745	55.84%	8,508	107	72	51	70.93%
18562	Atliq Bay	Hyderabad	3M	5,913	56.40%	9,291	121	77	55	70.78%
18563	Atliq Palace	Hyderabad	2M	5,168	45.62%	9,155	97	55	36	64.84%
16559	Atliq Exotica	Mumbai	5M	11,069	59.92%	15,620	121	86	58	67.06%
17558	Atliq Grands	Mumbai	3M	8,256	44.85%	14,904	102	57	40	70.35%
17559	Atliq Exotica	Mumbai	4M	10,300	59.90%	14,915	101	70	45	64.87%
Total			75M	7,393	50.49%	12,590	2,528	1,485	1,040	70.04%

Revenue by week no and category



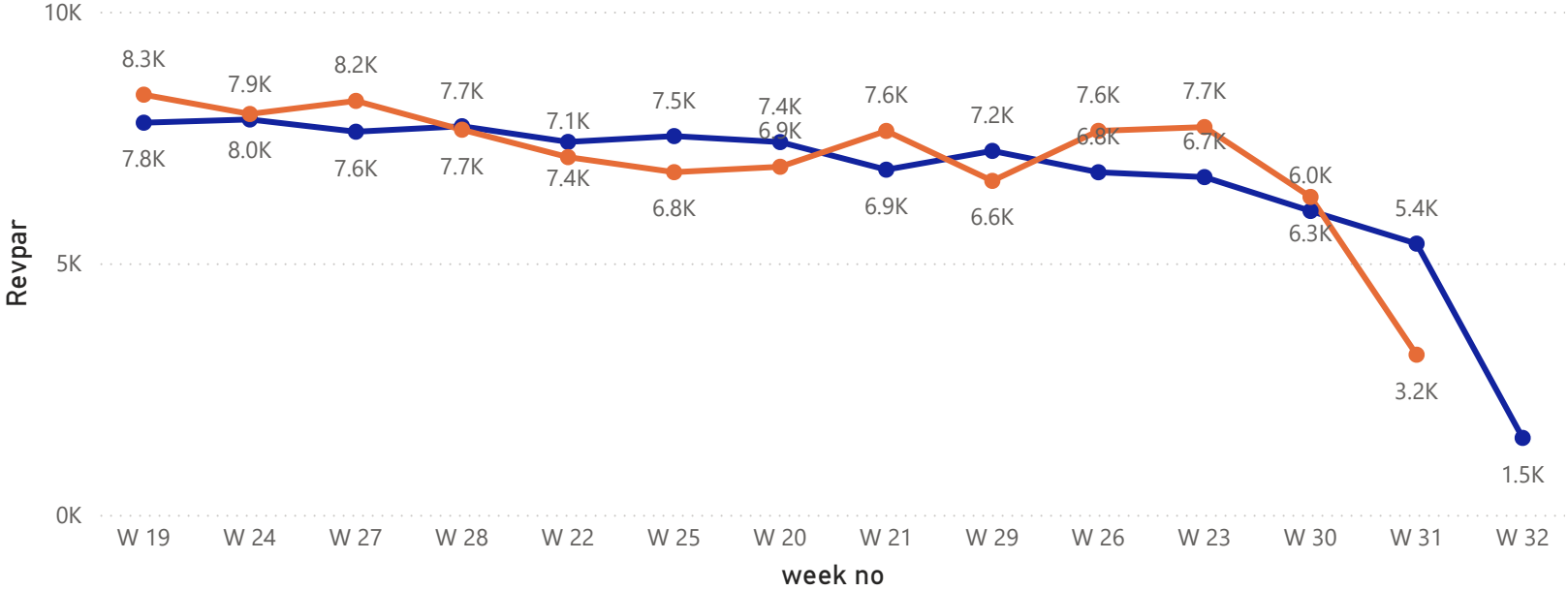
Revenue by week no and day\_type

day\_type (Blank) weekday weekend

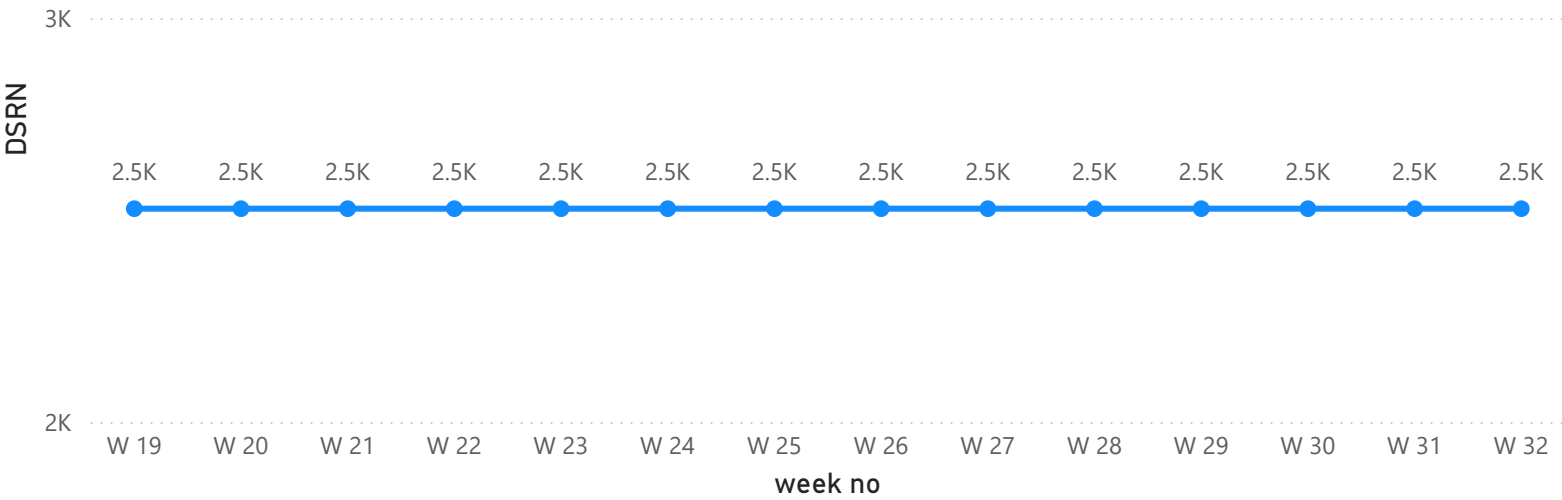


Revpar by week no and day\_type

day\_type ● weekday ● weekend

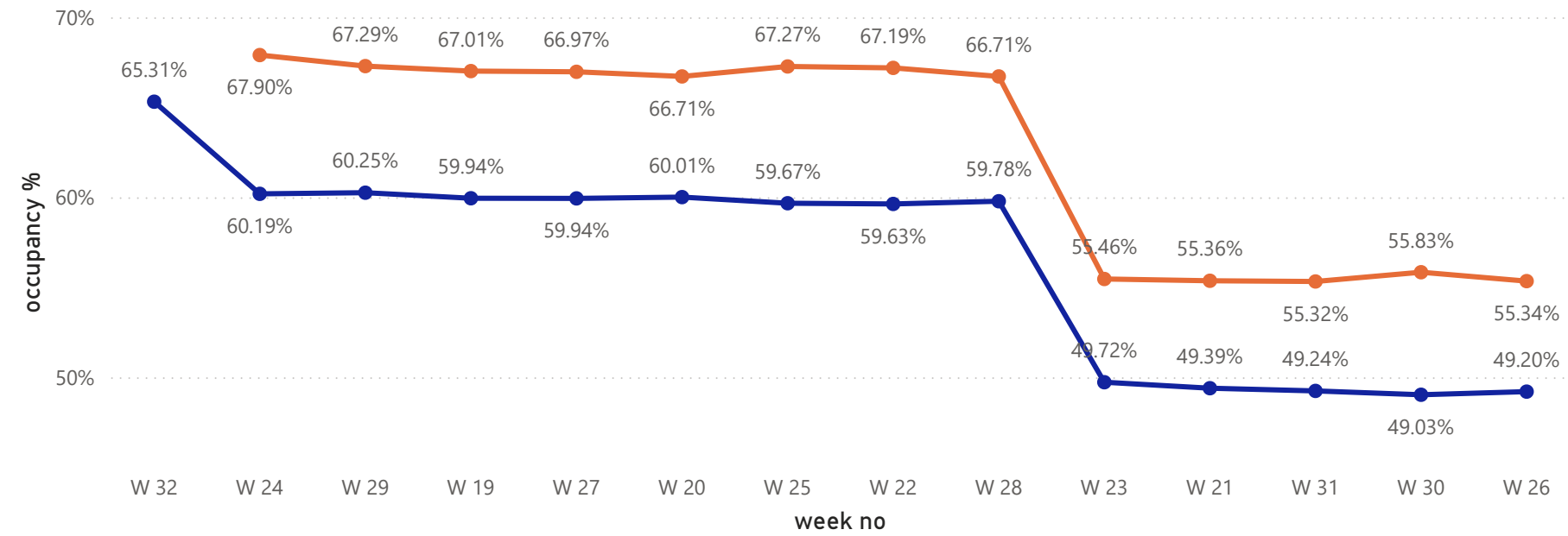


DSRN by week no

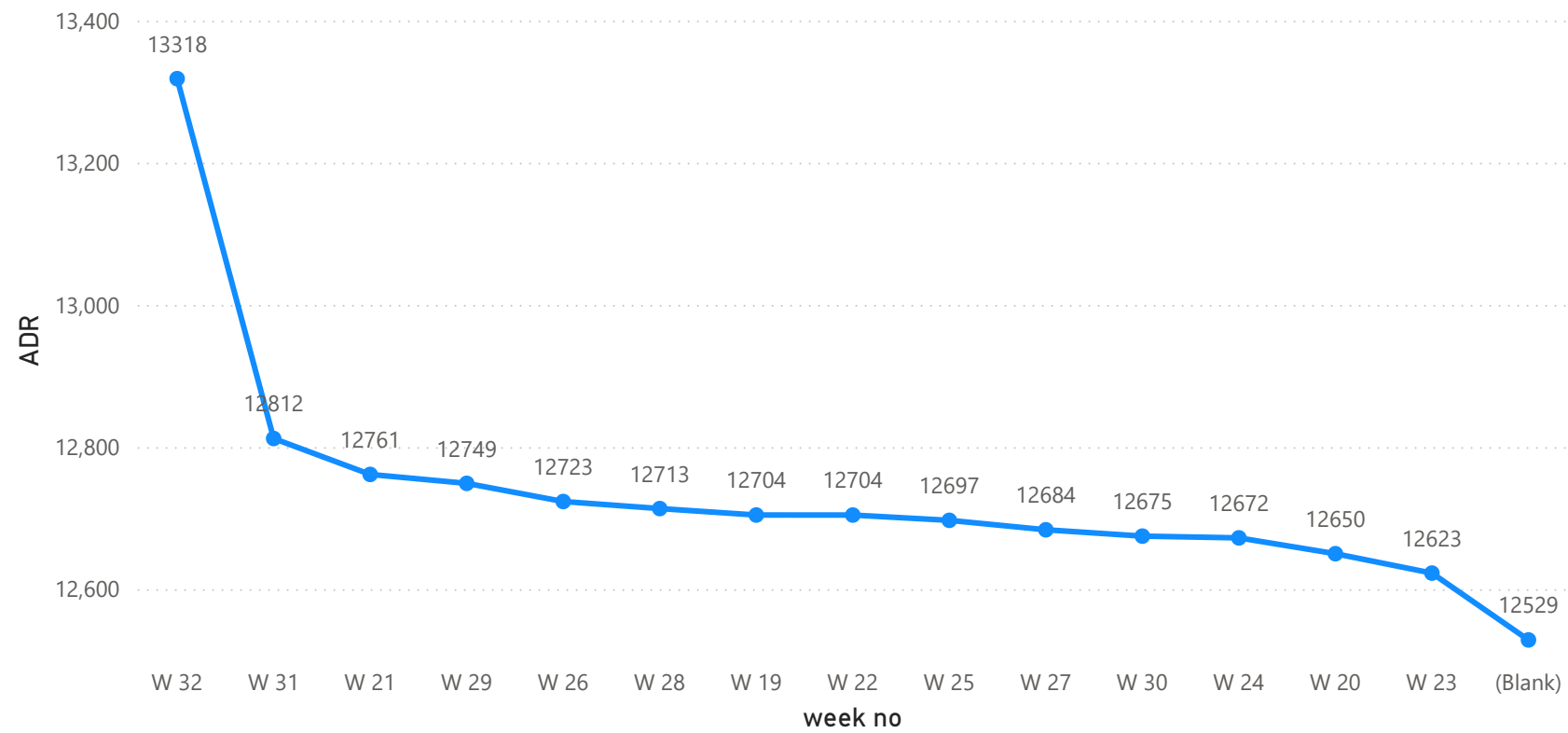


occupancy % by week no and day\_type

day\_type ● weekday ● weekend



ADR by week no



Realisation % by week no and day\_type

day\_type (Blank) weekday weekend

