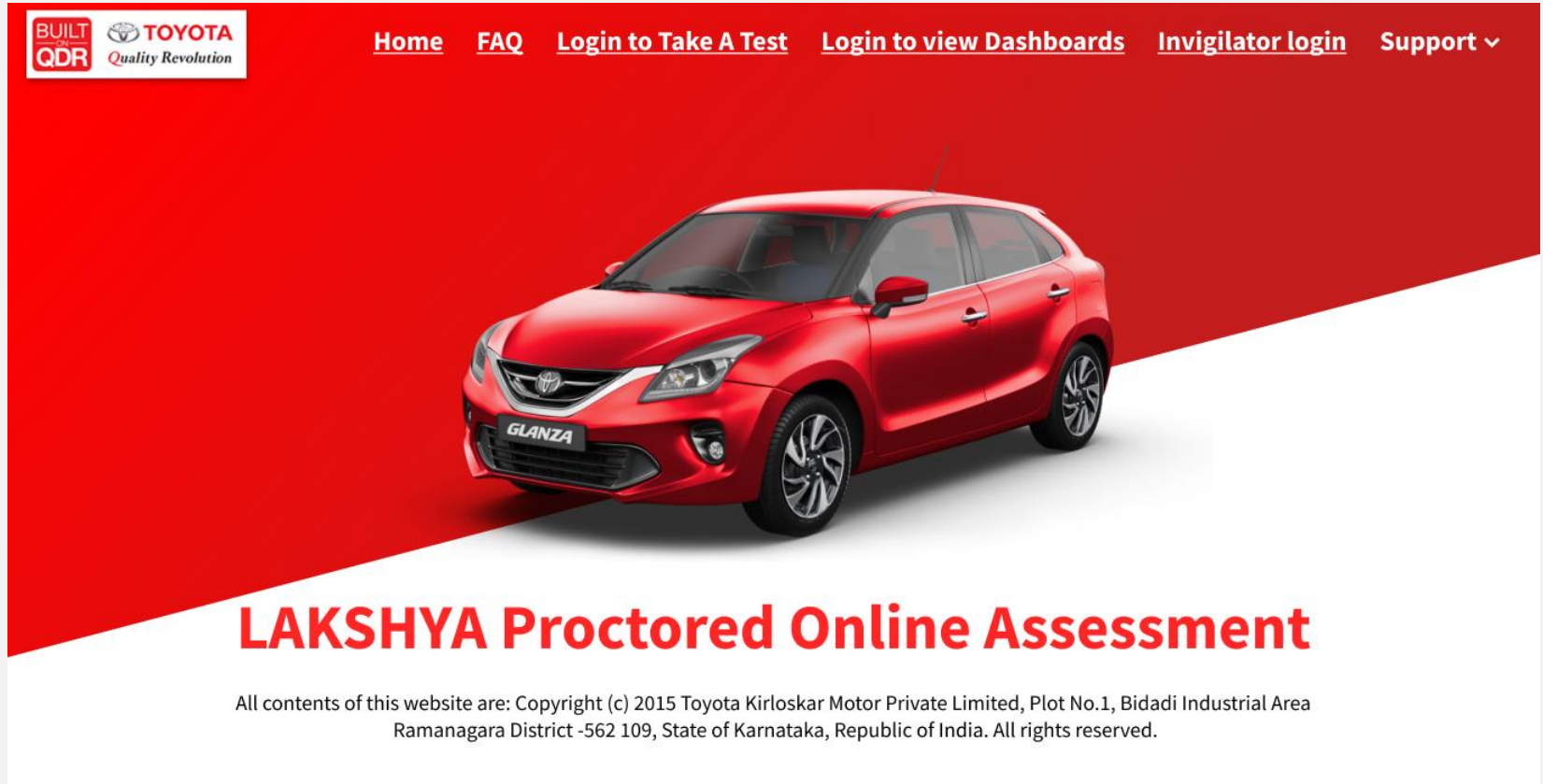


FR Exam Online Manual

Home page for FR online exam:



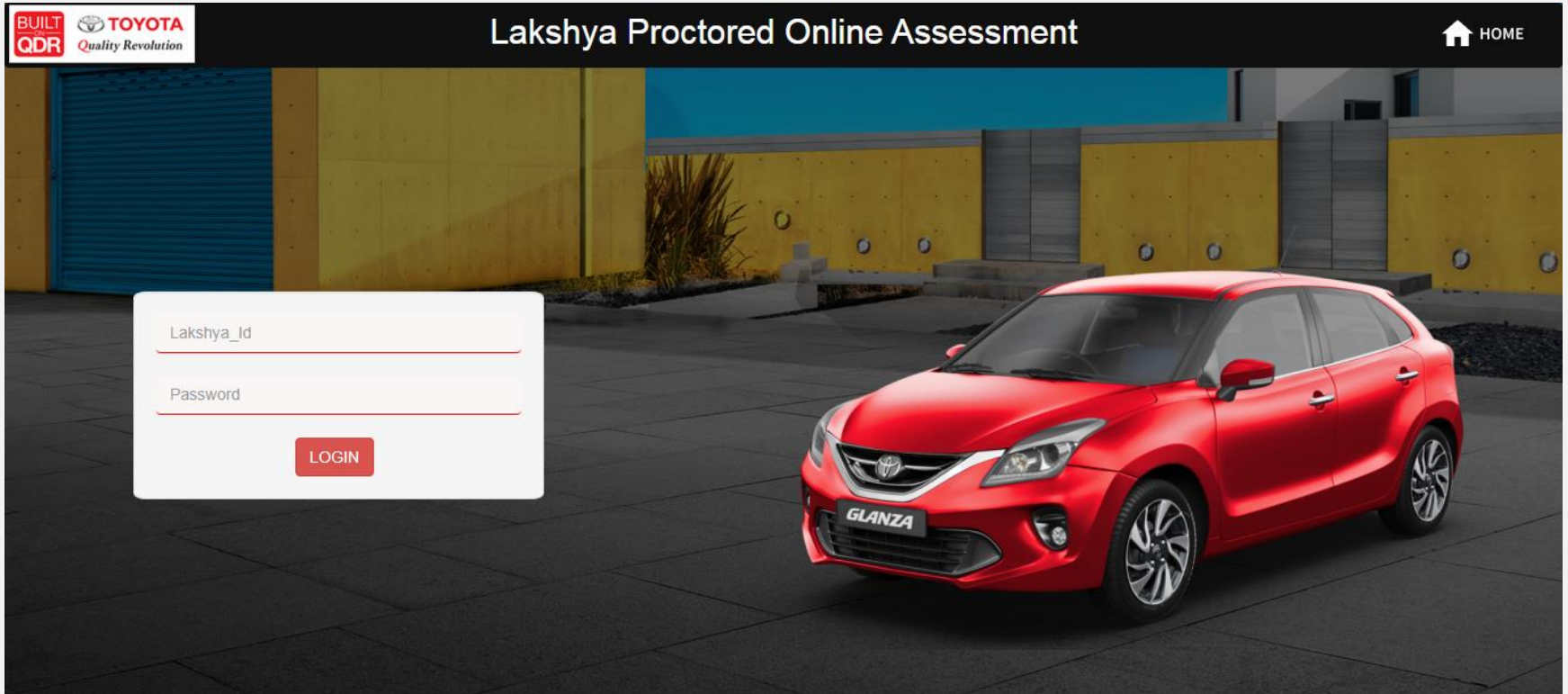
Use this url for FR online exam:

<https://toyota-lakshya-onlineassessment.in/media/frontend/V13/>

Take a test : (Navigate to login portal)

Dashboards : (Navigate to dashboard portal)

Login :



➤ Login portal to take online exam.

Instructions for environment check:

Light Intensity Check on Camera



- Ambient light testing will take place.
- Make sure your ambient lighting is good.


Internet Bandwidth Test




- Internet Bandwidth test will take place
- Make sure that your internet speed is atleast 250kbps.


Proceed

Environment check page:


**TOYOTA**
Quality Revolution

Environment Check





Light Test Is Successful



1.82 Mbps
Internet Test Is Successful

[NEXT](#)[REFRESH](#)[EXIT](#)

- Internet bandwidth : Dynamically changing.
- Brightness : Dynamically detecting brightness value.

Instructions for Face recognition:

Face Detection & Recognition



- No other person is allowed to be part of the screen while you take the exam
- The lighting in the room must be bright enough to be considered daylight quality. Overhead lighting is preferred. If overhead lighting is not available, the source of light must not be behind you.

Proceed

Face recognition:



Face Recognition




The Image will be captured in 3 Seconds


REFRESH

- Image will capture in 10 seconds. Make sure you are properly facing the camera.


Profile :




Profile




Left Profile



Front Profile



Right Profile



LAKSHYA ID :
NAME :
DEALER ID :
DEALER NAME :
CONTACT :
EMAIL ID :

baburaj

Baburaj

Demo2

Demo Dlr 2


null

null

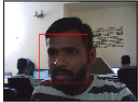
NEXT

➤ If face authentication is correct your profile details will be fetched.

Assessment summary :



Assessment Summary



Test Instructions

- No other person is allowed to enter the room while you are taking the Test.
- The lighting in the room must be bright enough to be considered during entire duration of the Test.
- You must sit at a clean desk or table.
- The desk or walls around you must not have any writing.
- The computer you are using to take the exam must not have more than one display or monitor. For example, if you usually use a laptop with a


Test Summary

- Course Name : Camry FMC Assessment - II
- Total no. of questions : 10
- Total Marks : 15
- Duration : 10



[DEMO](#) [START](#)





➤ Instructions regarding the test and summary are displayed.

Assessment section :



Assessment

 Pause  Quit

 0: 4: 41  1.85 Mbps  4 of 4 

Match The Following

Match the variant of yaris with appropriate Feature

A Rear Drum Brakes

B Chrome Door Handle

C Auto Headlamps

D Electric Power steering

Submit & Next >>

Question Summary

4

Answered Questions

3

- Timer, Internet bandwidth and total no. of questions will be displayed.
- Here you can take your online assessment.

Assessment section :

The screenshot shows an online assessment interface. At the top, a red header bar contains the 'BUILT QDR TOYOTA Quality Revolution' logo on the left, the word 'Assessment' in the center, and 'Pause' and 'Quit' buttons on the right. Below the header, a status bar displays a timer at '0: 4: 33', a bandwidth indicator at '1.46 Mbps', and a question counter at '? 1 of 8'. A small video feed of the user is in the top right corner. The main content area is divided into two sections. The left section, titled 'Descriptive', contains a text prompt: 'Customer says that he has test driven the Verna last week and feels that it is having more features as compared to Yaris How do you handle this objection? [which features of Yaris will you highlight?]'. Below the prompt is a large text input field with placeholder text 'stjhtgkjofg btpstjhosr jfgpoinsjkpotnks kjnhpoteskno'. A green 'Submit & Next >>' button is located at the bottom right of this section. The right section, titled 'Question Summary', shows a grid of numbers 1 through 8. Below the grid, it indicates 'Answered Questions'.

BUILT QDR TOYOTA Quality Revolution **Assessment** **Pause** **Quit**

0: 4: 33 **1.46 Mbps** **? 1 of 8**

Descriptive

Customer says that he has test driven the Verna last week and feels that it is having more features as compared to Yaris How do you handle this objection? [which features of Yaris will you highlight?]

stjhtgkjofg btpstjhosr jfgpoinsjkpotnks kjnhpoteskno

Submit & Next >>

Question Summary

1 2 3
4 5 6
7 8

Answered Questions

- Timer, Internet bandwidth and total no. of questions will be displayed.
- Here you can take your online assessment.

Assessment section :

The screenshot displays a web-based assessment interface for Toyota QDR. At the top, a red header bar contains the 'BUILT QDR TOYOTA Quality Revolution' logo on the left, the word 'Assessment' in the center, and 'Pause' and 'Quit' buttons on the right. Below the header, a status bar shows a timer at '0: 3: 31', a bandwidth indicator at '1.52 Mbps', and a question counter at '3 of 8'. A small video feed of the user is visible in the top right corner. The main content area is titled 'Multiple Choice' and contains the question: 'During Follow-up with customer before orderbooking which statements are true'. There are four options, each with a checkbox: 'None of the above' (checked), 'Share Invoice' (checked), 'Understand customer needs' (unchecked), and 'Offer Test Drive' (unchecked). A green 'Submit & Next >>' button is located at the bottom right of the question area. On the right side, a 'Question Summary' panel shows a grid of question numbers (3, 4, 5, 6, 7, 8) and a section for 'Answered Questions' with numbers 1 and 2.

BUILT QDR TOYOTA Quality Revolution Assessment **Pause Quit**

0: 3: 31 1.52 Mbps ? 3 of 8

Multiple Choice

During Follow-up with customer before orderbooking which statements are true

☒ None of the above

☒ Share Invoice

☐ Understand customer needs

☐ Offer Test Drive

Submit & Next >>

Question Summary

3 4 5

6 7 8

Answered Questions

1 2

- Timer, Internet bandwidth and total no. of questions will be displayed.
- Here you can take your online assessment.

Assessment section :

The screenshot shows an online assessment interface. At the top, a red header bar contains the 'BUILT QDR' and 'TOYOTA Quality Revolution' logos on the left, the word 'Assessment' in the center, and 'Pause' and 'Quit' buttons on the right. Below the header, a status bar displays a timer at '0: 4: 00', a bandwidth indicator at '1.37 Mbps', and a question counter at '? 2 of 8'. A small video feed of a user is visible in the top right corner. The main content area is titled 'Single Choice' and contains the question: 'Go to the source to find the facts is called as'. There are four radio button options: 'JIT', 'Genchi Genbutsu' (which is selected), 'Jidoka', and 'Kaizen'. A green 'Submit & Next >>' button is located at the bottom right of the question area. On the right side, a 'Question Summary' panel shows a grid of question numbers (2, 3, 4, 5, 6, 7, 8) and a section for 'Answered Questions' with the number '1'.

BUILT QDR TOYOTA Quality Revolution

Assessment

Pause Quit

0: 4: 00 1.37 Mbps ? 2 of 8

Single Choice

Go to the source to find the facts is called as

☐ JIT

☒ Genchi Genbutsu

☐ Jidoka

☐ Kaizen

Submit & Next >>

Question Summary

2 3 4

5 6 7

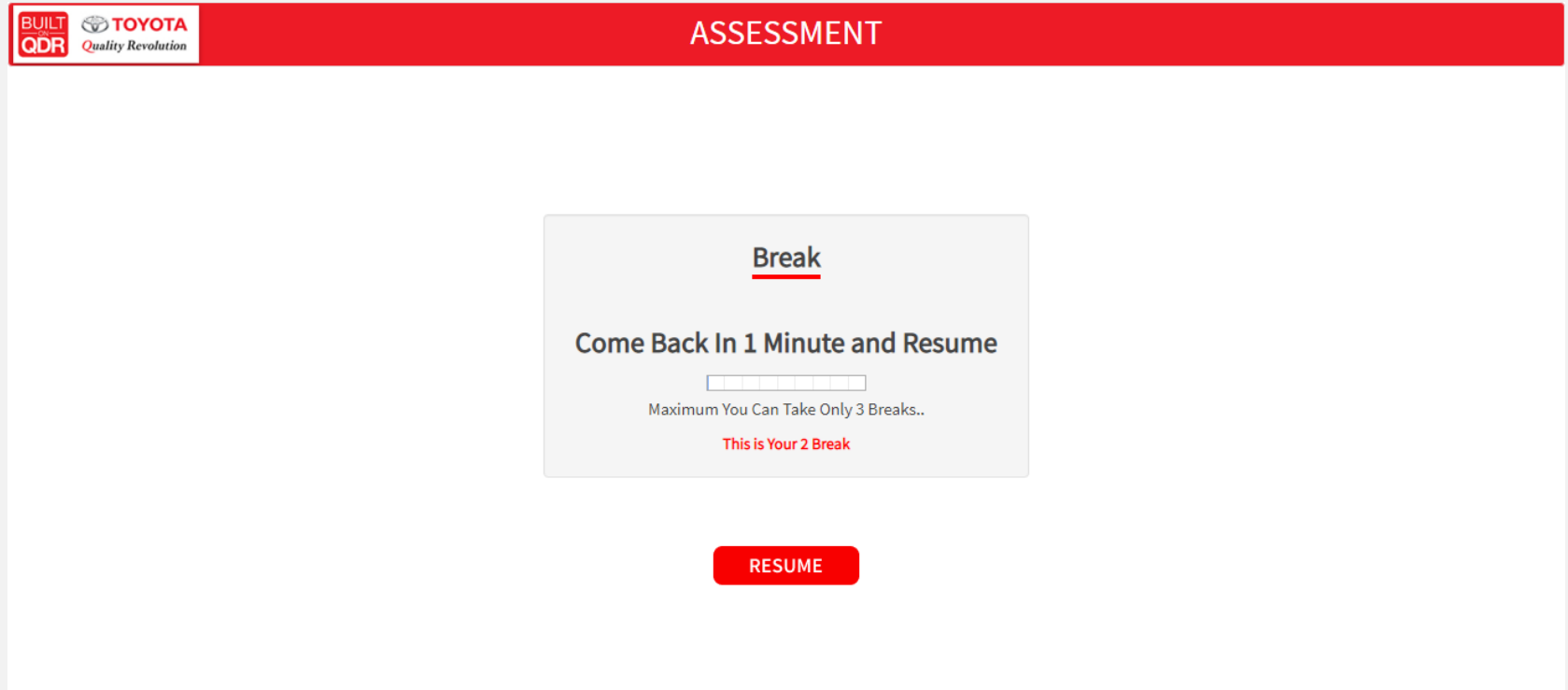
8

Answered Questions

1


- Timer, Internet bandwidth and total no. of questions will be displayed.
- Here you can take your online assessment.

Pause screen :




- Participant can take a break and come back in specified time and resume.

Face Recognition :

BUILT QDR  **TOYOTA**
Quality Revolution

Face Recognition



The Image will be captured in 3 Seconds

REFRESH

- After resuming from the break again participant face will be recognized.

Exam Summary :



Exam Summary

| | |
|--------------------------------|---------------------------|
| Test Name : | Camry FMC Assessment - II |
| Total No of Questions : | 10 |
| Number of Questions Answered : | 5 |
| Number of Questions Skipped : | 5 |

Thank You !

Your scores will be updated in your profile page in few days time. You can get in touch with your RM for more details.

EXIT

➤ After completion, the exam summary will be displayed.

THANK YOU..