



# Driver and Passenger Analysis

City

Month

Passenger Type

Day Type

All

All

All

All

Avg Trip Distance

19.13

Avg Driver Rating

7.83

Avg Passenger rating

7.66

Max Trip Distance

45

New Passengers

177K

Repeat Passengers

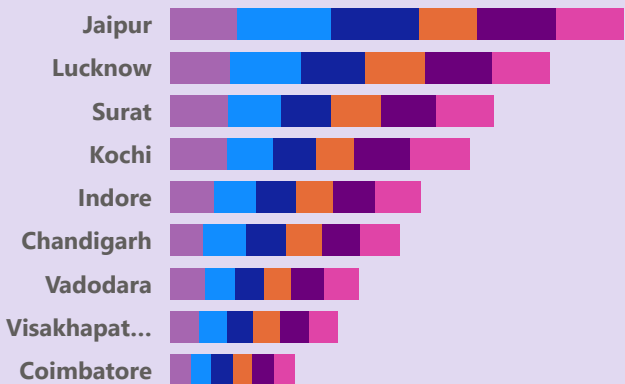
61K

Min Trip Distance

5

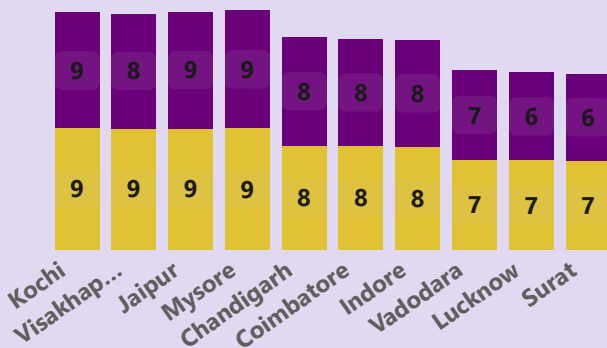
Total Trip By City and Month

April February January June March May



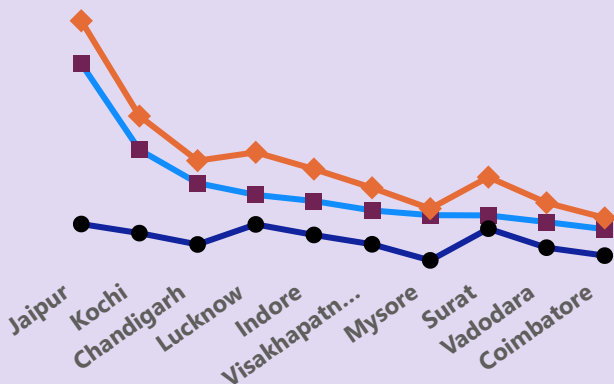
Avg Rating by Driver and Passenger

Avg driver rating Avg passenger rating



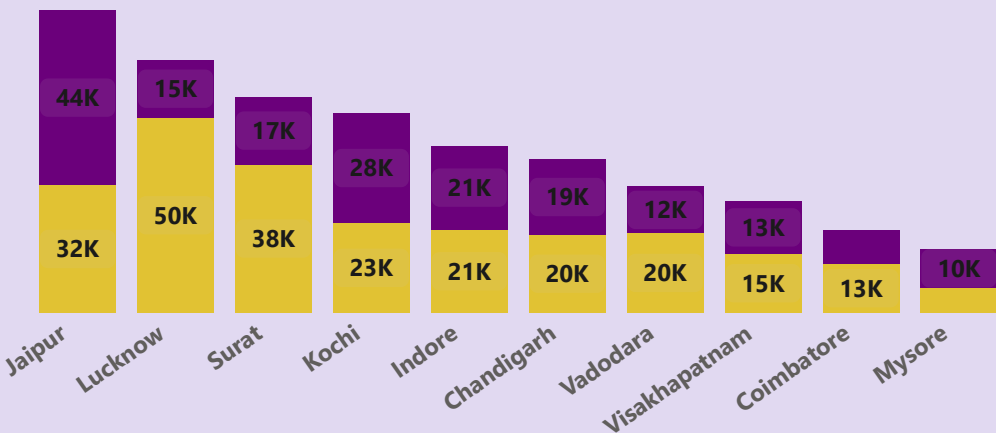
City by Passenger Type

New passeng... Repeat pass... Total passe...



Total trip by Day type

Weekday Weekend



Repeated Passenger Frequency by City

| City          | 2   | 3   | 4   | 5   | 6   | 7   | 8  | 9  | 10 |
|---------------|-----|-----|-----|-----|-----|-----|----|----|----|
| Chandigarh    | 32% | 19% | 16% | 12% | 7%  | 5%  | 3% | 2% | 2% |
| Coimbatore    | 11% | 15% | 16% | 21% | 18% | 10% | 6% | 2% | 1% |
| Indore        | 34% | 23% | 13% | 10% | 7%  | 5%  | 3% | 2% | 2% |
| Jaipur        | 50% | 21% | 12% | 6%  | 4%  | 3%  | 2% | 1% | 1% |
| Kochi         | 48% | 24% | 12% | 6%  | 4%  | 2%  | 2% | 1% | 1% |
| Lucknow       | 10% | 15% | 16% | 18% | 20% | 11% | 6% | 2% | 1% |
| Mysore        | 49% | 24% | 13% | 6%  | 4%  | 2%  | 1% | 1% | 0% |
| Surat         | 10% | 14% | 17% | 20% | 18% | 12% | 6% | 2% | 1% |
| Vadodara      | 10% | 14% | 17% | 18% | 19% | 13% | 6% | 2% | 2% |
| Visakhapatnam | 51% | 25% | 10% | 5%  | 3%  | 2%  | 1% | 1% | 1% |