

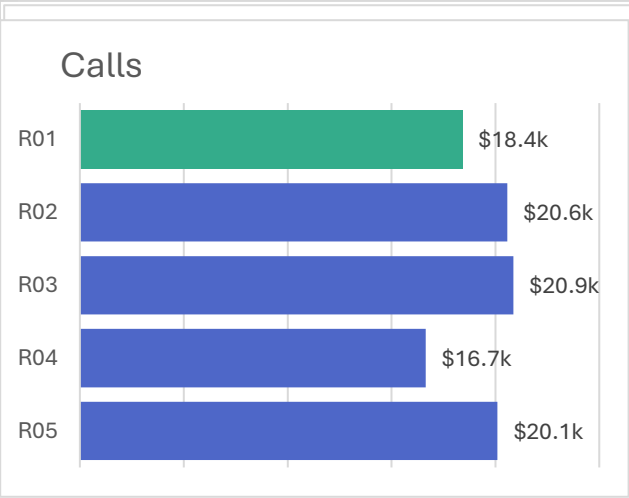
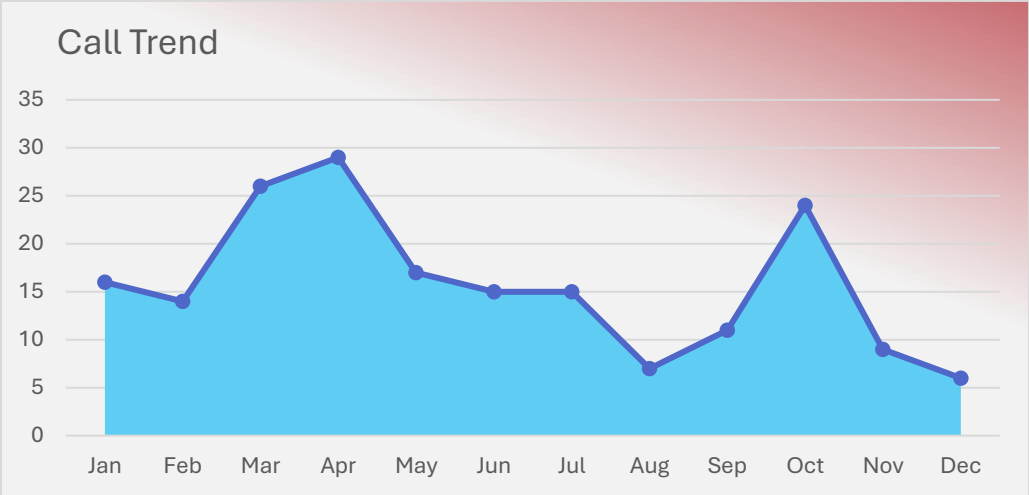
calls  
**1,000**  
189

Amount  
**\$96,623**  
\$18,4

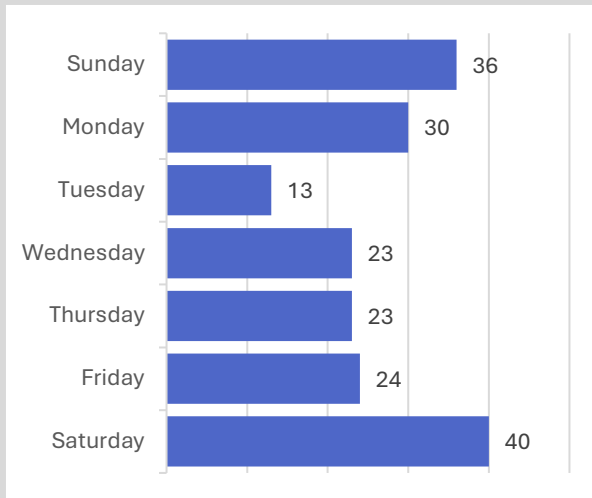
Duration  
**89,850**  
16,83

Avg  
**3.9**  
3.9

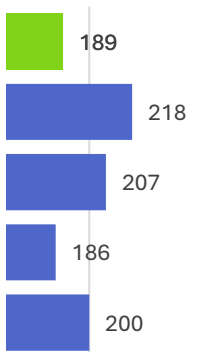
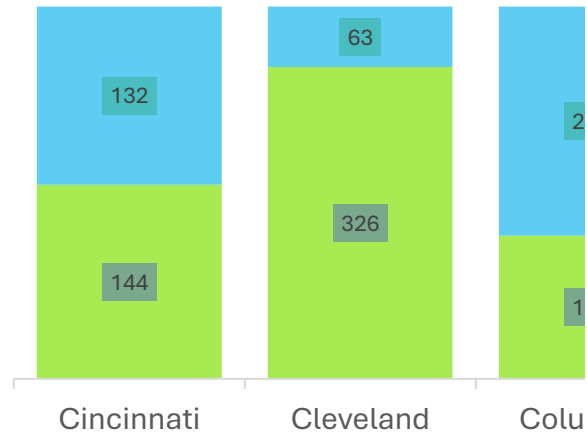
Caller  
**307**  
60



# Call Center Dashboard



F Vs M Callers



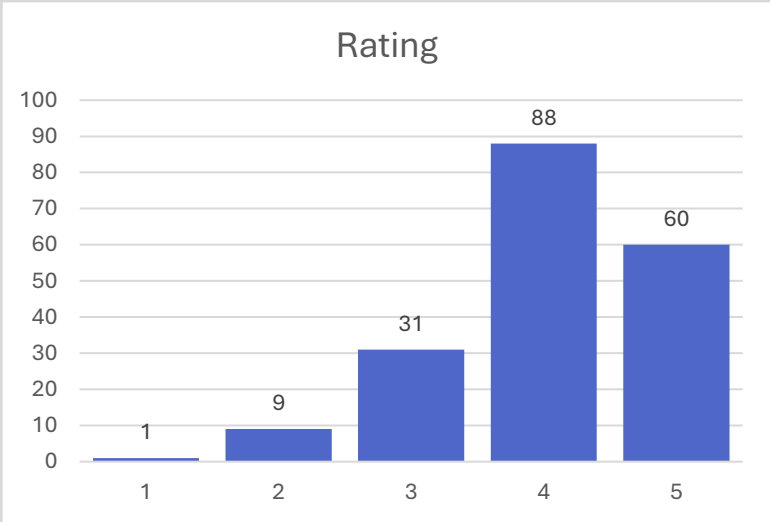
Representati...

Representati...
R01
R02
R03
R04
R05

	R01	R02	R03
<b>Cincinnati</b>			
C0003	891	1332	1282
C0004	1991	1886	1206
C0011	1163	1180	1616
C0012	1438	1616	866
<b>Cleveland</b>			
C0002	1233	223	1680
C0007	1598	1907	869
C0008	900	1016	960
C0010	900	1470	1617
C0013	1255	516	1874
C0015	1138	1898	1482
<b>Columbus</b>			
C0001	1655	805	2263
C0005	1104	2280	1445
C0006	372	1818	1346
C0009	1415	1271	1214
C0014	1362	1363	1152



mbus



R04	R05	Grand Total
739	560	4804
884	1722	7689
1043	1747	6749
829	2070	6819
990	1508	5634
1426	1416	7216
940	1193	5009
1314	941	6242
1863	1722	7230
846	1154	6518
987	1075	6785
1722	1196	7747
1156	1484	6176
1135	1566	6601
777	750	5404

