

credit card transaction report

revenue

57M

total interest

7.98M


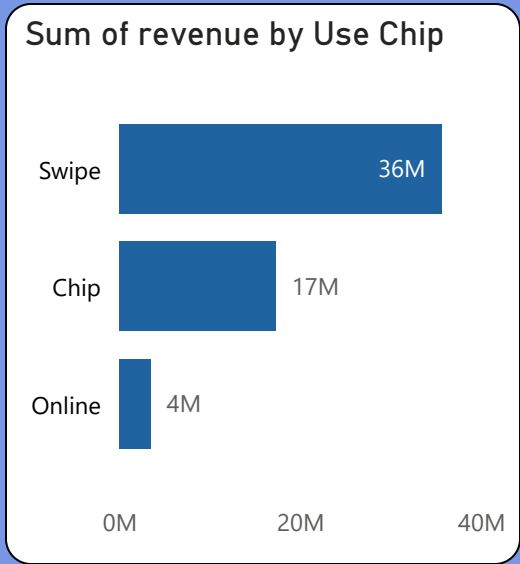
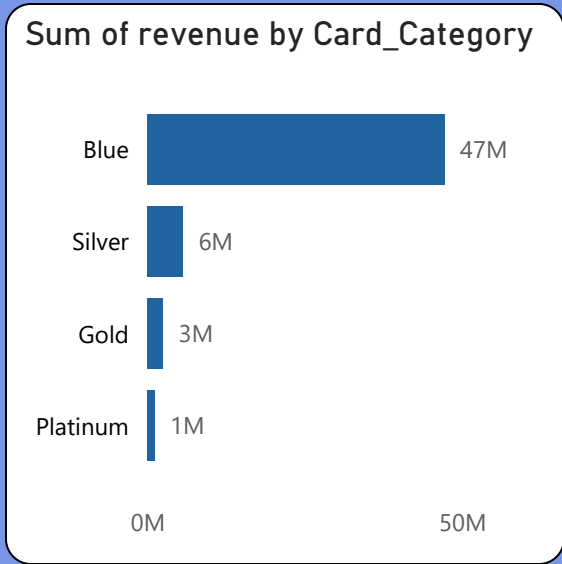
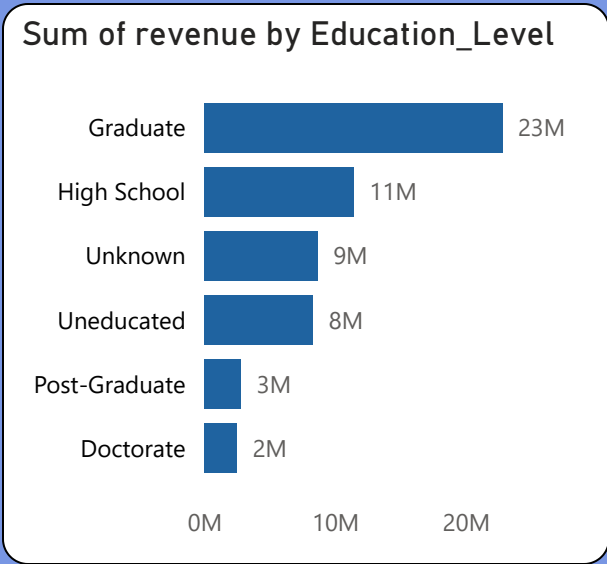
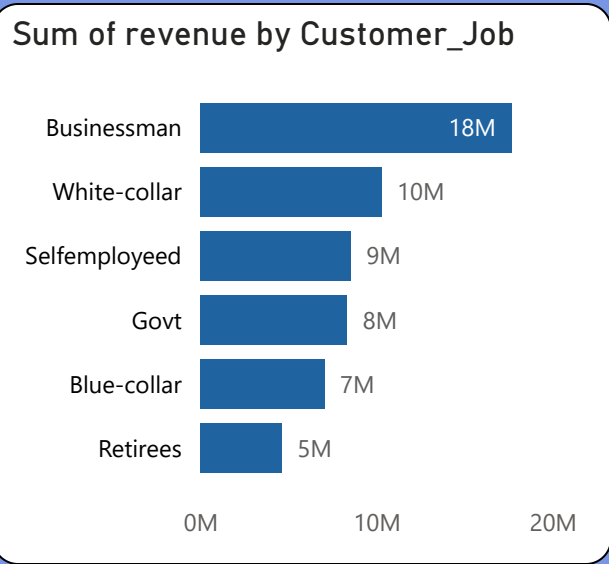
amount

46M

count

667K

Card_Category	Sum of revenue	Sum of Total_Trans_Amt	Sum of Interest_Earned
Blue	47188612	37840749	66,14,172.62
Gold	2533682	2091362	3,84,755.16
Platinum	1135608	953314	1,61,629.05
Silver	5659109	4647596	8,21,922.98
Total	56517011	45533021	79,82,479.81

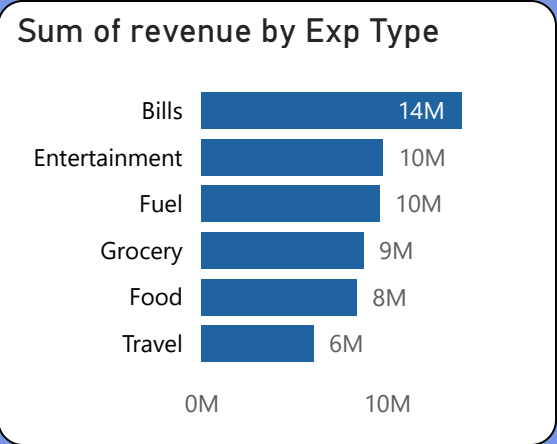
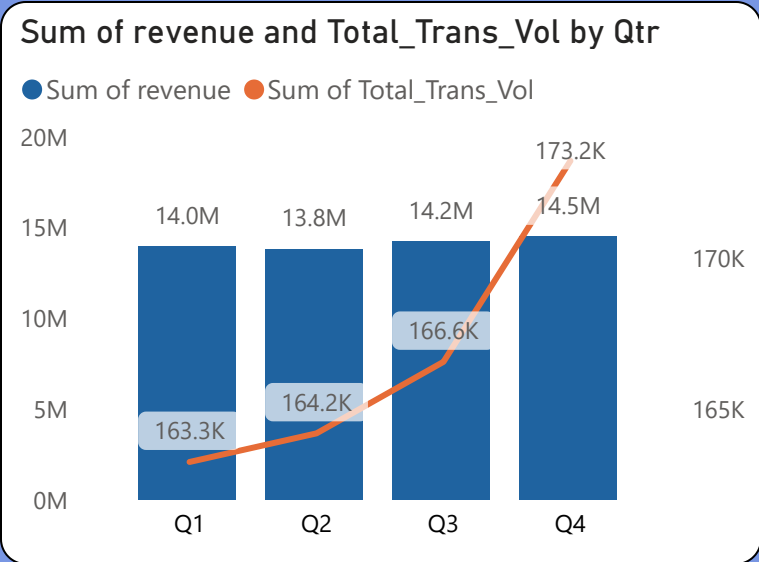


Week_Start_Date

All

F

M



credit card customer report

revenue

57M

total interest

7.98M

amount

588M

count

3.19

Gold

Silver

Blue

Platinum

Week_Start_Date

All

Q4

Q3

Q2

Q1

M

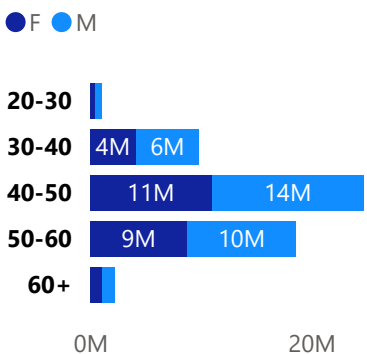
31M

F

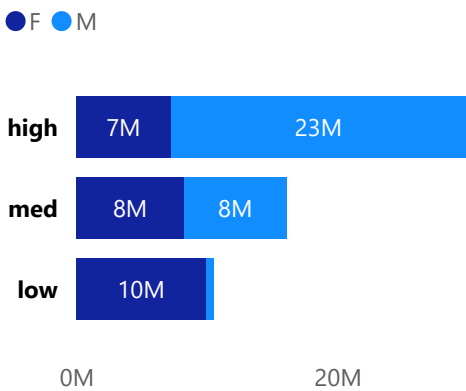
26M

Customer_Job	Sum of revenue	Sum of Interest_Earned	Sum of Income
Blue-collar	7040606	9,67,751.42	73516911
Businessman	17697472	25,84,604.01	190350431
Govt	8335534	11,82,230.84	90834727
Retirees	4617448	6,41,692.22	49619308
Selfemployed	8542826	11,41,510.40	77659931
White-collar	10283124	14,64,690.92	105618475
Total	56517011	79,82,479.81	587599783

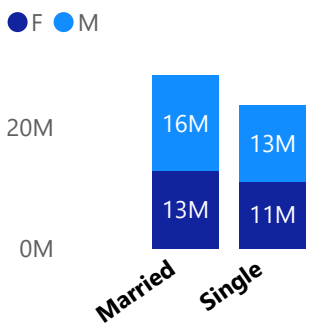
revenue by age group and Gender



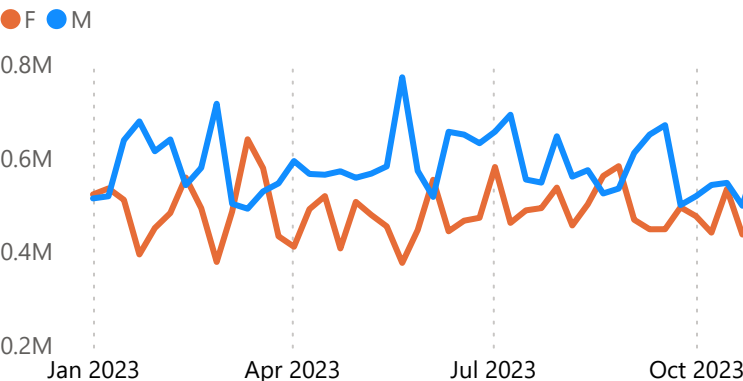
revenue by income group



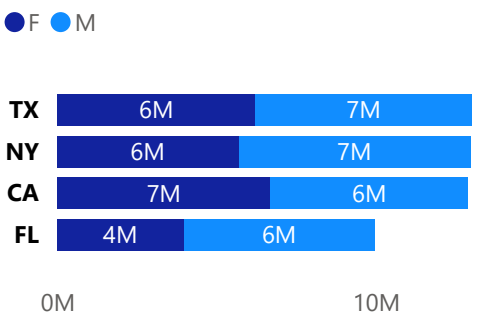
revenue by Marital_Status



Sum of revenue by Year, Month, Day and Gender



Sum of revenue by state_cd and Gender



Sum of revenue by Exp Type

