

## Mobile Sales Dashboard



Mobile Model

All

Payment Method

All

Brand

All

mtd

sply

January

Februa...

March

April

May

June

July

August

Septe...

October

Novem...

Decem...

T\_Sales

769M



Total\_Quantity

19K



Transactions

4K

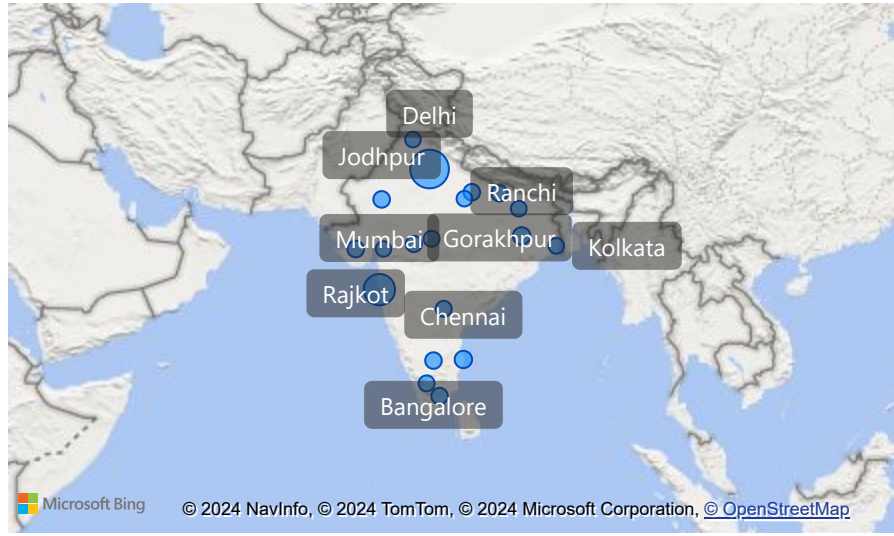


Avg\_Price

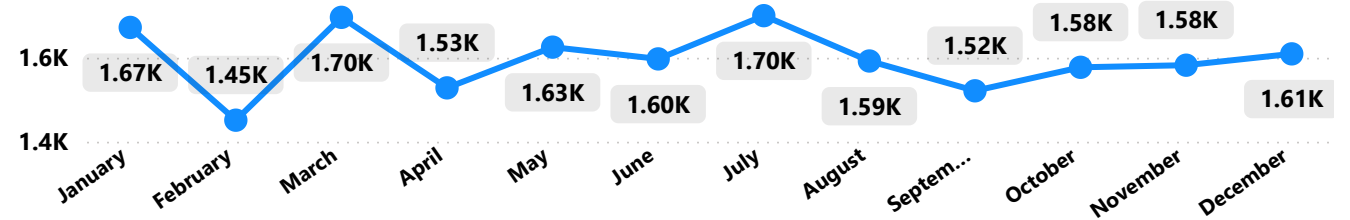
40.11K




T\_Sales by City



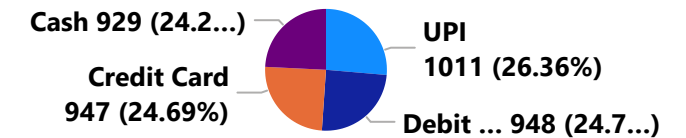
Total\_Quantity by Month



Ratings Status



Payment Method

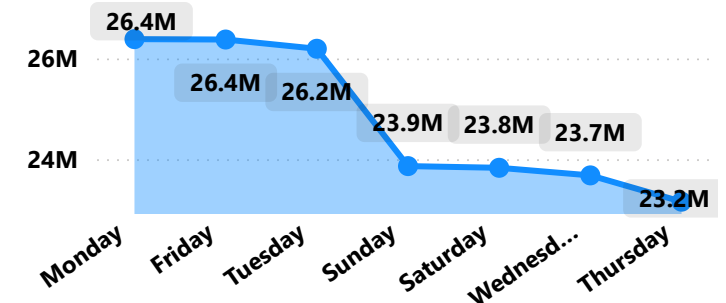



Brand	T_Sales	Transactions	Total_Quantity
Apple	161615730	783	3932
OnePlus	153719439	768	3830
Samsung	160038055	775	3923
Vivo	150078428	766	3801
Xiaomi	143753337	743	3664
Total	769204988	3835	19150

T\_Sales by Mobile Model



T\_Sales by Day Name





## Mobile Sales Dashboard



Mobile Model

All

Payment Method

All

Year

2022

T\_Sales

25M



Total\_Quantity

562



Transactions

106



Avg\_Price

43.18K



Main

sply

January

Febru...

March

April

May

June

July

August

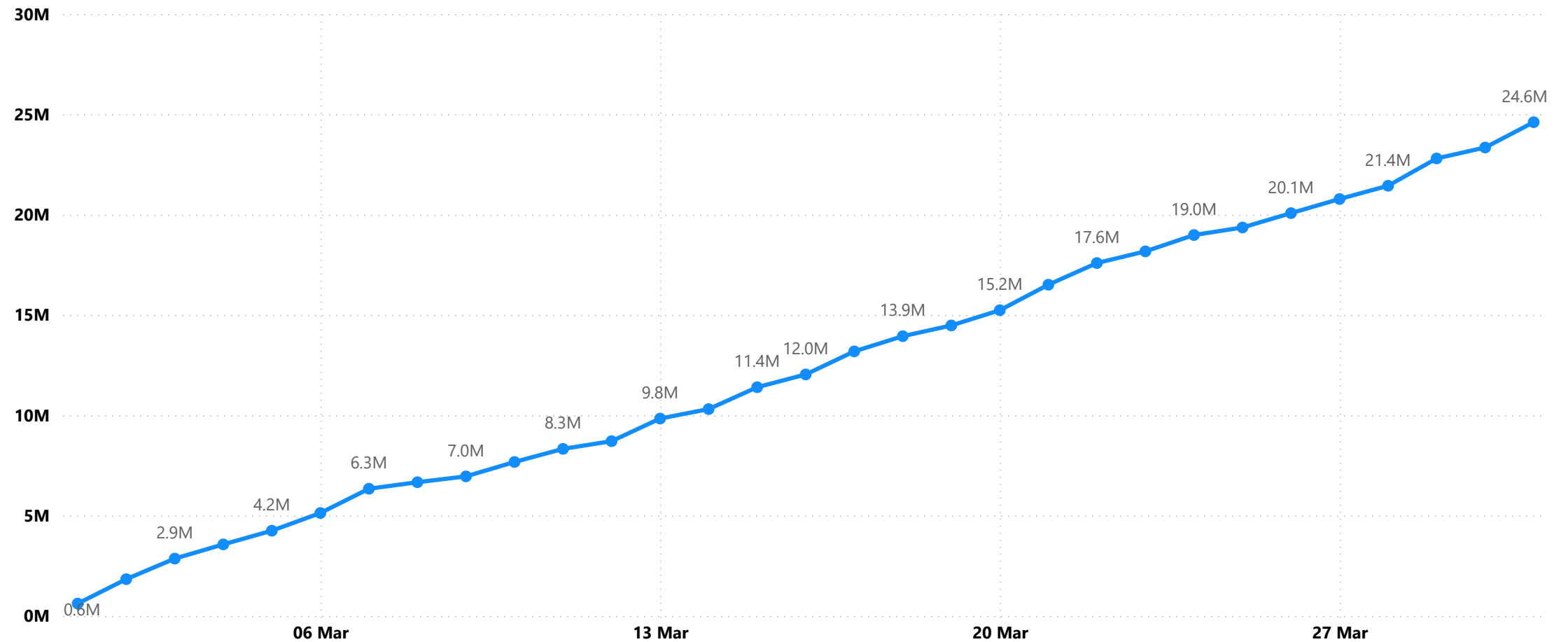
Septe...


October

Nove...

Decem...

### Mtd by Month





Mobile Sales  
Dashboard



Mobile Model

All

Payment Method

All

Year

2024

Main

mtd

January

Febru...

March

April

May

June

July

August

Septe...

October

Nove...

Dece...

T\_Sales

195M



Total\_Quantity

5K



Transactions

973



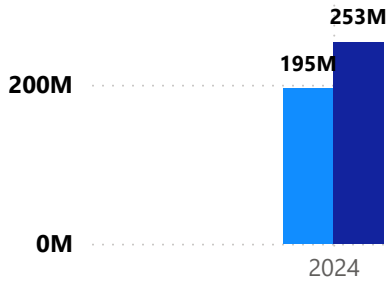
Avg\_Price

40.05K



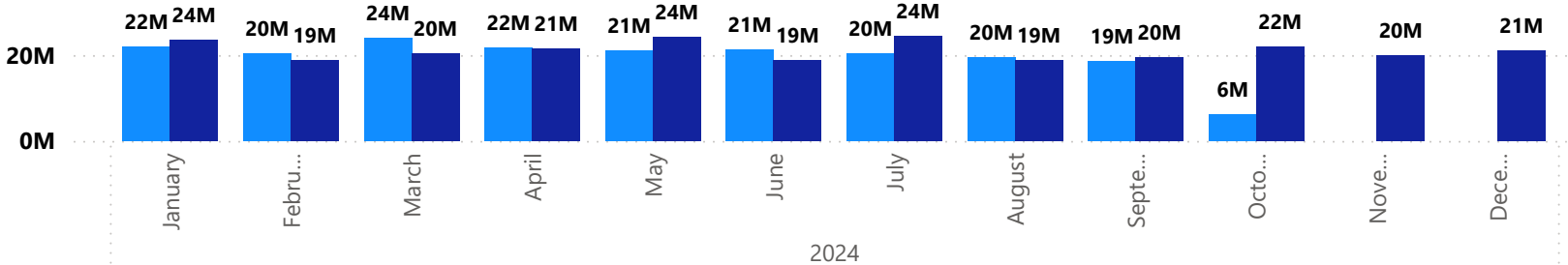
T\_Sales and sply by Year

T\_Sales sply



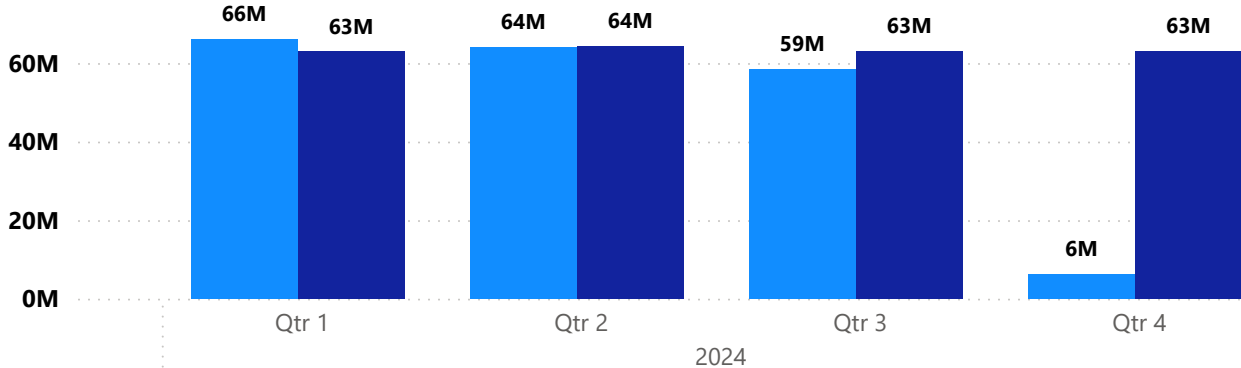
T\_Sales and sply by Month

T\_Sales sply



T\_Sales and sply by Quarter

T\_Sales sply



Year	Quarter	T_Sales	sply
2024	Qtr 1	66187436	62889301
2024	Qtr 2	64058249	64392563
2024	Qtr 3	58557474	62957202
2024	Qtr 4	6282249	63075154
Total		195085408	253314219