

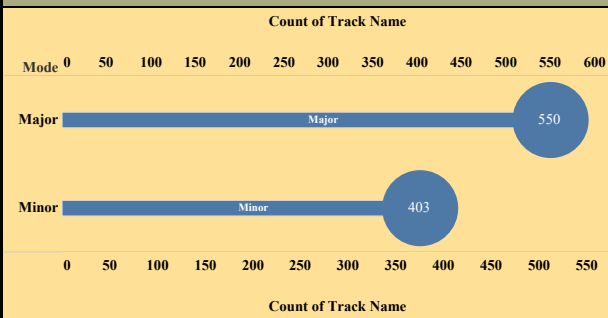


SPOTIFY ANALYSIS

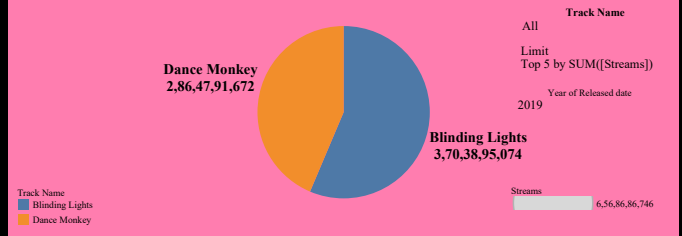
KPI

Artist Count	Avg. Streams	In Apple Playlists	In Spotify Playlists
1,483	514,137,425	64,625	4,955,719

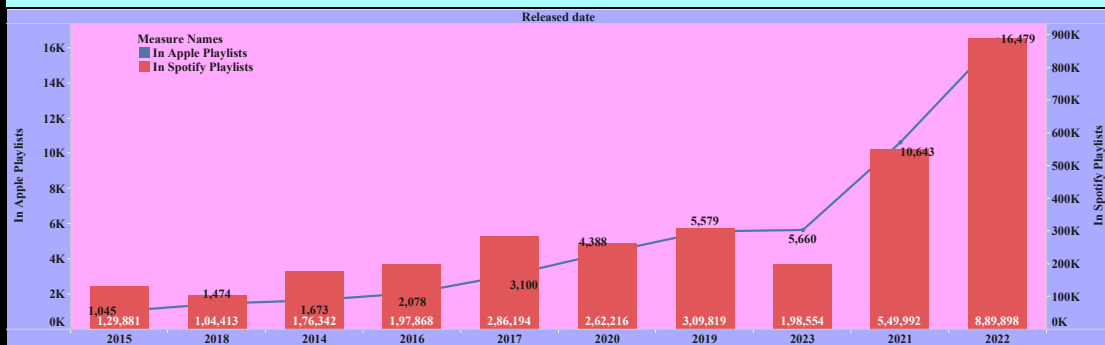
MODE BY TRACK



TOP 5 TRACKS



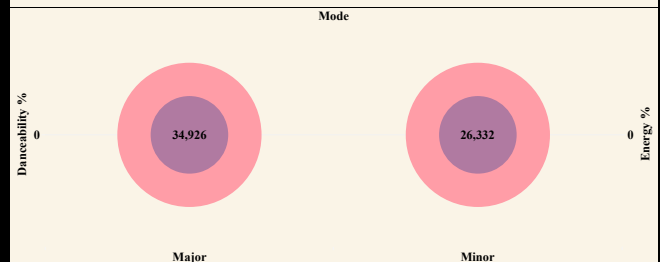
PLAYLIST BY YEAR



DATA ANALYSIS

Artist(S) Name	Acousticness %	Danceability %	Energy %	Liveness %	Speechiness %	Valence %
Adele	80	247	254	34	14	167
Arctic Monk.	33	225	243	48	15	187
Bad Bunny	434	1,428	1,268	345	187	1,011
Bruno Mars	152	248	243	62	17	183
BTS	58	537	552	173	79	501
Doja Cat	151	480	358	113	87	341
Ed Sheeran	260	527	583	147	45	462
Eminem	25	919	272	69	69	175
Harry Styles	728	1,043	1,001	243	91	918
Imagine Dr.	26	187	221	58	21	177
Lewis Capal.	168	162	175	56	13	136
Olivia Rodri.	373	359	354	143	70	269
SZA	865	1,101	1,001	376	188	873
Taylor Swift	948	2,032	1,931	524	251	1,209
The Weeknd	453	1,269	1,406	433	173	930
Grand Total	4,754	10,264	9,862	2,844	1,320	7,539

DANCE VS ENERGY



ARTIST BY GRADES

