

\$8,17,860

Sum of Sales

21,350

Number of Orders

49,574

Number of Pizza sold

4

of category

32

Type of Pizza

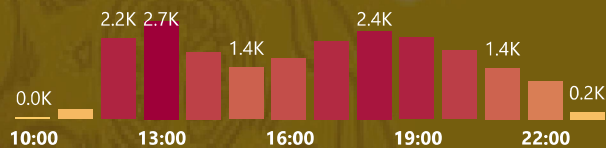
\$38.31

Avg Order Value

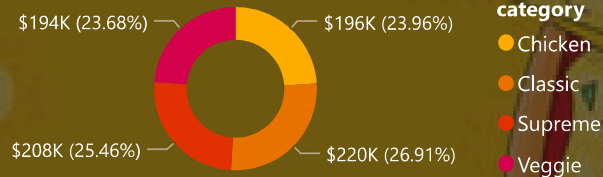
Name of Week	10:00	11:00	12:00	13:00	14:00	15:00	16:00	17:00	18:00	19:00	20:00	21:00	22:00	23:00	Total
Friday		48	344	458	302	179	228	278	383	387	327	287	243	74	3,538
Monday		57	379	393	225	167	229	273	326	267	224	139	105	10	2,794
Saturday		1	186	250	231	250	255	313	348	367	376	306	212	63	3,158
Sunday		2	195	234	242	233	227	301	338	302	233	181	126	10	2,624
Thursday	1	55	382	472	307	210	262	331	388	312	249	159	98	13	3,239
Tuesday	1	49	339	437	261	191	227	315	300	309	245	158	130	11	2,973
Wednesday		47	387	442	268	181	241	319	326	294	221	163	127	8	3,024
Total	2	259	2,212	2,686	1,836	1,411	1,669	2,130	2,409	2,238	1,875	1,393	1,041	189	21,350

Orders Every Hour

Count of Custom_Time 0.00K 2.69K




Sales per category




Top 3 | Basis Revenue

Pizza Name	Sum of Sales
The Barbecue Chicken Pizza	\$42,768
The Classic Deluxe Pizza	\$38,181
The Hawaiian Pizza	\$32,273
The Pepperoni Pizza	\$30,162
The Thai Chicken Pizza	\$43,434
Total	\$1,86,818

Quantity by size



Orders Every Session



Bottom 3 | Basis Revenue

Pizza Name	Sum of Sales
The Spinach Supreme Pizza	\$15,278
The Soppressata Pizza	\$16,426
The Mediterranean Pizza	\$15,361
The Calabrese Pizza	\$15,934
The Brie Carre Pizza	\$11,588
Total	\$74,587