

# Credit Card Analysis

Week No. ▼

All ▼

11M

Revenue

10M

Profit

10K

Total\_Customers

5809

Active\_Customers

Blue

Gold

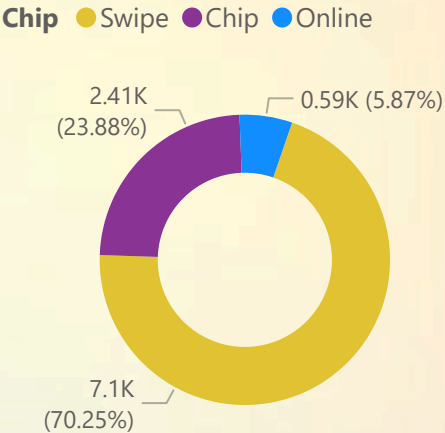
Platinum

Silver

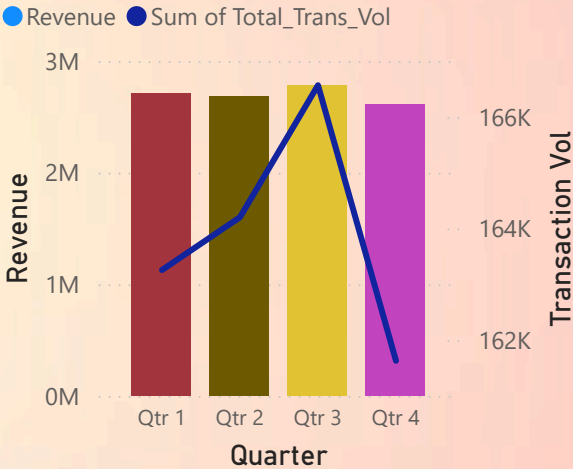
Weekly Profit

Week ... ▲	Profit	Current_we...	Previous>We...
1	1,81,987.32	1,81,987.32	
2	1,89,700.81	1,89,700.81	181987
3	2,05,776.80	2,05,776.80	189701
4	1,83,868.27	1,83,868.27	205777
5	1,96,927.97	1,96,927.97	183868
6	2,04,592.13	2,04,592.13	196928
Total	98,20,461.23	1,68,790.43	186313

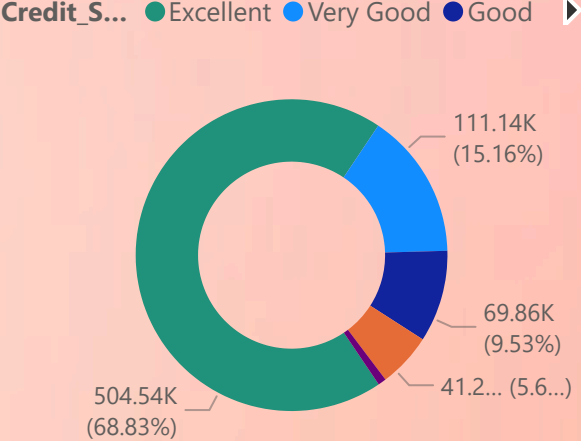
Chip Use



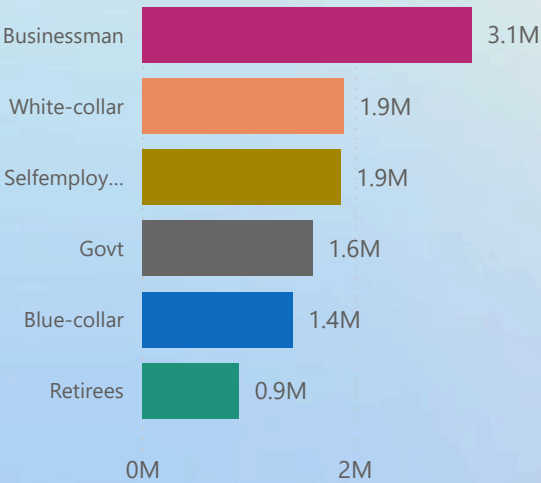
Revenue and Trans\_Vol by Quarter



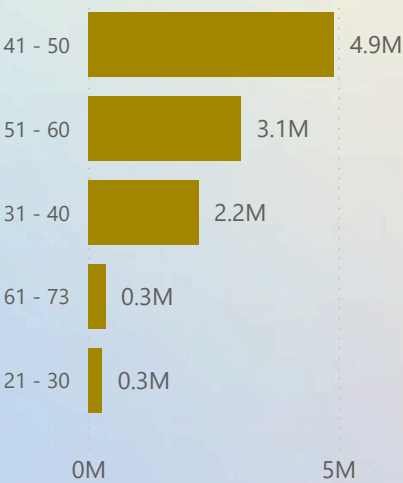
Avg\_Utilization\_Raio



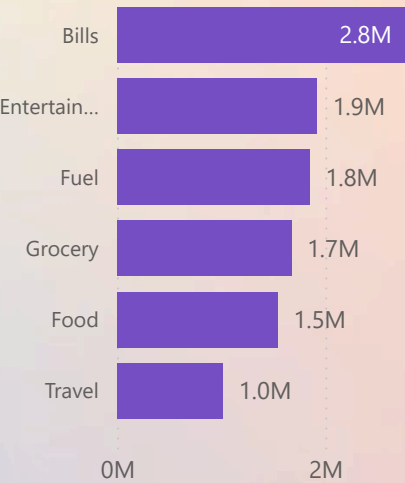
Revenue by Job



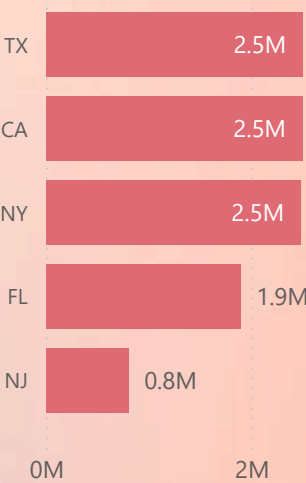
Revenue by Age



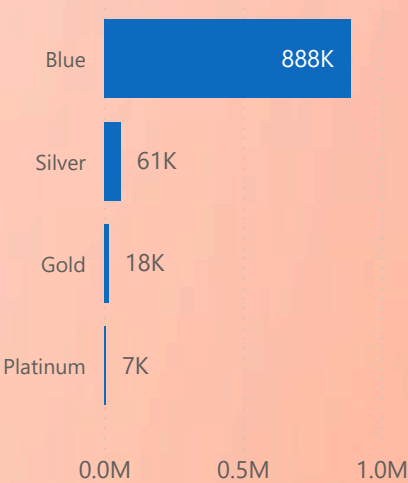
Revenue by Customer Expenditure



Revenue by States



Customer Acquisition Cost



# Credit Card Analysis

Week No. ▼

All ▼

## Gender

F
M

Client_Num	Sum of Total_Trans_Amt
717642633	17995
718140783	18484
801036033	17744
Total	54223

11M

Revenue

10M

Profit

10K

Total\_Customers

5809

Active\_Customers

Blue

Gold

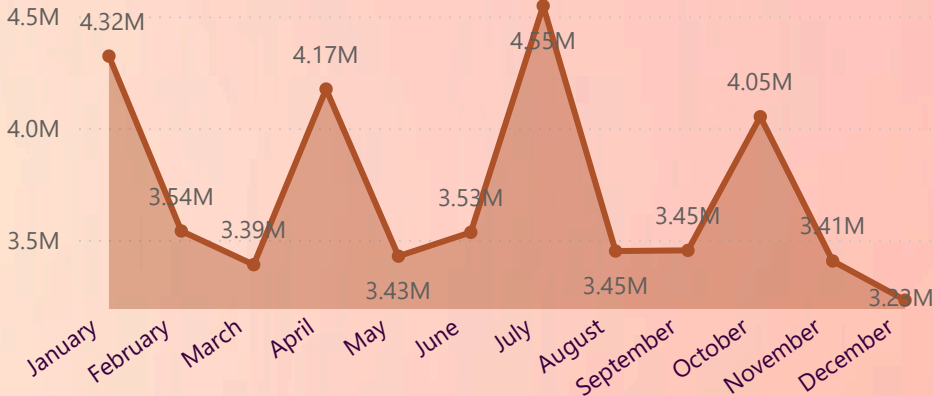
Platinum

Silver

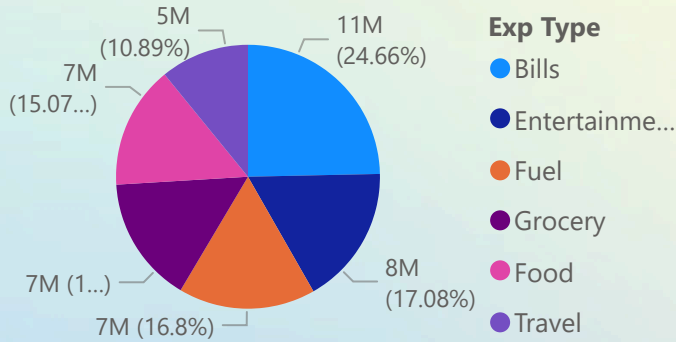
## Active Customers By Age Group

Customer_Age (groups)	Active_Customers
21 - 30	169
31 - 40	1254
41 - 50	2667
51 - 60	1482
61 - 73	237
Total	5809

## Transactions Amt by Month



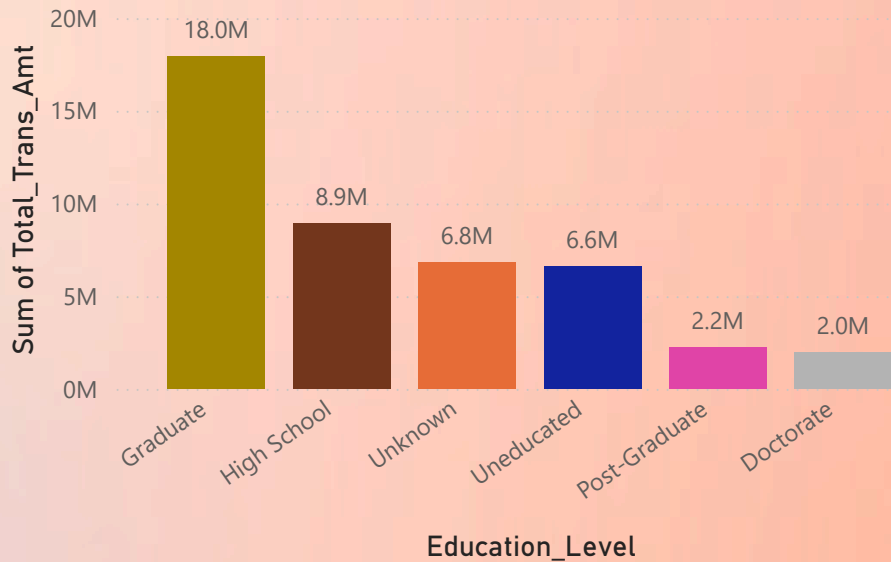
## Transactions On Expense Type



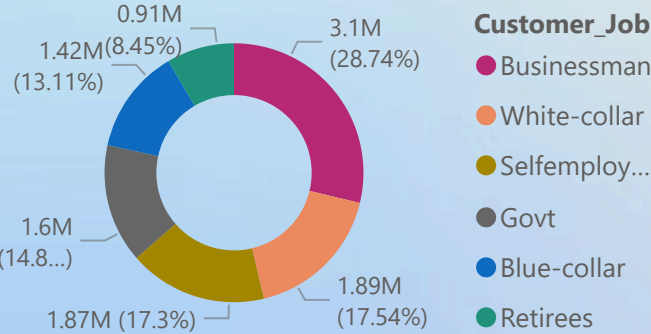
## Education Level

Doctorate	High School	Uneducated
Graduate	Post-Graduate	Unknown

## Total Amount Of Transaction By Education Level



## Revenue by Job



## Customer Satisfaction Score By Card Category

Cust_Satisfaction_Score	Blue	Gold	Platinum	Silver	Total
1	1053	35	16	69	1173
2	1632	30	6	124	1792
3	2816	48	32	172	3068
4	1903	42	7	147	2099
5	1810	33	6	127	1976
Total	9214	188	67	639	10108