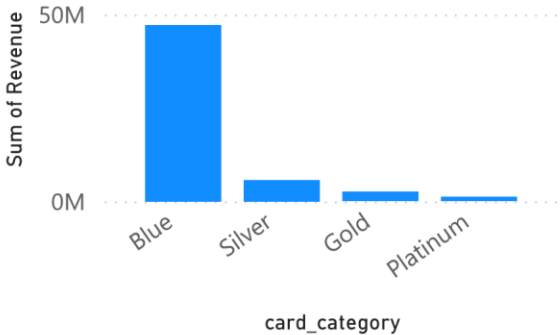


Sum of Revenue by card_category



Week_num2	PRE_WK_REVN	CUR_wk_rnv	WOW_RENV
53	933134	1201601	28.8%
52	1070439	933134	-12.8%
51	1026549	1070439	4.3%
50	980152	1026549	4.7%
49	1008777	980152	-2.8%

CREDIT CARD WEEKLY REPORT DASHBOARD

57M

Sum of Revenue

7.98M

Sum of interest_...

46M

Sum of total_tra...

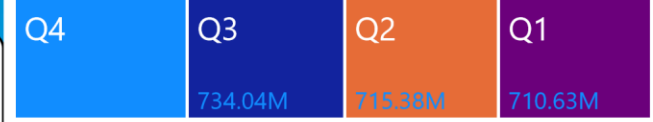
667K

Sum of total_trans...

card_category	Sum of Revenue	Sum of total_trans_amt	Sum of interest_earned
Blue	47188612	37840749	66,14,172.62
Gold	2533682	2091362	3,84,755.16
Platinum	1135608	953314	1,61,629.05
Silver	5659109	4647596	8,21,922.98
Total	56517011	45533021	79,82,479.81

Average of client_num by qtr

Quarter ● Q4 ● Q3 ● Q2 ● Q1



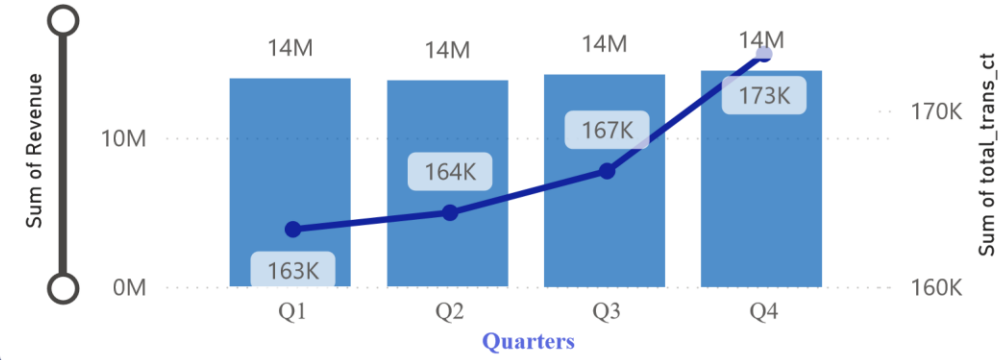
week_start_date

All

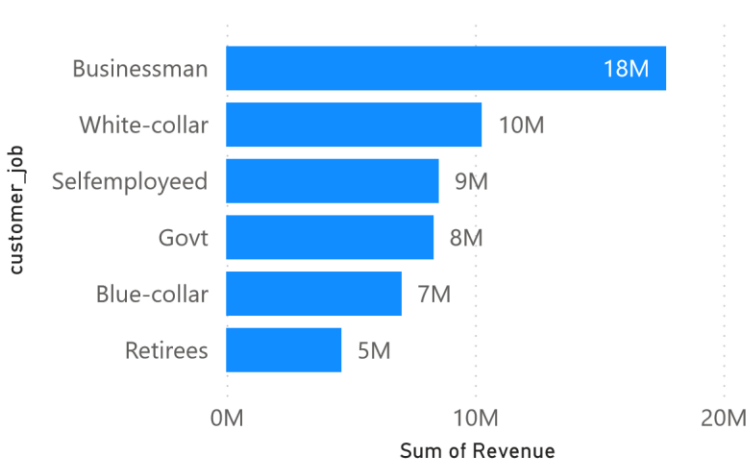
Sum of avg_utilization_ratio by gender



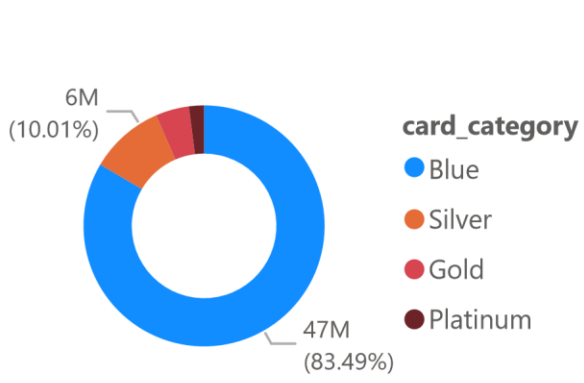
Sum of Revenue and Sum of total_trans_ct by qtr



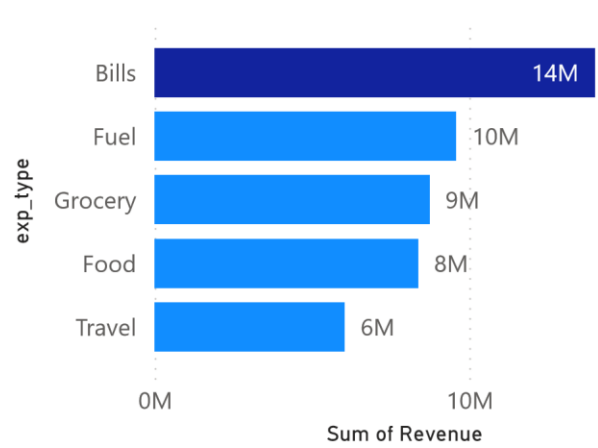
Sum of Revenue by customer_job



Sum of Revenue by card_category



Sum of Revenue by exp_type



Sum of Revenue by education_level

