

ATLIQO's Telecom Function: Executive Management

Month
dropdown

All

Revenue of Atliquo

31.87bn

Average revenue

0.27bn

ARPU

24K

Active users

161.72M

Inactive users

12.59M

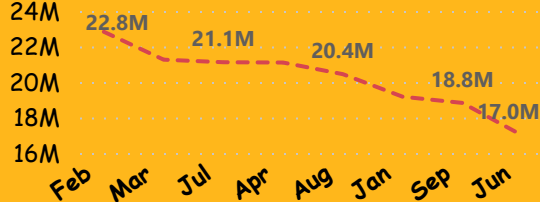
Market share

10.09%

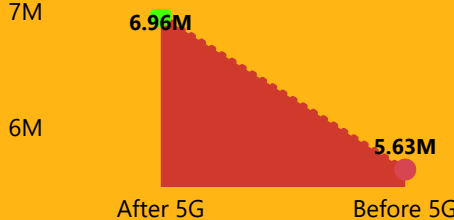
TMV city score

83.04K


Total active users/month



Inactive users/5G



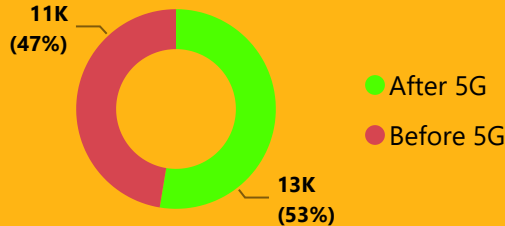
Revenue/month



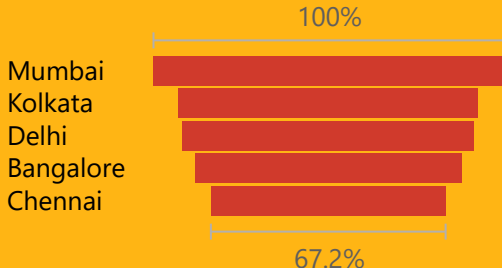
Top plans




Active users/5G




Top 5 Plan revenue cities



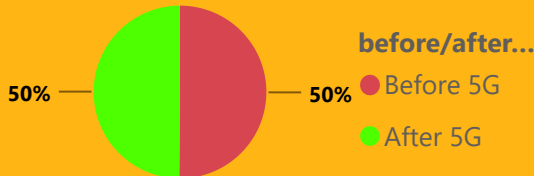
Plan revenue/month



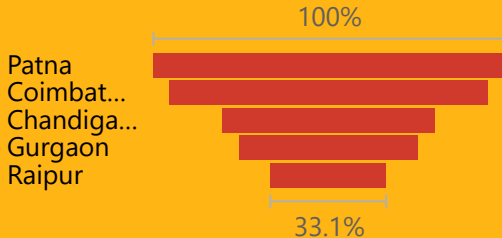
Plans to be focused



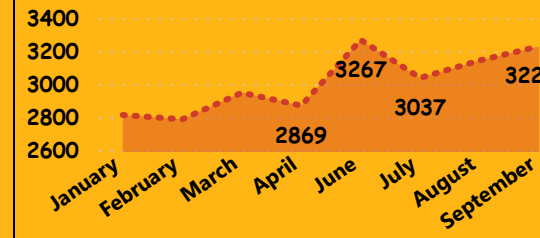
Total revenue/5G



Bottom 5 Plan revenue cities



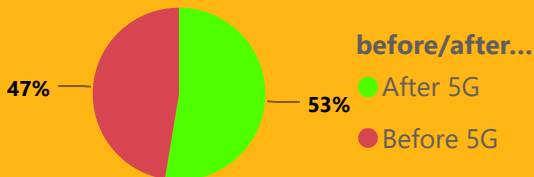
ARPU/month



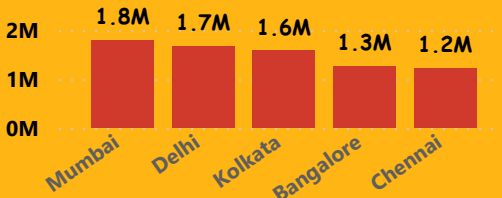
Quarter Sum of Atliquo revenue in crores

Qtr 3	12,32,10,00,000.00
Qtr 1	11,90,51,00,000.00
Qtr 2	7,64,75,00,000.00

ARPU/5G



Inactive users/cities



Smart Narrative

At 22828000, Feb had the highest Sum of Active user in lakhs and was 34.33% higher than Jun, which had the lowest Sum of Active user in lakhs at 16994000.

After 5G accounted for 55.26% of Sum

Quarter Sum of Plan revenue in crores

Qtr 2	4,60,58,00,000.00
Qtr 1	6,62,51,00,000.00
Qtr 3	8,27,66,00,000.00