

# Total Crime Ratio of Highest 15 Cities

(descending by highest ratio)

Sunday, May 14, 2017 10:35:19 PM 1

Obs	State	City	Year	Population	Violent Crime	Murder	Rape	Assault	Property Crime	Arson	Theft	Stealing	Total Crime	Total Ratio
1	UTAH	SALT LAKE	2015	192368	734	3	123	397	8341	20	7346	1206	18170	9445.44
2	WASHING	SPOKANE	2014	211025	582	5	52	296	9004	28	7379	1854	19200	9098.45
3	MISSOUR	SPRINGFIEL	2014	165280	1063	7	128	716	5961	30	5026	1147	14078	8517.67
4	UTAH	SALT LAKE	2014	192368	666	1	113	359	7355	46	6625	923	16088	8363.14
5	MISSOUR	SPRINGFIEL	2014	165280	942	5	136	620	5719	29	4855	1045	13351	8077.81
6	MISSOUR	ST. LOUIS	2014	318574	2806	92	127	1755	9608	79	7661	2779	24907	7818.28
7	ALABAMA	BIRMINGHAM	2014	212115	1619	23	83	1059	6596	76	4880	2170	16506	7781.63
8	WASHING	SPOKANE	2015	211025	538	5	51	312	7592	24	6192	1570	16284	7716.62
9	ALABAMA	BIRMINGHAM	2015	212115	1756	30	77	1142	6246	0	4800	1953	16004	7544.96
10	COLORAD	PUEBLO	2014	108591	415	4	60	263	3651	20	2737	1002	8152	7507.07
11	TENNESS	KNOXVILLE	2014	184362	789	7	63	525	5993	6	5011	1176	13570	7360.52
12	TENNESS	CHATTANOOG	2014	174449	883	17	60	624	5503	6	4512	1173	12778	7324.78
13	TENNESS	MEMPHIS	2014	654922	5633	65	269	3746	18200	151	13052	6701	47817	7301.17
14	FLORIDA	ORLANDO	2014	259675	1136	12	80	765	8311	25	6510	2080	18919	7285.65
15	CALIFOR	SAN FRANCI	2015	850294	3453	24	174	1356	27001	160	24348	4552	61068	7181.99

# Summary of All Crime Types Year 2014 and 2015

Sunday, May 14, 2017 10:35:19 PM 2

## The MEANS Procedure

Variable	Sum
Violent_crime	160884.00
Murder	1799.00
Rape	12650.00
Assault	91420.00
Property_crime	1031766.00
Robbing	247874.00
Theft	838907.00
Arson	6527.00

# Summary of crimes in Cities by States

Sunday, May 14, 2017 10:35:19 PM 3

## The MEANS Procedure

Analysis Variable : Total_Crime		
State	City	Sum
CALIFORNIA	ANAHEIM	20787.00
	ANTIOCH	9777.00
	BAKERSFIELD	34601.00
	BERKELEY	11510.00
	BURBANK	5383.00
	CARLSBAD	4229.00
	CHULA VISTA	10361.00
	CONCORD	10588.00
	CORONA	7433.00
	COSTA MESA	8688.00
	DALY CITY	4036.00
	DOWNEY	6206.00
	EL CAJON	5294.00
	EL MONTE	4991.00
	ELK GROVE	7160.00
	ESCONDIDO	7575.00
	FAIRFIELD	8250.00
	FONTANA	9467.00
	FREMONT	9066.00
	FULLERTON	7852.00
	GARDEN GROV	8458.00
	GLENDALE	6906.00
	HAYWARD	10625.00
	HUNTINGTON	9775.00
	INGLEWOOD	6700.00
	IRVINE	7115.00
	LANCASTER	8661.00
	LONG BEACH	30760.00
	LOS ANGELES	210471.00
	MODESTO	22801.00
	MORENO VALL	13530.00
	MURRIETA	3569.00
	NORWALK	4614.00

# Summary of crimes in Cities by States

Sunday, May 14, 2017 10:35:19 PM 4

## The MEANS Procedure

Analysis Variable : Total_Crime		
State	City	Sum
CALIFORNIA	OCEANSIDE	9490.00
	ONTARIO	10517.00
	ORANGE	5604.00
	OXNARD	14379.00
	PALMDALE	7886.00
	PASADENA	8236.00
	POMONA	10673.00
	RANCHO CUCA	8013.00
	RIALTO	5092.00
	RIVERSIDE	21934.00
	ROSEVILLE	6721.00
	SACRAMENTO	38051.00
	SALINAS	12360.00
	SAN BERNARD	23875.00
	SAN DIEGO	66052.00
	SAN FRANCIS	110403.00
	SAN JOSE	56321.00
	SAN MATEO	4399.00
	SANTA ANA	15632.00
	SANTA CLARA	7326.00
	SANTA MARIA	7106.00
	SANTA ROSA	10123.00
	SIMI VALLEY	3431.00
	STOCKTON	34314.00
	SUNNYVALE	5079.00
	TEMECULA	5838.00
	THOUSAND OA	3523.00
	TORRANCE	5611.00
	VALLEJO	11737.00
	VENTURA	8336.00
	VICTORVILLE	9371.00
	VISALIA	8914.00
	WEST COVINA	6158.00

# Summary of crimes in Cities by States

Sunday, May 14, 2017 10:35:19 PM 5

## The MEANS Procedure

Analysis Variable : Total_Crime		
State	City	Sum
MISSOURI	COLUMBIA	7909.00
	INDEPENDENC	13110.00
	KANSAS CITY	52688.00
	SPRINGFIELD	27429.00
	ST. LOUIS	46793.00
TEXAS	ABILENE	11778.00
	AMARILLO	20388.00
	ARLINGTON	30164.00
	BEAUMONT	12323.00
	BROWNSVILLE	15648.00
	CARROLLTON	5723.00
	COLLEGE STA	4942.00
	CORPUS CHRI	29139.00
	DALLAS	103916.00
	DENTON	6182.00
	EL PASO	32434.00
	FORT WORTH	70158.00
	FRISCO	4847.00
	GRAND PRAIR	9873.00
	HOUSTON	245097.00
	IRVING	13109.00
	LAREDO	20852.00
	LEWISVILLE	5161.00
	LUBBOCK	25853.00
	MCKINNEY	5704.00
	MESQUITE	11933.00
	ODESSA	10634.00
	PASADENA	10436.00
	PEARLAND	4339.00
	PLANO	11077.00
	RICHARDSON	4919.00
	ROUND ROCK	4449.00
	SAN ANTONIO	162662.00

# Summary of crimes in Cities by States

Sunday, May 14, 2017 10:35:19 PM 6

## The MEANS Procedure

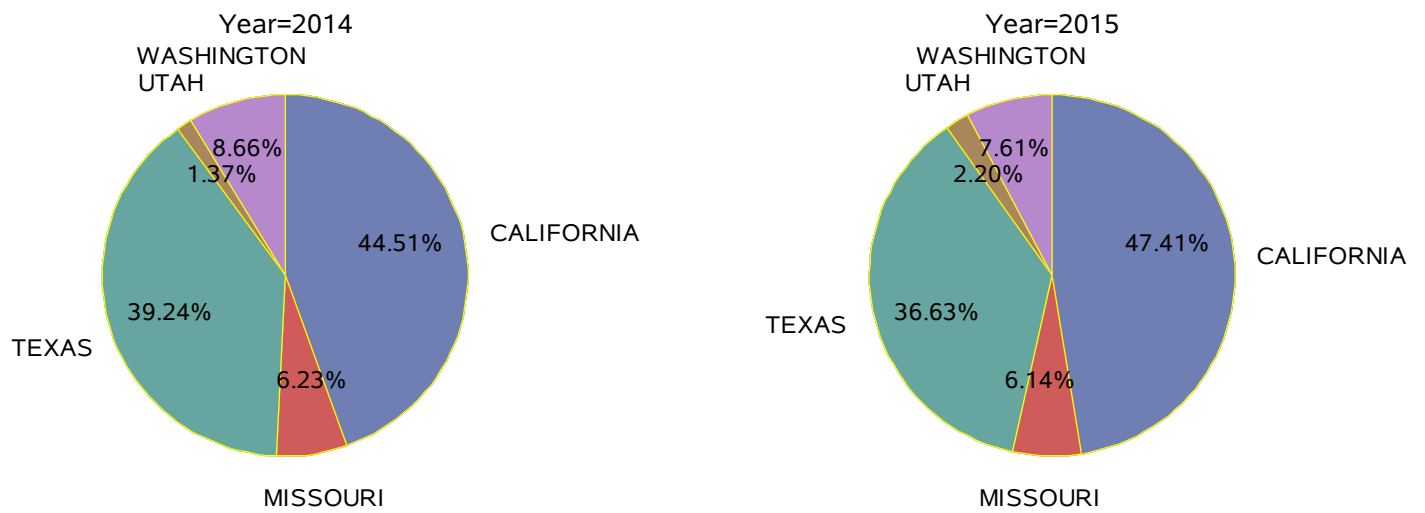
Analysis Variable : Total_Crime		
State	City	Sum
TEXAS	TYLER	4206.00
	WICHITA FAL	8982.00
UTAH	PROVO	2311.00
	SALT LAKE C	34258.00
	WEST VALLEY	6261.00
WASHINGTON	BELLEVUE	8956.00
	EVERETT	13889.00
	KENT	12453.00
	SEATTLE	84684.00
	SPOKANE	35484.00
	TACOMA	27299.00
	VANCOUVER	11631.00

# Average Mean for Murder Cases in selected states

Sunday, May 14, 2017 10:35:19 PM 7

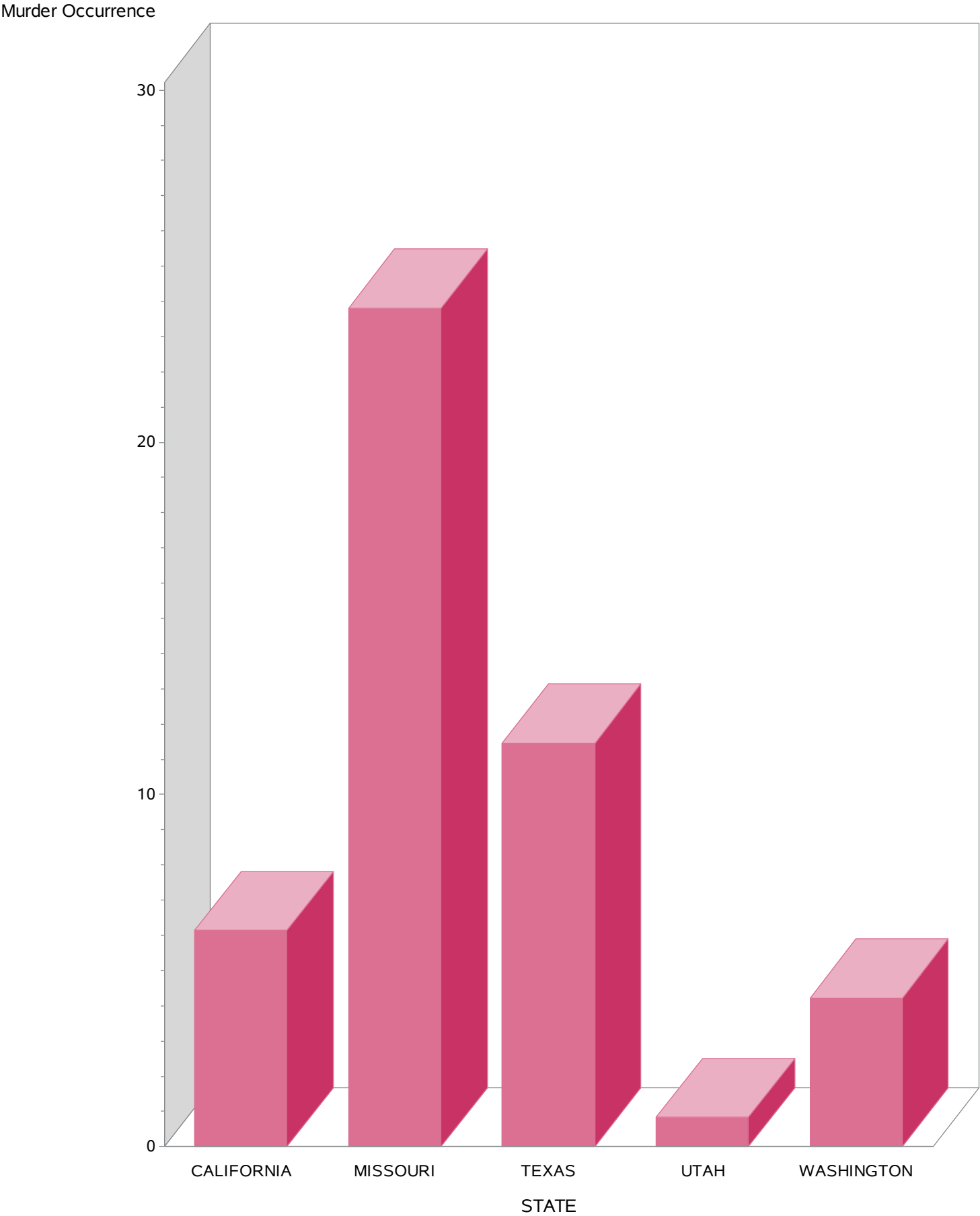
	Year		All
	2014	2015	
	Murder	Murder	
	Mean	Mean	
State			
CALIFORNIA	6.23	6.05	6.14
MISSOURI	20.20	27.40	23.80
TEXAS	10.13	12.77	11.45
UTAH	0.33	1.33	0.83
WASHINGTON	4.57	3.86	4.21

## Summary of Crime Occurrence by States (comparison for both year)



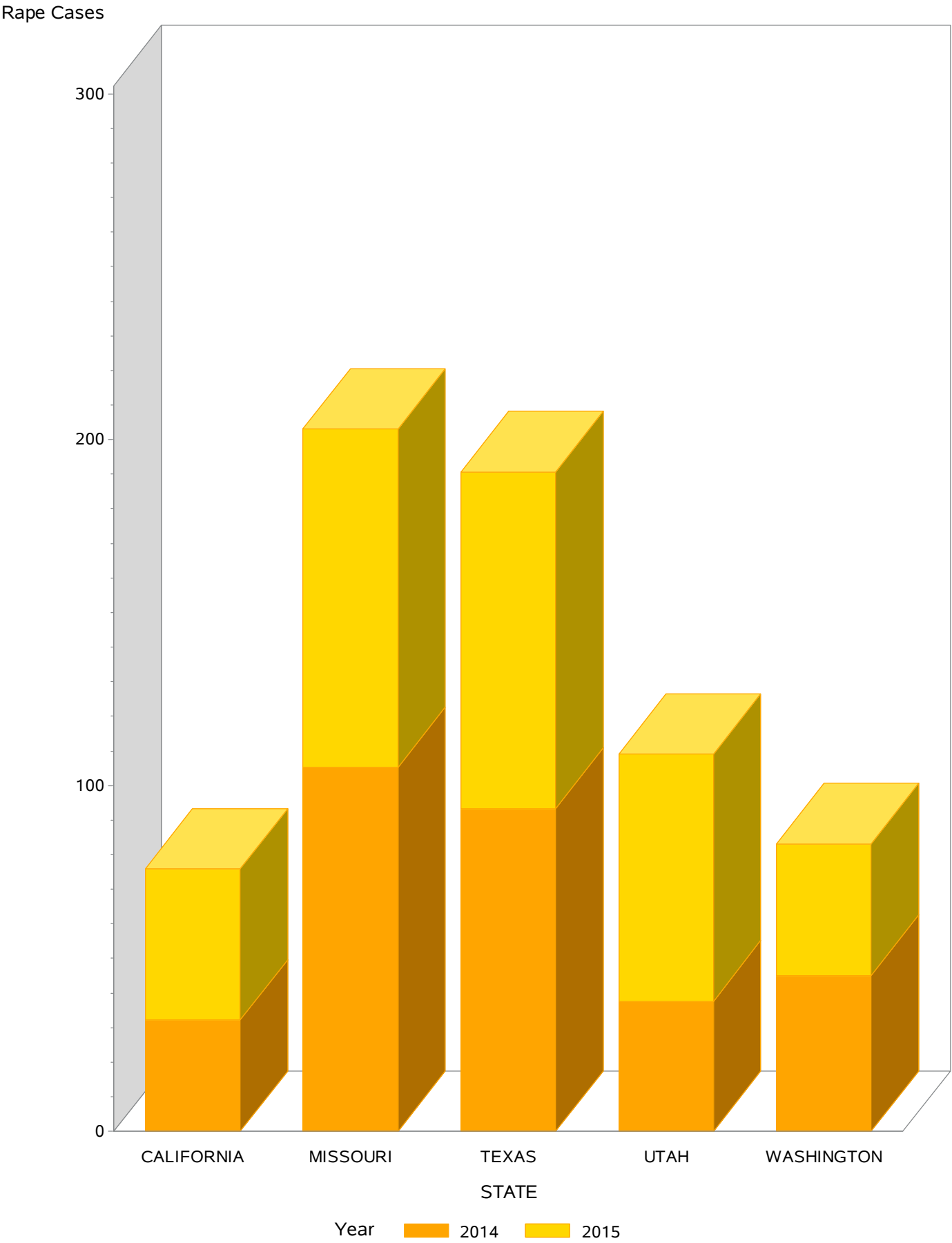


Average Mean of Murder by States  
Jan14 - Jun15

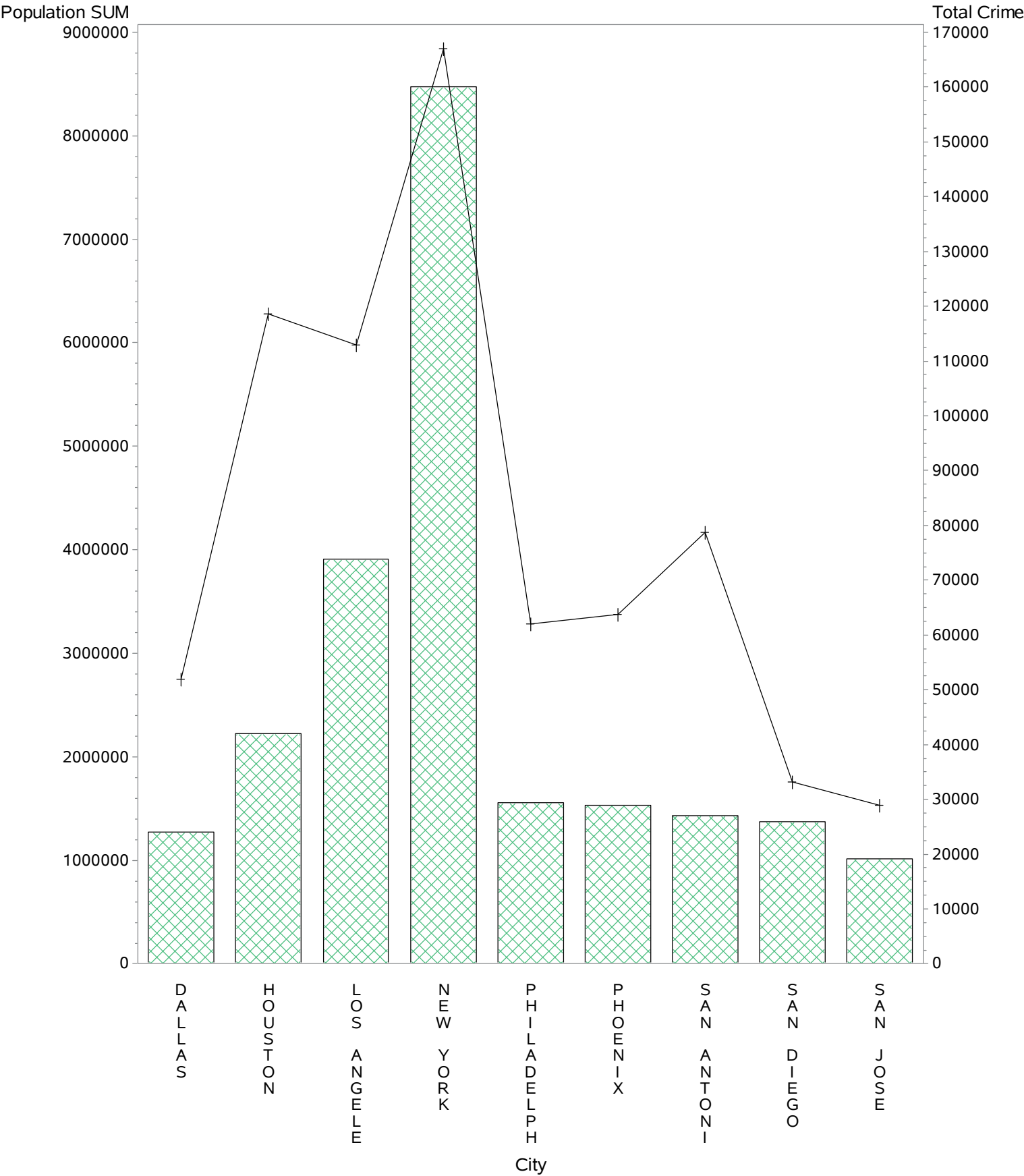


Uniform Crime Reports (UCR) of FBI

Average Mean of Rape Cases by States  
Jan14 - Jun15



To analyze highly populated cities (more than 1 million)  
and their crime rates



Bar = State, Plot = Total Crime

To analyze highly populated states (more than 1 million)  
and their crime rates

