

Sample Superstore Profit Report

State

- ☐ Alabama
- ☐ Arizona
- ☐ Arkansas
- ☐ California
- ☐ Colorado
- ☐ Connecticut
- ☐ Delaware
- ☐ District of Col...
- ☐ Florida
- ☐ Georgia
- ☐ Idaho
- ☐ Illinois
- ☐ Indiana
- ☐ Iowa
- ☐ Kansas
- ☐ Kentucky
- ☐ Louisiana
- ☐ Maine
- ☐ Maryland
- ☐ Massachusetts
- ☐ Michigan
- ☐ Minnesota
- ☐ Mississippi
- ☐ Missouri

2.30M

Sales

38K

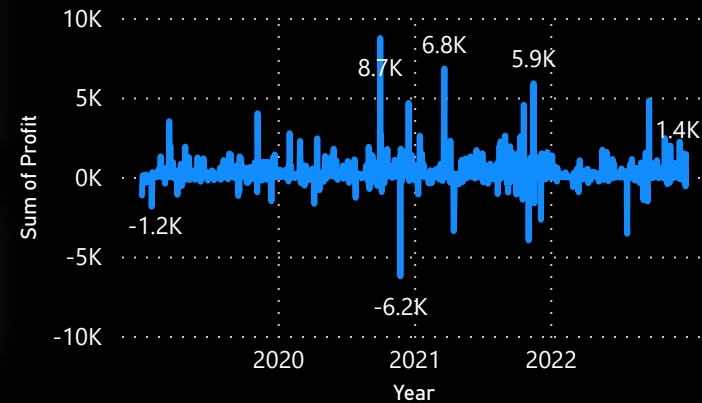
Sum of Quantity

286.40K

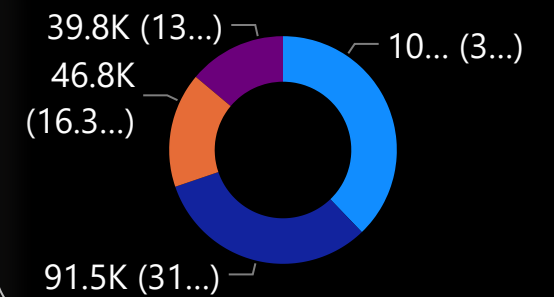
Profit

Sub-Category	Central	East	South	West	Total
Accessories	33,956.08	45,033.37	27,196.76	61,194.11	1,67,300.32
Appliances	23,513.22	34,188.47	19,525.33	30,121.44	1,07,348.46
Art	5,765.34	7,485.76	4,655.62	9,204.79	27,111.51
Binders	56,923.28	53,498.00	37,030.34	55,534.63	2,02,986.25
Bookcases	24,157.18	43,819.33	10,637.40	36,266.08	1,14,872.99
Chairs	85,230.65	96,260.68	44,444.51	1,01,781.33	3,27,722.17
Total	5,01,073.10	6,78,694.14	3,89,421.17	7,28,012.45	22,97,201.86

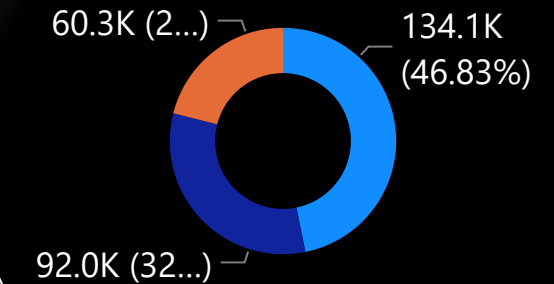
Sum of Profit by Year, Quarter, Month and Day



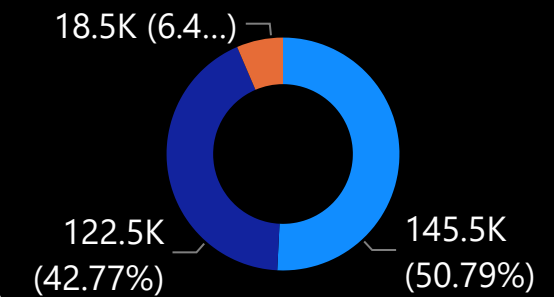
Profit by Region



Profit by Customer Segment



Profit by Product Category



Profit by Product Sub-Category

