



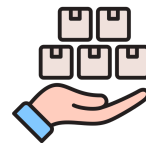
Total\_Sales

769M



Total\_Quantity

19K



Transactions

4K



AVG\_SALES

40K



Mobile Model

All

Payment Method

All

Brand

All

Day Name

All

January

February

March

April

May

June

July

August

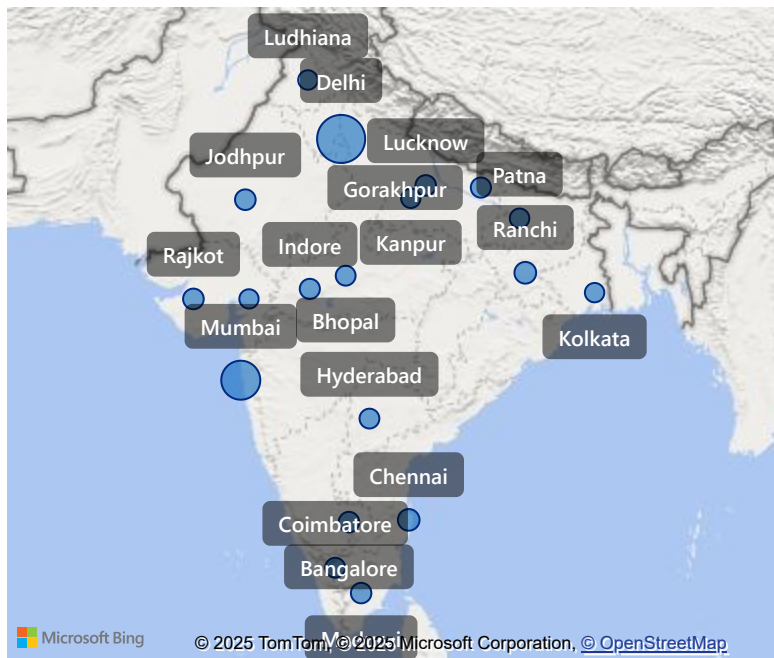
September

October

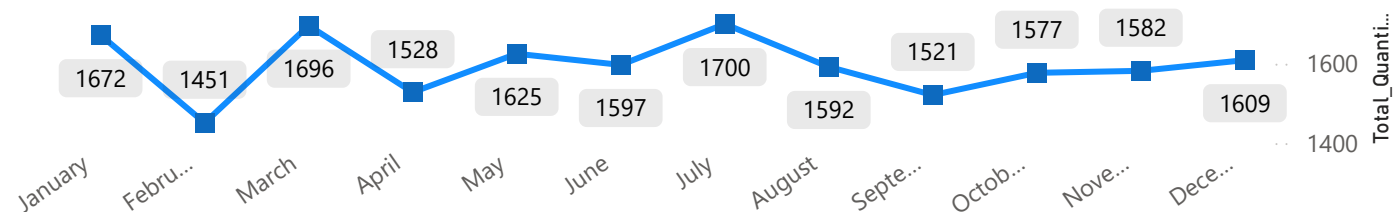
November

December

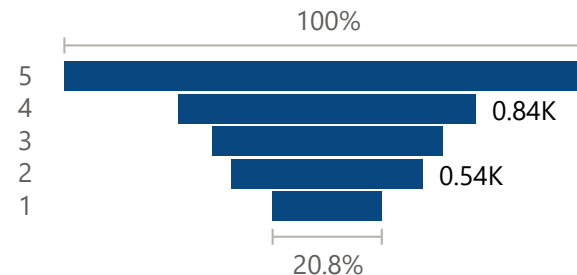
Total\_Sales by City



Total\_Quantity by Month



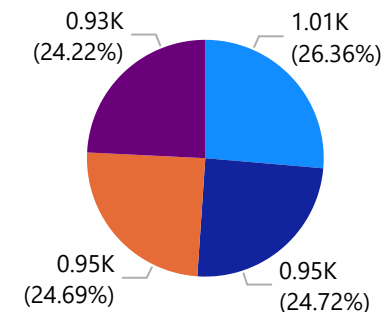
Count of Customer Ratings by Customer Ratings



Count of Transaction ID by Payment Method

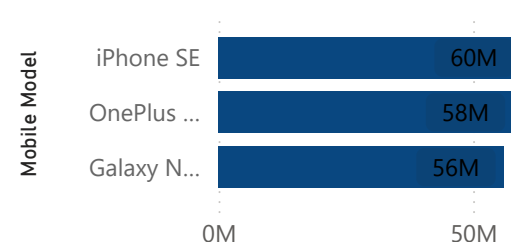
Payment Method

- UPI
- Debit Card
- Credit Card
- Cash



Brand	Total_Sales	Total_Quantity	Transactions
Apple	161615730	3932	783
OnePlus	153719439	3830	768
Samsung	160038055	3923	775
Vivo	150078428	3801	766
Xiaomi	143753337	3664	743
Total	769204988	19150	3835

Total\_Sales by Mobile Model



Total\_Sales by Day Name

