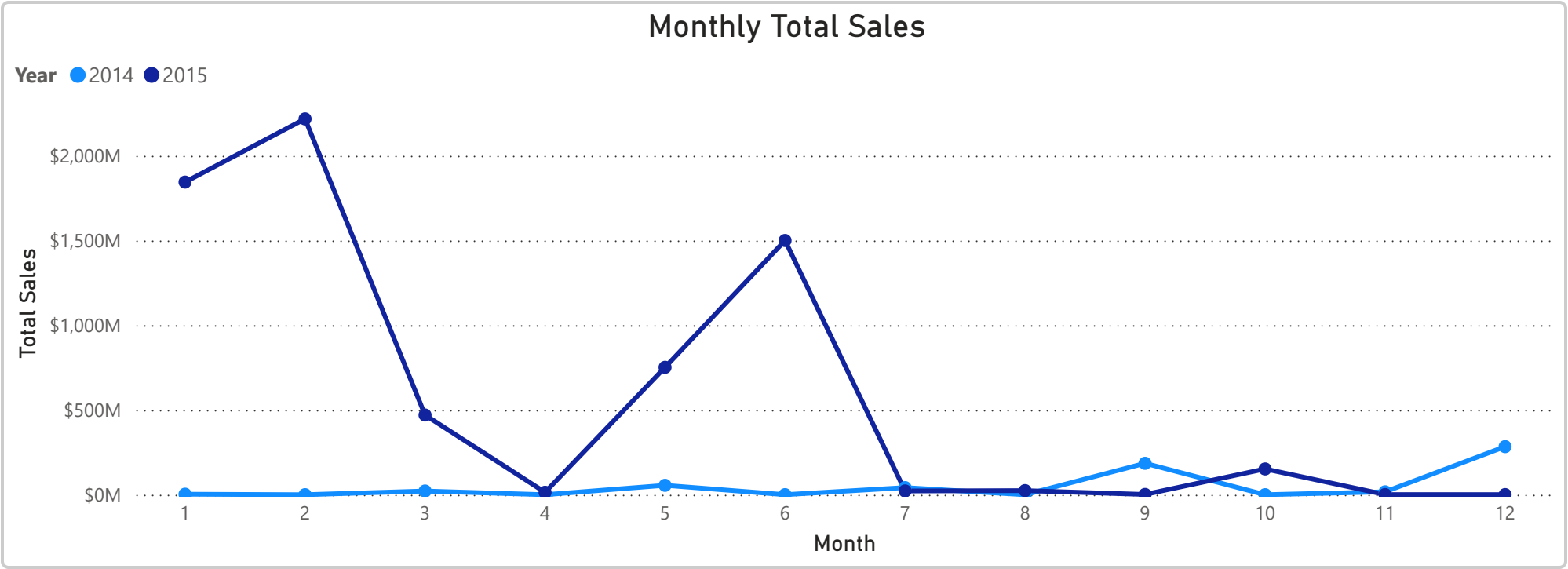


Year	Sum of Sale Price
☐ 2014	\$607,649,230
1	\$2,936,525
2	\$10,500
3	\$21,622,600
4	\$19,850
5	\$55,289,169
6	\$224,700
7	\$41,800,094
8	\$450
9	\$185,192,633
10	\$23,000
11	\$16,968,858
12	\$283,560,851
☐ 2015	\$6,998,363,057
1	\$1,844,393,042
2	\$2,217,361,427
3	\$470,194,929
4	\$14,009,705
5	\$751,610,068
6	\$1,499,881,215
7	\$22,069,764
8	\$24,083,225
9	\$1,490,900
10	\$151,910,344
11	\$790,050
12	\$568,388
Total	\$7,606,012,287



Total Sales

\$7.6bn✓

Growth: 1051.7%
2015



Total Vehicles Sold

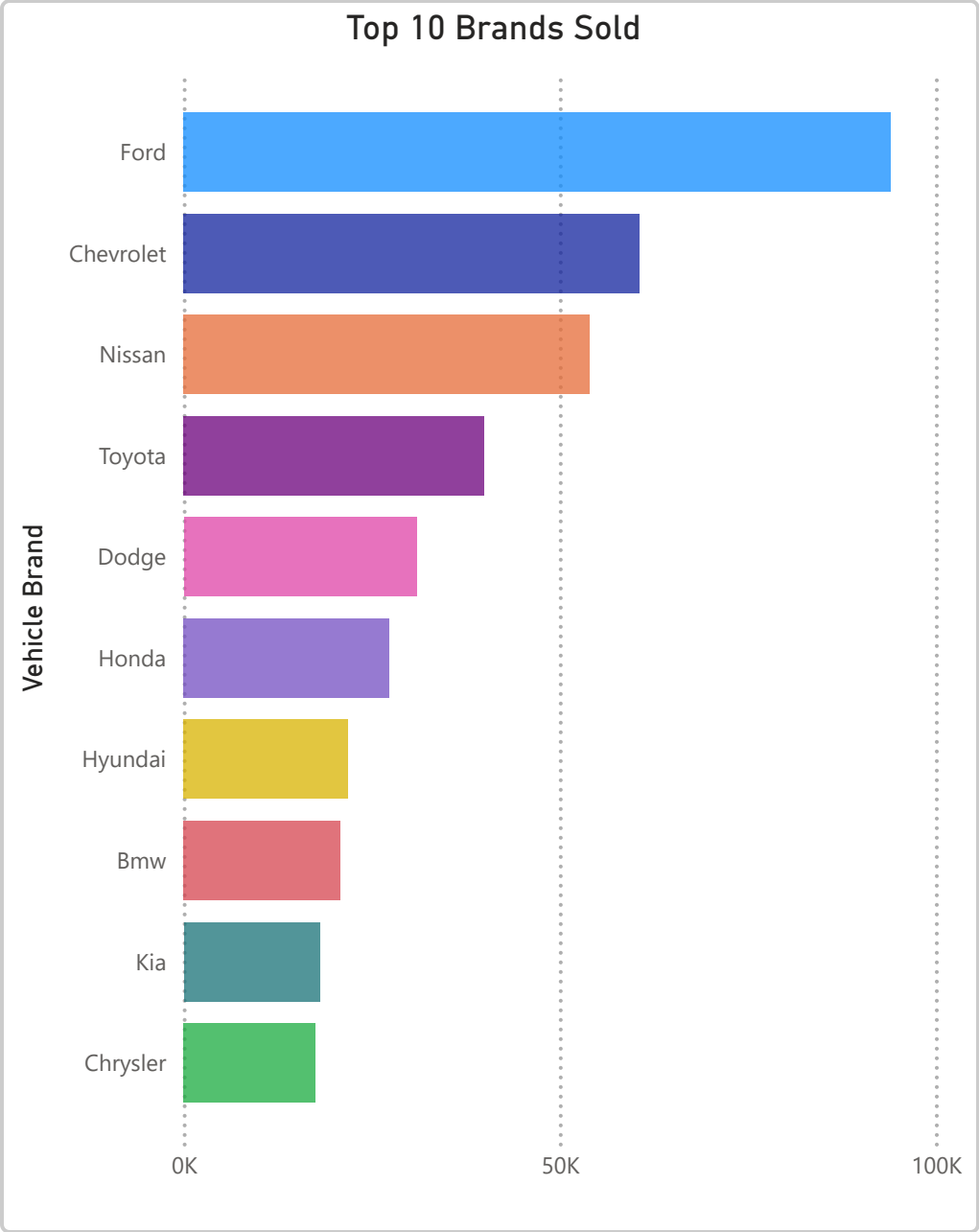
558,799[✓]

Growth: 1052%

Manufacturer

All

Manufacturer	Sum of Units Sold	Sales YoY Growth
+ Ford	94000	1458.25%
+ Chevrolet	60588	1111.39%
+ Nissan	54017	1195.05%
+ Toyota	39966	999.05%
+ Dodge	30955	1233.86%
+ Honda	27351	775.96%
+ Hyundai	21832	1013.15%
+ Bmw	20793	984.54%
+ Kia	18082	1302.58%
+ Chrysler	17483	1453.54%
+ Mercedes-Benz	17213	943.40%
+ Jeep	15483	1202.81%
+ Infiniti	15305	1137.93%
+ Volkswagen	12603	1351.28%
+ Lexus	11980	1126.45%
+ Gmc	10638	1233.18%
+ Other	10301	35787.36%
+ Mazda	8509	828.23%
+ Cadillac	7629	931.66%
- Acura	5926	778.09%
2015	5200	
2014	726	0.00%
+ Audi	5877	1119.10%
+ Lincoln	5786	1704.79%
+ Buick	5121	1188.92%
+ Subaru	5103	1427.61%
+ Ram	4574	1495.92%
+ Pontiac	4524	691.81%
+ Mitsubishi	4257	795.59%
+ Volvo	3788	1164.16%
+ Mini	3224	1079.14%
- Saturn	2844	502.00%
Total	558799	1151.71%





Average Vehicle Price

\$13.86K

State

All

State	Average of Sale Price
AB	\$11,172.0366
AL	\$9,142.3077
AZ	\$11,545.8204
CA	\$14,505.9028
CO	\$15,877.7987
FL	\$13,877.4436
GA	\$12,918.7745
HI	\$12,190.8246
IL	\$14,792.1469
IN	\$10,715.5723
LA	\$10,521.6171
MA	\$6,726.7425
MD	\$7,409.754
MI	\$14,886.218
MN	\$13,708.186
MO	\$14,466.1923
MS	\$11,244.1302
NC	\$8,660.9564
NE	\$12,572.9566
NJ	\$13,609.1042
NM	\$6,291.8129
NS	\$10,213.1148
NV	\$15,097.772
NY	\$11,374.5368
OH	\$14,406.6192
OK	\$6,918.0556
ON	\$17,812.6235
OR	\$11,558.4848
PA	\$15,876.3834
Total	\$13,611.3563

Average of Sale Price by State



Car Sales in USA between 2014 & 2015

Total Sales

\$7.6bn✓
Growth: 1051.7%
2015

Total Vehicles Sold

558,799✓
Growth: 1052%

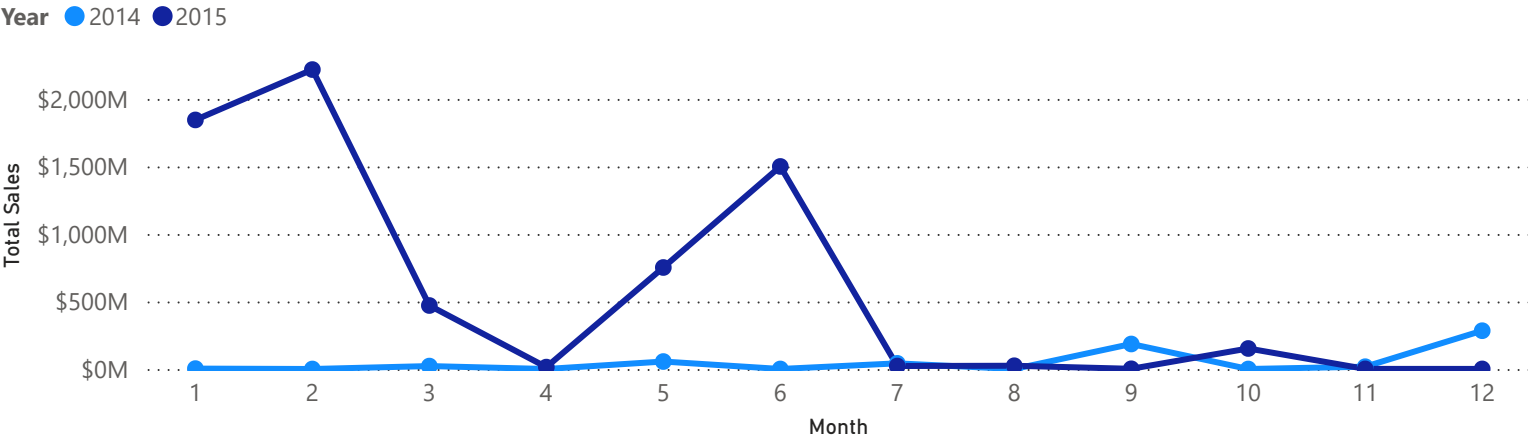
Average Vehicle Price

\$13.86K

Average Vehicle Price by State



Monthly Total Sales



Top 10 Brands Sold

