

blinkit

india's most trusted App

Outlet Loca...

All

Outlet Size

All

Item Type

All

\$141

AVERAGE SALES



\$1.2M

TOTAL SALES



8523

NO OF ITEMS

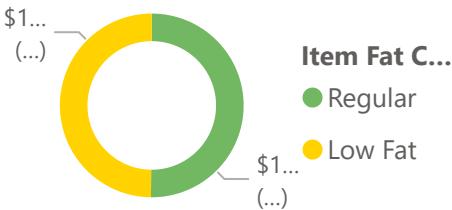


3.9

AVERAGE RATING



Fat Content



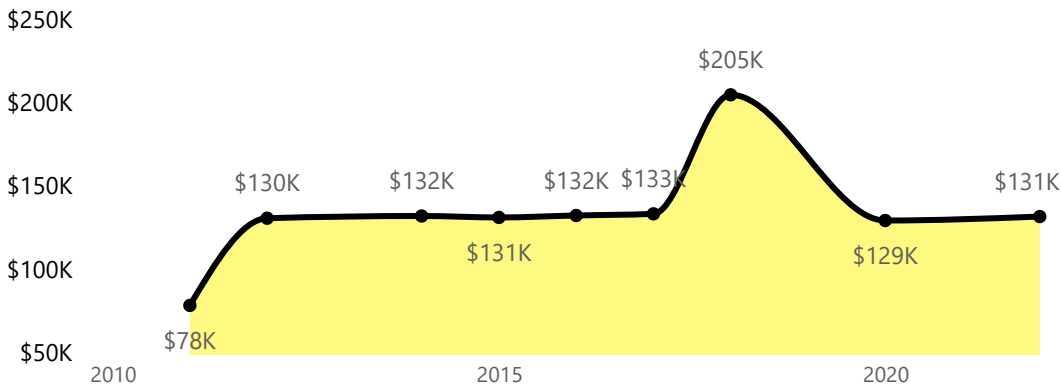
Fat by outlet



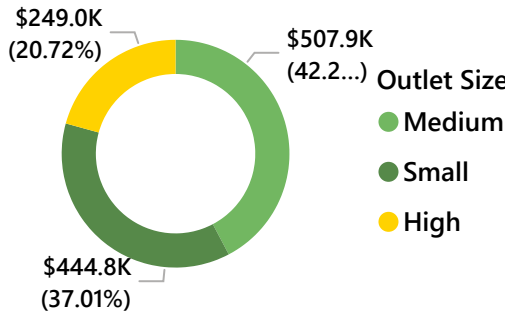
Item Type

Househ...	\$149
Dairy	\$148
Starchy ...	\$148
Snack F...	\$146
Fruits a...	\$145
Seafood	\$142
Breakfast	\$142
Breads	\$141
Meat	\$140
Canned	\$140
Frozen F...	\$139
Hard Dr...	\$137
Others	\$133
Soft Dri...	\$131
Health a...	\$131

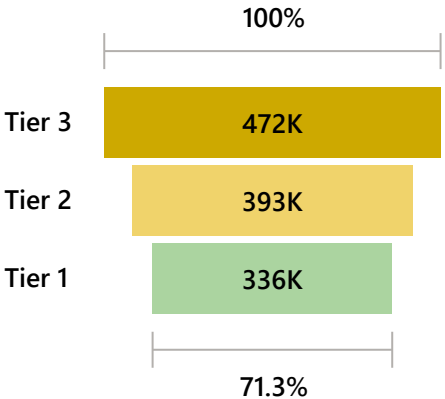
Outlet Establishment



Outlet Size



Outlet Location



Outlet type

Outlet Type	Total sales	NO OF ITEMS	AVERAGE SALES	AVERAGE RATING	I
Grocery Store	\$151.9K	1083	\$140	4	
Supermarket Type1	\$787.5K	5577	\$141	4	
Supermarket Type2	\$131.5K	928	\$142	4	
Supermarket Type3	\$130.7K	935	\$140	4	