

# Cucumber Report

18 Dec 2023, 14:37:44

Start : Dec 18, 2:36:49.765 pm

End : Dec 18, 2:37:41.919 pm

Duration : 52.154 s

Features

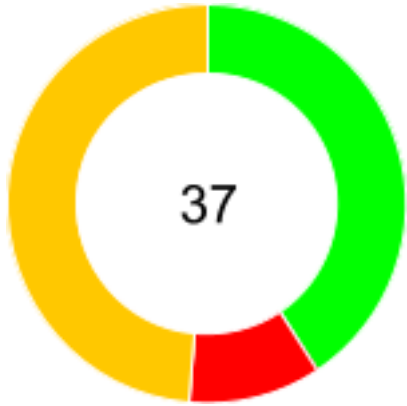
Scenarios

Steps

PASSED - 0  
FAILED - 1  
SKIPPED - 0

PASSED - 1  
FAILED - 4  
SKIPPED - 0

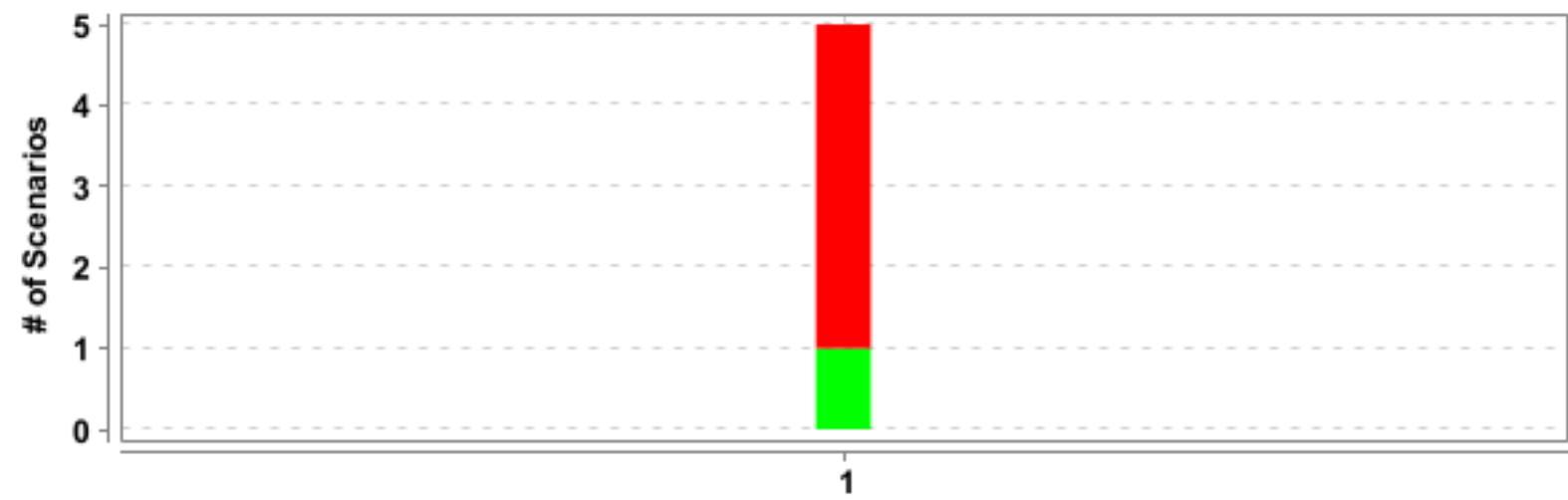
PASSED - 15  
FAILED - 4  
SKIPPED - 18



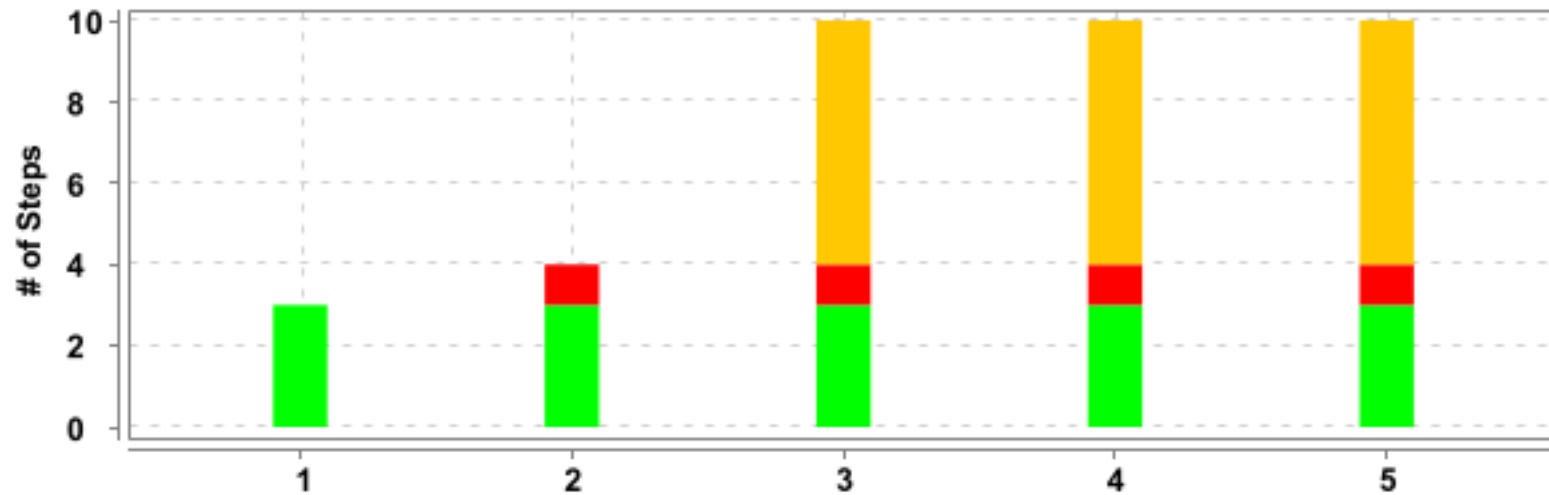
Feature		Scenario				Step			
Name	Duration	T	P	F	S	T	P	F	S
<u>NopCommerce demo</u>	52.154 s	5	1	4	0	37	15	4	18

#	Feature Name	Scenario Name
1	<u>NopCommerce demo</u>	<u>Verify User Should Navigate To Desktops Page Successfully</u>
2		<u>Verify That User Should Build YouOwnComputer And Add Them To Cart Successfully</u>
3		<u>Verify That User Should Build YouOwnComputer And Add Them To Cart Successfully</u>
4		<u>Verify That User Should Build YouOwnComputer And Add Them To Cart Successfully</u>

<b>TAG</b>	<b>Scenario</b>				<b>Feature</b>			
<b>Name</b>	<b>T</b>	<b>P</b>	<b>F</b>	<b>S</b>	<b>T</b>	<b>P</b>	<b>F</b>	<b>S</b>
@smoke	1	1	0	0	1	0	1	0
@regression	5	1	4	0	1	0	1	0
@author_vishal	1	1	0	0	1	0	1	0
@author_shraddha	1	0	1	0	1	0	1	0
@sanity	3	0	3	0	1	0	1	0


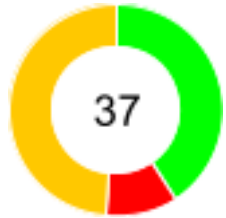


#	Feature Name	T	P	F	S	Duration
1	<u>NopCommerce demo</u>	5	1	4	0	52.154 s

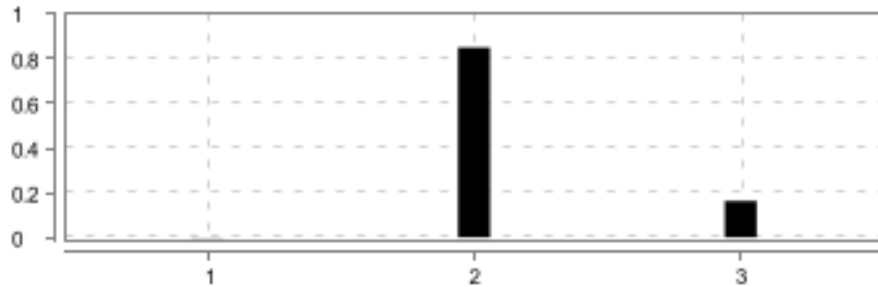



#	Feature Name	Scenario Name	T	P	F	S	Duration
1	<u>NopCommerce demo</u>	<u>Verify User Should Navigate To Computer Page Successfully</u>	3	3	0	0	7.896 s
2		<u>Verify User Should Navigate To Desktops Page Successfully</u>	4	3	1	0	26.481 s
3		<u>Verify That User Should Build YouOwnComputer And Add Them To Cart Successfully</u>	10	3	1	6	6.247 s
4		<u>Verify That User Should Build YouOwnComputer And Add Them To Cart Successfully</u>	10	3	1	6	5.990 s
5		<u>Verify That User Should Build YouOwnComputer And Add Them To Cart Successfully</u>	10	3	1	6	5.299 s

## NopCommerce demo

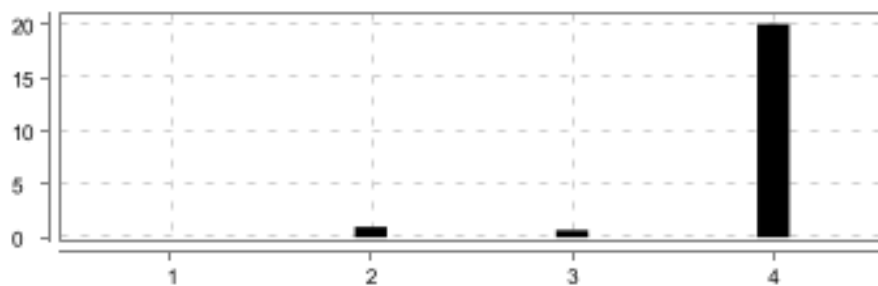

<b>FAILED</b>	DURATION - 52.154 s	Scenarios Total - 5 Pass - 1 Fail - 4 Skip - 0		Steps Total - 37 Pass - 15 Fail - 4 Skip - 18	
/ 2:36:49.765 pm // 2:37:41.919 pm /					

### Verify User Should Navigate To Computer Page Successfully

<div>PASSED</div> <div>DURATION - 7.896 s</div>	<div></div>	<div>Steps</div> <div>Total - 3</div> <div>Pass - 3</div> <div>Fail - 0</div> <div>Skip - 0</div>	<div></div>
<div>/ 2:36:49.774 pm // 2:36:57.670 pm /</div>			
<div>NopCommerce demo</div>			
<div>@smoke @regression @author_vishal</div>			

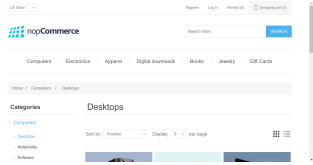
#	Step / Hook Details	Status	Duration
1	Given I am on Home Page	PASSED	0.001 s
2	When Click on Computer tab	PASSED	0.850 s
3	Then Verify "Computer" text	PASSED	0.163 s

### Verify User Should Navigate To Desktops Page Successfully

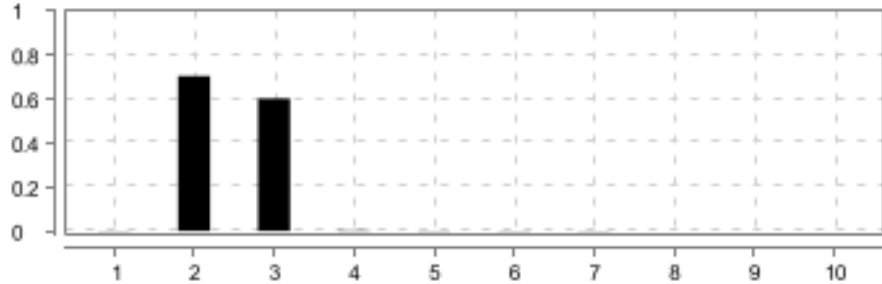
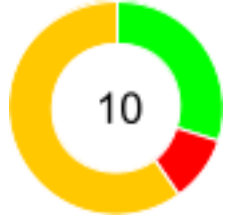
<div><div>FAILED</div><div>DURATION - 26.481 s</div></div>			<div>Steps</div> <div>Total - 4</div> <div>Pass - 3</div> <div>Fail - 1</div> <div>Skip - 0</div>	
/ 2:36:57.702 pm // 2:37:24.183 pm /				
NopCommerce demo				
@regression @author_shraddha				

#	Step / Hook Details	Status	Duration
1	Given I am on home page	PASSED	0.001 s
2	When Click on Computer tab	PASSED	0.997 s
3	And Click on Desktops link	PASSED	0.675 s
4	Then Verify "Desktops" text	FAILED	20.084 s
	<p>org.openqa.selenium.NoSuchElementException: no such element: Unable to locate element: {"method":"xpath","selector":"(//h1[normalize-space()='Computers'])[1]"} (Session info: chrome=120.0.6099.109) For documentation on this error, please visit: <a href="https://www.selenium.dev/documentation/webdriver/troubleshooting/errors#no-such-element-exception">https://www.selenium.dev/documentation/webdriver/troubleshooting/errors#no-such-element-exception</a> Build info: version: '4.16.1', revision: '9b4c83354e' System info: os.name: 'Windows 10', os.arch: 'amd64', os.version: '10.0', java.version: '17.0.8' Driver info: org.openqa.selenium.chrome.ChromeDriver Command: [8b9decae8fe127b7adaa06c1d975ed78, findElement {using=xpath, value=(//h1[normalize-space()='Computers'])[1]}] Capabilities {acceptInsecureCerts: false, browserName: chrome, browserVersion: 120.0.6099.109, chrome: {chromedriverVersion: 120.0.6099.71 (9729082fe617..., userDataDir: C:\Users\Vishal\AppData\Loc...}, fedcm:accounts: true, goog:chromeOptions: {debuggerAddress: localhost:53999}, networkConnectionEnabled: false, pageLoadStrategy: normal, platformName: windows, proxy: Proxy(), se.cdp: ws://localhost:53999/devtoo..., se.cdpVersion: 120.0.6099.109, setWindowRect: true, strictFileInteractability: false, timeouts: {implicit: 0, pageLoad: 300000, script: 30000}, unhandledPromptBehavior: dismiss and notify, webauthn:extension:credBlob: true, webauthn:extension:largeBlob: true, webauthn:extension:minPinLength: true, webauthn:extension:prf: true, webauthn:virtualAuthenticators: true} Session ID: 8b9decae8fe127b7adaa06c1d975ed78</p> <p>at java.base/jdk.internal.reflect.NativeConstructorAccessorImpl.newInstance0(Native Method)  at java.base/jdk.internal.reflect.NativeConstructorAccessorImpl.newInstance(NativeConstructorAccessorImpl.java:77)  at java.base/jdk.internal.reflect.DelegatingConstructorAccessorImpl.newInstance(DelegatingConstructorAccessorImpl.java:45)  at java.base/java.lang.reflect.Constructor.newInstanceWithCaller(Constructor.java:499)  at java.base/java.lang.reflect.Constructor.newInstance(Constructor.java:480)  at org.openqa.selenium.remote.codec.w3c.W3CHttpResponseCodec.createException(W3CHttpResponseCodec.java:200)  at org.openqa.selenium.remote.codec.w3c.W3CHttpResponseCodec.decode(W3CHttpResponseCodec.java:133)  at org.openqa.selenium.remote.codec.w3c.W3CHttpResponseCodec.decode(W3CHttpResponseCodec.java:52)  at org.openqa.selenium.remote.HttpCommandExecutor.execute(HttpCommandExecutor.java:191)  at org.openqa.selenium.remote.service.DriverCommandExecutor.invokeExecute(DriverCommandExecutor.java:200)  at org.openqa.selenium.remote.service.DriverCommandExecutor.execute(DriverCommandExecutor.java:175)  at org.openqa.selenium.remote.RemoteWebDriver.execute(RemoteWebDriver.java:523)  at org.openqa.selenium.remote.ElementLocation\$ElementFinder\$2.findElement(ElementLocation.java:165)  at org.openqa.selenium.remote.ElementLocation.findElement(ElementLocation.java:59)  at org.openqa.selenium.remote.RemoteWebDriver.findElement(RemoteWebDriver.java:360)  at org.openqa.selenium.remote.RemoteWebDriver.findElement(RemoteWebDriver.java:354)  at org.openqa.selenium.support.pagefactory.DefaultElementLocator.findElement(DefaultElementLocator.java:68)  at org.openqa.selenium.support.pagefactory.internal.LocatingElementHandler.invoke(LocatingElementHandler.java:38)  at jdk.proxy2/jdk.proxy2.\$Proxy29.getText(Unknown Source)  at com.nopcommerce.demo.utility.Utility.getTextFromElement(Utility.java:63)  at com.nopcommerce.demo.pages.HomePage.getComputerText(HomePage.java:71)  at com.nopcommerce.demo.steps.ComputerSteps.verifyText(ComputerSteps.java:77)  at ?.Verify "Desktops" text(file:///C:/Users/Vishal/IdeaProjects/nop-commerce-demo-sw6/src/test/resources/features/computerpage.feature:16)</p> <p>* Not displayable characters are replaced by '?'. </p>		



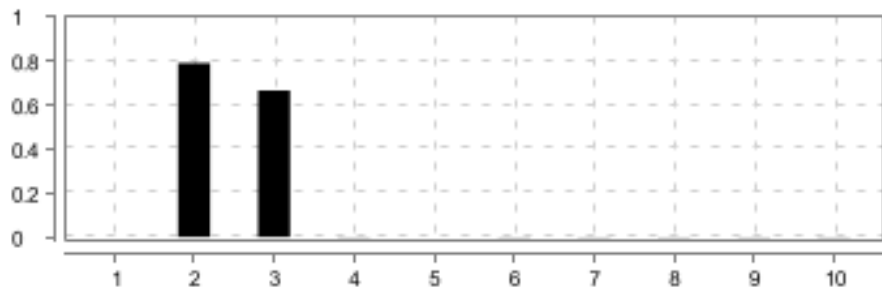
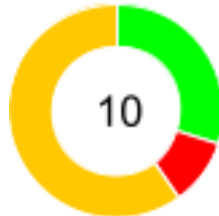
#	Step / Hook Details	Status	Duration
	AFTER - com.nopcommerce.demo.steps.Hooks.tearDown(io.cucumber.java.Scenario)	PASSED	0.986 s
	Verify User Should Navigate To Desktops Page Successfully		
			

### Verify That User Should Build YouOwnComputer And Add Them To Cart Successfully

FAILED		DURATION - 6.247 s			<div>Steps</div> <div>Total - 10</div> <div>Pass - 3</div> <div>Fail - 1</div> <div>Skip - 6</div>	
/ 2:37:24.345 pm // 2:37:30.592 pm /						
NopCommerce demo						
@regression @sanity						

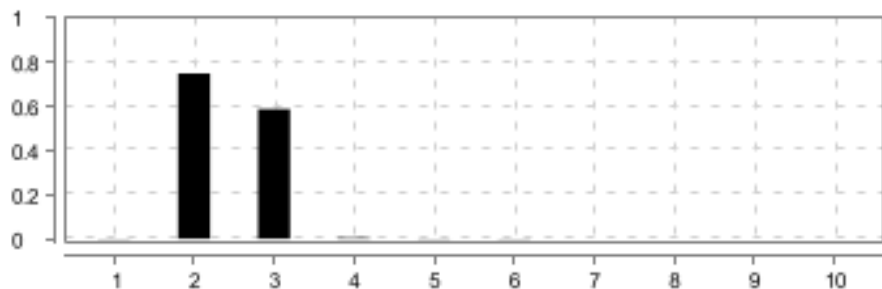

#	Step / Hook Details	Status	Duration
1	Given I am on computer page	PASSED	0.001 s
2	When Click on Computer tab	PASSED	0.704 s
3	And Click on Desktops link	PASSED	0.603 s
4	Then Click on product name "Build your own computer"	FAILED	0.003 s
	Step undefined		
5	And Select processor "2.2 GHz Intel Pentium Dual-Core E2200"	SKIPPED	0.002 s
6	And Select RAM "2 GB"	SKIPPED	0.001 s
7	And Select HDD "320 GB"	SKIPPED	0.001 s
8	And Select OS "Vista Home [+\$50.00]"	SKIPPED	0.000 s
9	And Select Software "Microsoft Office [+\$50.00]"	SKIPPED	0.000 s
10	And Click on "ADD TO CART" Button	SKIPPED	0.000 s

### Verify That User Should Build YouOwnComputer And Add Them To Cart Successfully

<div>FAILED</div> <div>DURATION - 5.990 s</div>		<div></div>	<div>Steps</div> <div>Total - 10</div> <div>Pass - 3</div> <div>Fail - 1</div> <div>Skip - 6</div>	<div></div>
<div>/ 2:37:30.612 pm // 2:37:36.602 pm /</div>				
<div>NopCommerce demo</div>				
<div>@regression @sanity</div>				

#	Step / Hook Details	Status	Duration
1	Given I am on computer page	PASSED	0.000 s
2	When Click on Computer tab	PASSED	0.790 s
3	And Click on Desktops link	PASSED	0.666 s
4	Then Click on product name "Build your own computer"	FAILED	0.002 s
	Step undefined		
5	And Select processor "2.5 GHz Intel Pentium Dual-Core E2200 [+\$15.00]"	SKIPPED	0.000 s
6	And Select RAM "4GB [+\$20.00]"	SKIPPED	0.001 s
7	And Select HDD "400 GB [+\$100.00]"	SKIPPED	0.001 s
8	And Select OS "Vista Premium [+\$60.00]"	SKIPPED	0.001 s
9	And Select Software "Acrobat Reader [+\$10.00]"	SKIPPED	0.001 s
10	And Click on "ADD TO CART" Button	SKIPPED	0.001 s

### Verify That User Should Build YouOwnComputer And Add Them To Cart Successfully

<div>FAILED</div> <div>DURATION - 5.299 s</div>			<div>Steps</div> <div>Total - 10</div> <div>Pass - 3</div> <div>Fail - 1</div> <div>Skip - 6</div>	
/ 2:37:36.620 pm // 2:37:41.919 pm /				
NopCommerce demo				
@regression @sanity				

#	Step / Hook Details	Status	Duration
1	Given I am on computer page	PASSED	0.001 s
2	When Click on Computer tab	PASSED	0.749 s

#	Step / Hook Details	Status	Duration
3	And Click on Desktops link	PASSED	0.588 s
4	Then Click on product name "Build your own computer"	FAILED	0.004 s
	Step undefined		
5	And Select processor "2.5 GHz Intel Pentium Dual-Core E2200 [+\$15.00]"	SKIPPED	0.001 s
6	And Select RAM "8GB [+\$60.00]"	SKIPPED	0.001 s
7	And Select HDD "320 GB"	SKIPPED	0.000 s
8	And Select OS "VistaHome [+\$50.00]"	SKIPPED	0.000 s
9	And Select Software "Total Commander [+\$5.00]"	SKIPPED	0.000 s
10	And Click on "ADD TO CART" Button	SKIPPED	0.000 s