

HR Analytics Dashboard

Human Resources

Research &
Development

Sales

Attrition by Gender

Male

Female

140

79

Count of Employee

774

Attrition

140

Attrition Rate

18.1%

Average Age

36

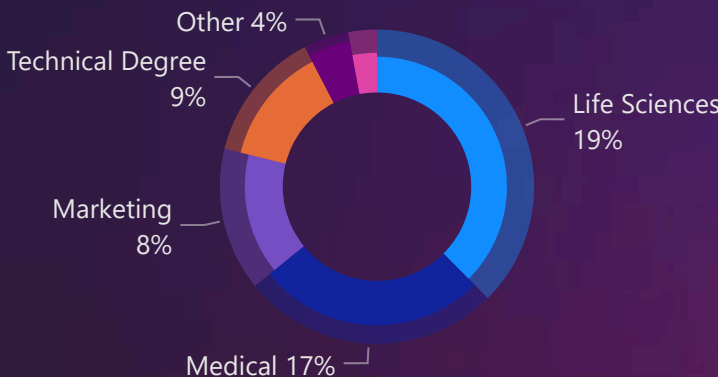
Average Salary

5.6K

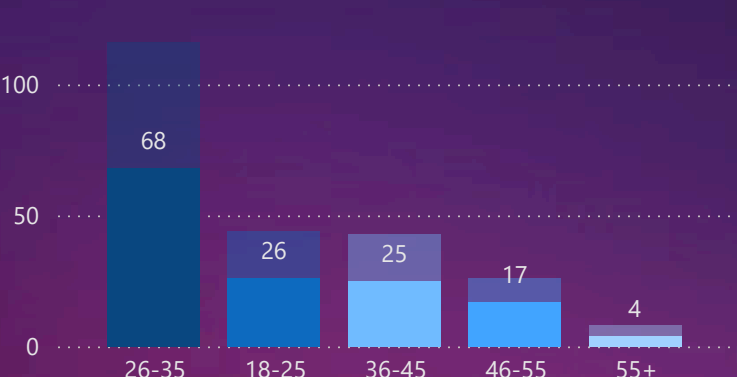
Average Years

5.0

Attrition by Education



Attrition by Age



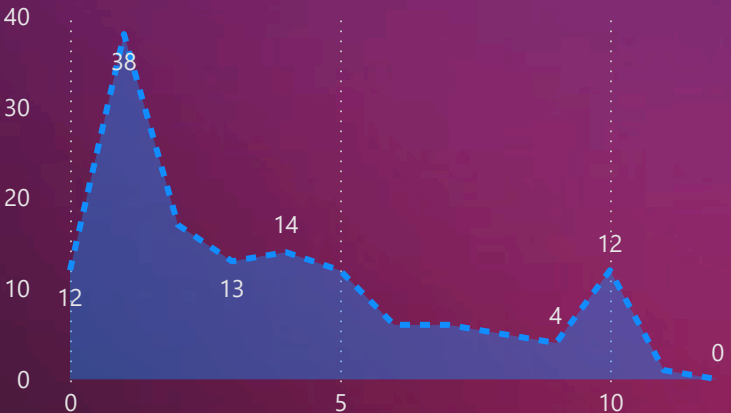
JobRole

	1	2	3	4	Total
Healthcare Representative	2	0	1	0	3
Human Resources	3	0	1	1	5
Laboratory Technician	12	6	18	10	46
Manager	1	1	1	0	3
Manufacturing Director	1	1	3	1	6
Research Director	0	0	0	0	0
Research Scientist	9	4	9	8	30
Sales Executive	8	5	8	9	30
Sales Representative	6	4	3	4	17
Total	42	21	44	33	140

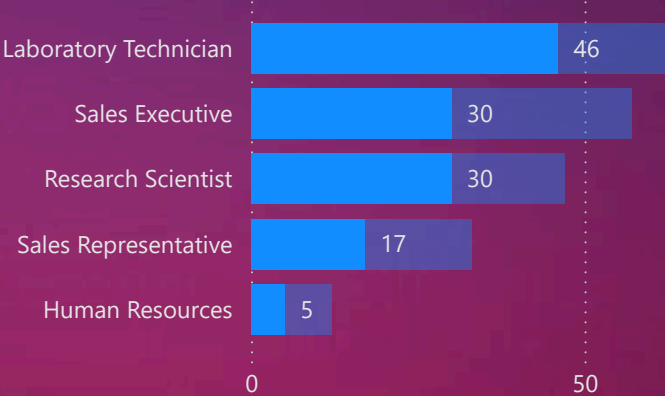
Attrition by Salary Slab



Attrition by Years At Company



Attrition by Job Role



HR Analytics Dashboard

Human Resources

Research & Development

Sales

Attrition by Gender

Male

Female

47

35

Count of Employee

221

Attrition

47

Attrition Rate

21.3%

Average Age

35

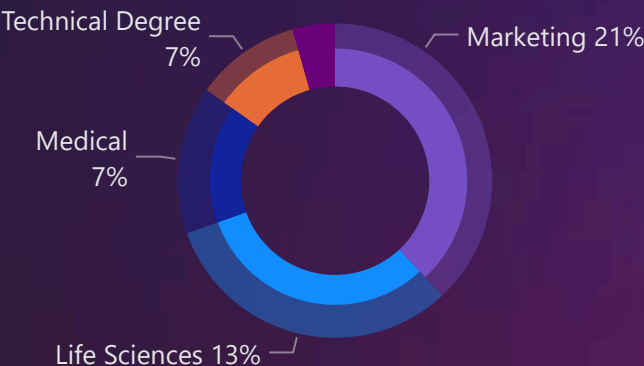
Average Salary

6.2K

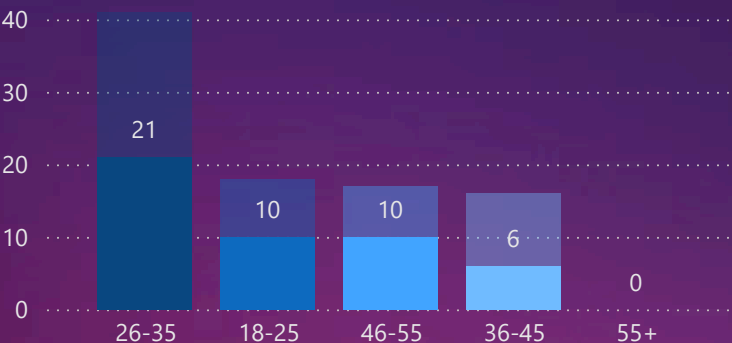
Average Years

5.3

Attrition by Education

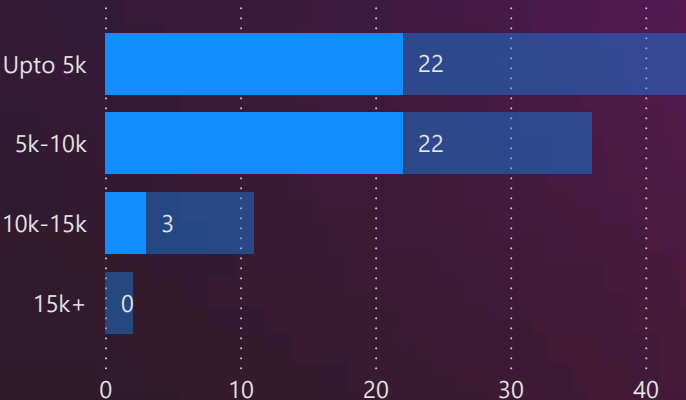


Attrition by Age

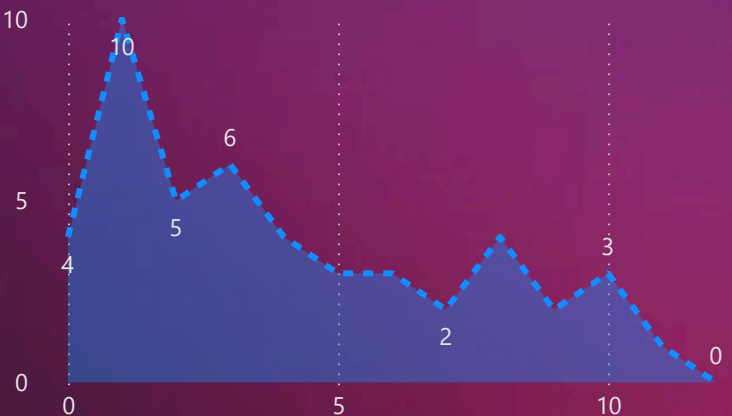


JobRole	1	2	3	4	Total
Manager			0	0	0
Sales Executive	8	5	8	9	30
Sales Representative	6	4	3	4	17
Total	14	9	11	13	47

Attrition by Salary Slab



Attrition by Years At Company



Attrition by Job Role



HR Analytics Dashboard

Human Resources

Research & Development

Sales

Attrition by Gender

Female

6

Male

5

Count of Employee

63

Attrition

12

Attrition Rate

19.0%

Average Age

38

Average Salary

6.7K

Average Years

7.2

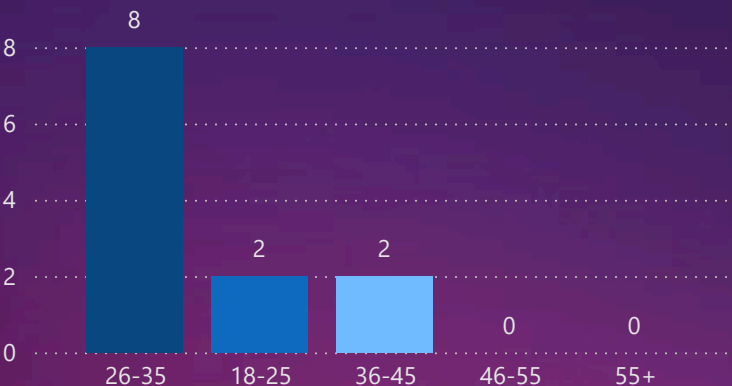
Attrition by Education

Technical Degree
17%

Medical
17%

Human Resources
58%

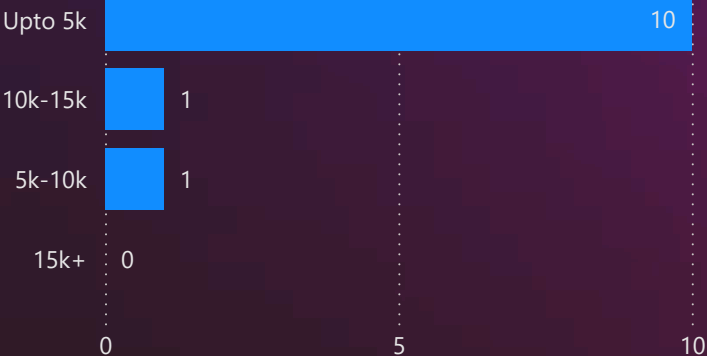
Attrition by Age



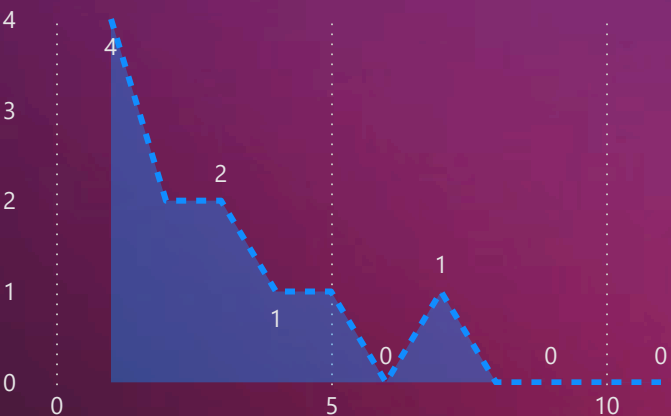
JobRole

	1	2	3	4	Total
Human Resources	5	2	3	2	12
Manager	0	0	0	0	0
Total	5	2	3	2	12

Attrition by Salary Slab



Attrition by Years At Company



Attrition by Job Role

