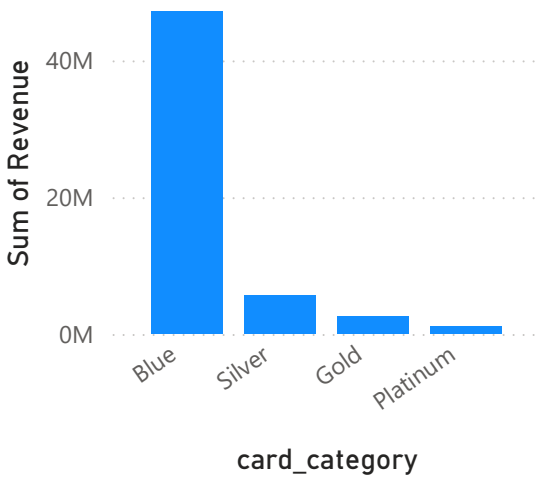
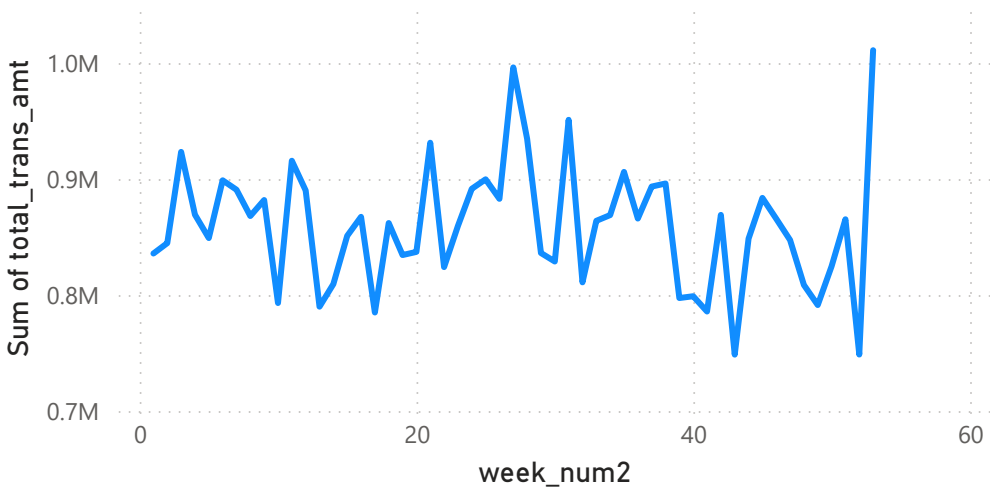


Sum of Revenue by card_category



week_num2	Previous_week_Revenue	Current_week_Revenue	wow_revenue
53	933134	1201601	28.8%
52	1070439	933134	-12.8%
51	1026549	1070439	4.3%
50	980152	1026549	4.7%

Sum of total_trans_amt by week_num2



delinquent_acc	%GT Count of delinquent_acc
0	93.94%
1	6.06%
Total	100.00%

Credit Card Transaction Report

Revenue

57M

Total Interest

8M

Amount

46M

Count

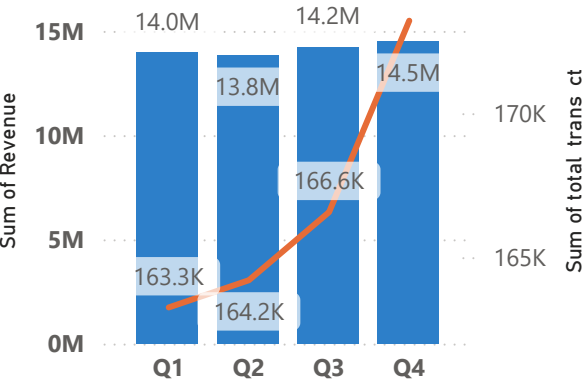
667K

card_category	Sum of Revenue	Sum of total_trans_amt	Sum of interest_earned
Blue	47188612	37840749	6614173
Silver	5659109	4647596	821923
Gold	2533682	2091362	384755
Platinum	1135608	953314	161629
Total	56517011	45533021	7982480

Q4 Q3 Q2 Q1

QTR revenue and total trans count

Sum of Revenue Sum of total_trans_ct



week_start_date

All

F

M

Gold

Silver

Blue

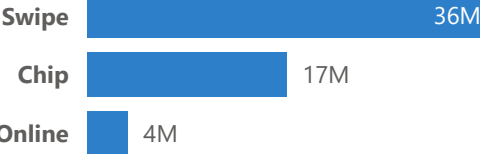
Platinum

Low

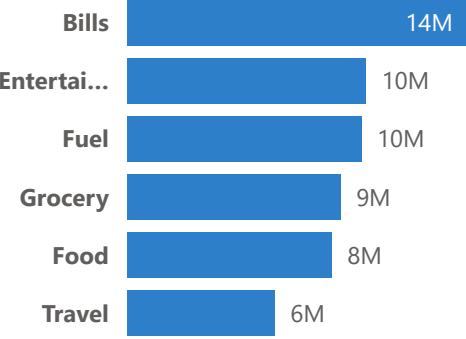
Med

High

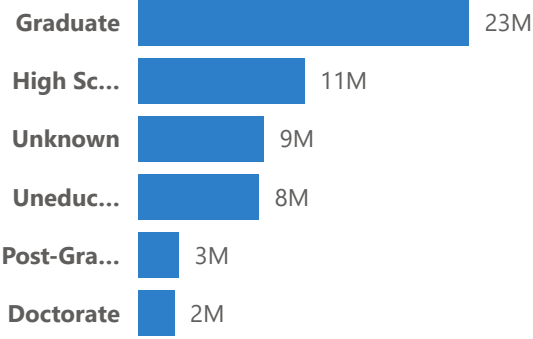
Revenue by use chip



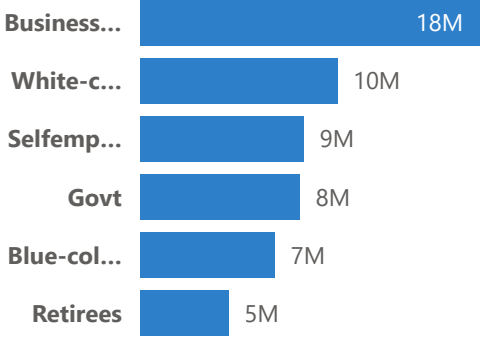
Revenue by expenditure type



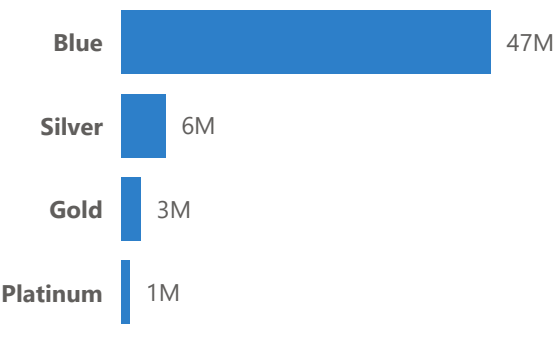
Revenue by education level



Revenue by customer job



Revenue by card category



Credit Card Customer Report

Q4

Q3

Q2

Q1

week_start_date

All

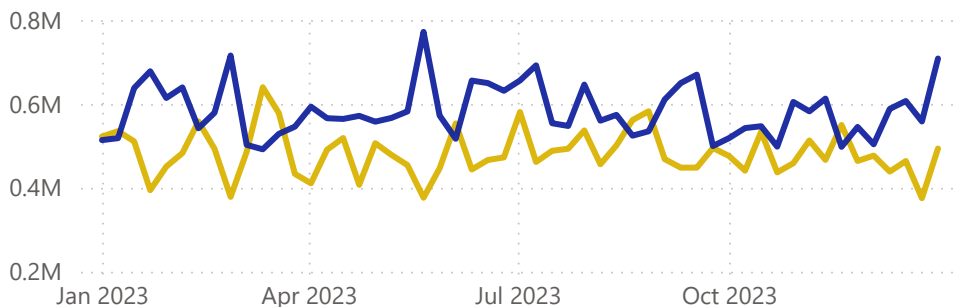
Revenue
57M

Total Interest
8M

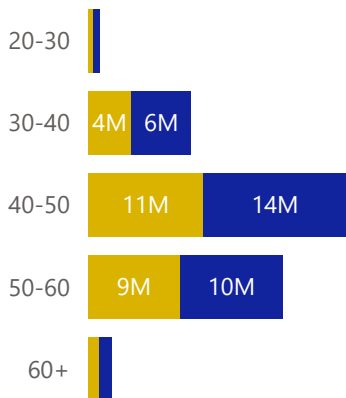
Income
588M

Count
10.29K

Revenue by week



Revenue by Age Group



M

F

Gold

Silver

Blue

Platinum

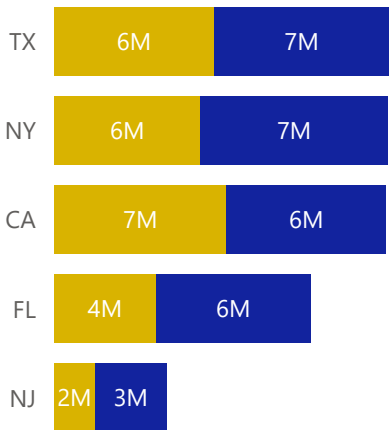
Swipe

Online

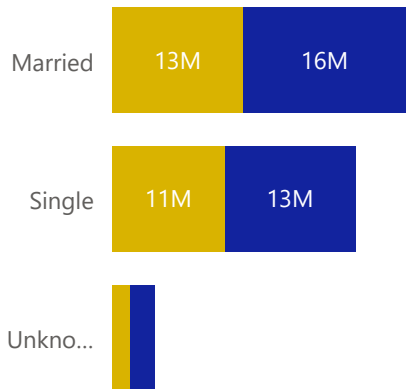
Chip

customer_job	Sum of Revenue	Sum of income	Sum of interest_earned
Businessman	17697472	190350431	2584604
White-collar	10283124	105618475	1464691
Govt	8335534	90834727	1182231
Selfemployeed	8542826	77659931	1141510
Total	56517011	587599783	7982480

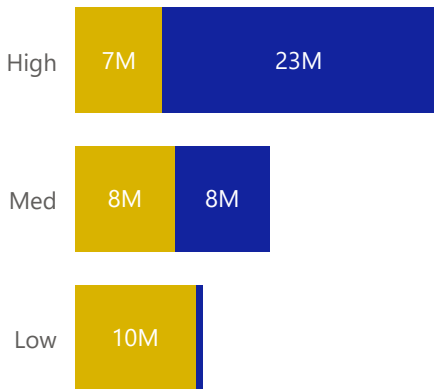
Top 5 States



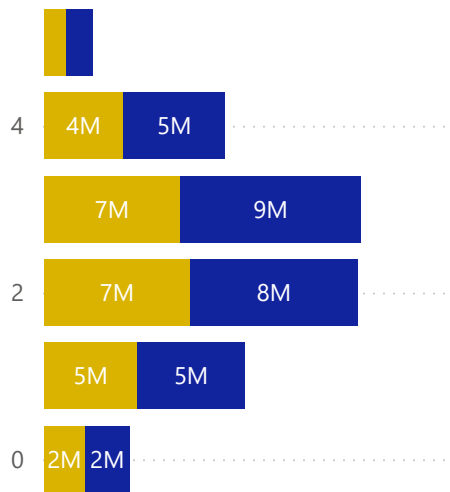
Revenue by Marital Status



Revenue by Income Group



Revenue by Dependent



Revenue by Education

