

**A
Project Report
On
"Online Exam Portal"**

Prepared by
Prishita Modi (19DCS064)

Under the guidance of
Mr. Chandrashekhar Pawar

A Report Submitted to
Charotar University of Science and Technology
For Partial Fulfillment of the Requirements for the
5th Semester Summer Internship-I (CS343)

Submitted at



Department of Computer Science & Engineering
Devang Patel Institute of Advance Technology and Research

At: Changa, Dist: Anand – 388421

July 2021

CERTIFICATE

This is to certify that the report entitled “**Online Exam Portal**” is a bonafide work carried out by **Ms. Prishita .V. Modi(19DCS064)** under the guidance and supervision of **Assistant Prof. Mr. Chandrashekhar Pawar** for the subject **CS343 Summer Internship-I** of 5th Semester of Bachelor of Technology in **Department of Computer Science & Engineering, DEPSTAR** at Faculty of Technology & Engineering – CHARUSAT, Gujarat.

To the best of my knowledge and belief, this work embodies the work of candidate himself, has duly been completed, and fulfills the requirement of the ordinance relating to the B.Tech. Degree of the University and is up to the standard in respect of content, presentation, and language for being referred to the examiner.

Mr. Chandrashekhar Pawar
Assistant Professor
Computer Science and Engineering
DEPSTAR, CHARUSAT, Changa, Gujarat.

Mr. Tikal Kumar Patel
CEO & SOLICITOR
Akshar Tech
Valsad

Prof. Parth Goel
I/C Head of Department
Department of Computer Science & Engineering
DEPSTAR, CHARUSAT, Changa, Gujarat

Dr. Amit Ganatra
Principal, DEPSTAR
Dean, FTE
CHARUSAT, Changa, Gujarat.

COMPANY CERTIFICATE

www.akshar-tech.com

Ref: AT/VL/2021/1116

TO WHOM IT MAY CONCERN

We are glad to inform you that **Miss.Prishita V. Modi** from **Devang Patel Institute of Advance Technology and Reserach** has successfully completed her internship Program at **Akshar Tech** From **05/JUNE/2021 To 05/JULY/2021**

During this time, Management and Development of web application topic on **Online Exam Portal** that were completed in the internship Program, she was exposed to the various activities in Web-Application Development.

We found her extremely Inquisitive and hard working. She was very much interested to learn the functions of our core division and also willing to put her best efforts and get in to the depth of the subject to understand it better.

Her association with us was very fruitful and we wish her all the best in her future endeavors.

For Akshar Tech,



Authorized Signature,
C.E.O & Solicitor.



Office 02, Govardhan Complex,
Bechar Road, Valsad - 396001,
Gujarat, INDIA

info@akshar-tech.com

+91 9081444140

ACKNOWLEDGEMENT

I, the developer of a web application “Online Exam Portal”, with immense pleasure and commitment would like to present the internship project assignment. The development of this project has given me wide opportunity to think, implement and interact with various aspects of management skills as well as the new emerging technologies.

Every work that one completes successfully stands on the constant encouragement, good will and support of the people around. I hereby avail this opportunity to express my gratitude to number of people who extended their valuable time, full support, and cooperation in developing the project.

I express deep sense of gratitude towards our Head of the CSE Department, Mr. Parth Goel internal project guide Prof. Chandrashekhar Pawar and external guide Mr. Tilak Kumar Patel for the support during the whole session of internship. It is because of them, that I was prompted to do hard work, adopting new technologies.

They altogether provided me valuable inputs and guidance, and without them it would not have been possible to achieve my goal.

Thanks,
Prishita Modi

ABSTRACT

Today Online Examination Portal has become a fast-growing examination method because of its speed and accuracy. It is also needed less manpower to execute the examination. Almost all organizations now-a-days, are conducting their objective exams by online examination portal , it saves students time in examinations. Organizations can also easily check the performance of the student that they give in an examination. As a result of this, organizations are releasing results in less time. It also helps the environment by saving paper. According to today's requirement, online examination portal is very useful to learn it

The purpose of Online Exam Portal is to take online test in an efficient manner and no time wasting for checking the paper. The main objective of Online Exam Portal is to efficiently evaluate the candidate thoroughly through a fully automated system that not only saves lot of time but also gives fast results. For students they give papers according to their convenience and time.

TABLE OF CONTENTS

ACKNOWLEDGEMENT	iv
ABSTRACT	v
ABOUT THE ORGANIZATION	1
CHAPTER 1: INTRODUCTION	2
CHAPTER 4: SOFTWARE AND HARDWARE REQUIREMENTS	11
CHAPTER 5: DATABASE STRUCTURE	14
CHAPTER 6: SYSTEM FLOWCHART	16
CHAPTER 7: PROJECT OUTPUTS	16
CHAPTER 8: PROJECT LIMITATION	31
CHAPTER 9: PROJECT OUTCOMES	33
CHAPTER 10: FUTURE ENHANCEMENTS	35
CHAPTER 11: REFERENCES	37

TABLE OF FIGURES

Fig. 6.1	System Flowchart	17
Fig. 7.1	HOMEPAGE 1	17
Fig. 7.2	HOMEPAGE 2	17
Fig. 7.3	HOMEPAGE 3	18
Fig. 7.4	ADMIN REGISTRATION	19
Fig. 7.5	ADMIN SIGNUP	19
Fig. 7.6	ADMIN DASHBOARD	20
Fig. 7.7	EXAM LIST 1	21
Fig. 7.8	EXAM LIST 2	21
Fig. 7.9	QUESTION LIST	22
Fig. 7.10	EDIT QUESTION DETAILS	22
Fig. 7.11	EXAM LIST 3	23
Fig. 7.12	EXAM RESULT 1	23
Fig. 7.13	EXAM RESULT PDF	24
Fig. 7.14	TO DO	24
Fig. 7.15	USER REGISTRATION	25
Fig. 7.16	USER SIGN UP	25
Fig. 7.17	USER DASHBOARD	26
Fig. 7.18	USER EXAM ENROLL 1	26
Fig. 7.19	USER EXAM ENROLL 2	27
Fig. 7.20	USER EXAM ENROLL 3	27
Fig. 7.21	ENROLLED EXAM LIST	28
Fig. 7.23	EXAM 1	28
Fig. 7.24	EXAM 2	29
Fig. 7.25	RESULT	29
Fig. 7.26	RESULT PDF	30

ABOUT THE ORGANIZATION

Akshar Tech is an Software Development, Website Designing, Digital Marketing, Professorial Services Organization at Valsad, Gujarat (IND). They turn the digital dreams of there Clients into a reality They work closely with their users throughout development to ensure that they are still aligned with the end-goal. They are committed to producing exceptional software for each of there clients.

Akshar Tech vision is to develop in a constant manner and grow as a major IT service provider to become a leading performer, in providing quality Web and Software Development solutions in the competitive global market. They always guide their Clients to success. They wish to never compromise on standard, quality and serve people across the world.

Akshar Tech mission is to provide IT services, Software solutions and Legal Advising that enable client to manage their Hour-to-Hour routine work more efficiently and at an reasonable cost.

CHAPTER 1: INTRODUCTION

PROJECT OVERVIEW

In the world of internet, all task has been done through internet, so we have decided why Exam has not conducted through internet. For convert current exam system into digital exam system, we have build this small Online Exam Portal project.. In this system it will required less labor force for execute system and it will be more accurate and less time consuming and at the same time we can conduct more person exam at the same time and it will publish result in a very short time. Below you can find benefits of Online Examination Portal. If this system has been implemented then examination will not limited in to four wall of class room, but student can part into exam from any place.

DEFINATION

Build an “ONLINE EXAM PORTAL” where admin can conduct digital exam and user can take the same and publish the result in very short time.

ABOUT

This is a computer-based examination system so very less possibility of human errors. In Online examination portal project admin has rights to create, edit and delete classes, subjects, questions and setup new papers for the examination.

This system uses SQL Server as database, so it provides a secure access to the authorized person and keep unauthorized person away from the exam database.

Students are given separate ID and password. Students can login through it and attempt their online exam. After examination students as well as admin can also take print out of the exam result.

SCOPE

- This can be used in educational institutions as well as in corporate world.
- Can be used anywhere any time as it is a web-based application (user Location doesn't matter).
- No restriction that examiner must be present when the candidate takes the test.

FEATURES

- Online Exam Portal will Save Organisation and Student Money.
- Online Exam Portal will Securely Store Exam Question Paper and it will directly visible to Student who has taken part in Exam.
- Online Exam Portal will Save the Cost of Paper, because Exam will be conduct online.
- Online Exam Portal will reduce the cost of logistic for deliver question paper on examination centre.
- Online Exam Portal will save the time of both Institution who has conduct examination and student who has taken part in Exam.
- Online Exam Portal will provide Remote Supervision by using security feature of this system.
- Online Exam Portal will reduce the time of publish exam result with Ranking, because in single click result will be generated.
- Online Exam Portal will give us history of old examination in a single click.
- Online Exam Portal has provide all student information in single plateform.
- Online Exam Portal has provide facility to use to take part by using any electronic device in which internet access facility available.

CHAPTER 2: ADMIN MODULE

Admin Module

The admin can perform the following activities:

1. Authentication
2. Dashboard
3. ToDo List
4. Schedule exam
5. Add Questions
6. View students enrolled
7. View result and download PDF of same

Authentication

Admin need to create account on Homeschool using admin registration option provided. After creating an account admin can login for the further use.

Dashboard

After successful login ,admin land on the dashboard which provides option of

- I. TODO LIST
- II. EXAM LIST
- III. STUDENTS ENROLLED

ToDo List

In todo list, admin can add all the pending and todo items and do mark as done when completed.

Schedule Exam

After login, admin needs to add exam details for the scheduled exam and can also edit it in case if needed.

Add Questions

After scheduling exam,admin needs to add questions for the exam and can view and edit the same if needed.

View Students Enrolled

After completion of exam, admin can view all the students that have enrolled in the exam.

View Result and download PDF

Once the exam is completed,admin can view the result of the exam and can also download it in PDF form.

FEATURES OF ADMIN MODULE

1. Admin Can Create New Online Exam with Edit and Delete Feature
2. Admin Can Add Question in Exam which has been define at the time of create exam
3. Admin Can View All Exam Question with Edit and Delete Operation
4. Admin Can view all user data who has register for online examination system
5. Admin can view all user who has enroll for particular exam
6. Admin can view individual user exam result on web page and in PDF format
7. Admin can view combine result of exam with user rank on web page and in PDF format

CHAPTER 3: USER MODULE

User Module

The user can perform the following activities:

1. Authentication
2. Dashboard
3. ToDo List
4. Enroll in the scheduled exam
5. Give enrolled exam
6. View result and download PDF

Authentication

User need to create account on Homeschool using user registration option provided. After creating an account user can login for the further use.

Dashboard

After successful login ,user lands on the dashboard which provides option of

- I. TODO LIST
- II. ENROLL IN SCHEDULED EXAM
- III. EXAM LIST

ToDo List

In todo list, user can add all the pending and todo items and do mark as done when completed.

Enroll In Scheduled Exam

User can enroll in the scheduled exam, once enrolled it will show enrolled successfully.

Exam List

Can view all the scheduled exams that user has enrolled.

Exam

Once the exam has started,user can view the exam and give he same. Timer is provided while giving exam and also the details of the students.

View result and download PDF

After the completion of the exam,user can view the result of the exam and can also download the same with the user details.

FEATURES OF USER MODULE

1. New User Registration for Online Examination.
2. User can Login into System using Email ID and Password
3. User can view available examination list
4. User can enroll into examination
5. User can attend online examination at the define date and time
6. User can view the history of exam which he or she had enroll
7. User can view the exam result on Web page and in PDF format also.

CHAPTER 4: SOFTWARE AND HARDWARE REQUIREMENTS

SOFTWARE REQUIREMENTS

1. Operating System: Windows,
2. Web Browser: Google Chrome, Microsoft Edge

HARDWARE REQUIREMENTS

1. Fast computer processing
2. Sufficient network bandwidth

FRONT END:

1. HTML 5 - For make HTML Web page
2. jQuery - For easier to use Javascript on web page
3. Ajax - For Perform Server operation at client side
4. Bootstrap 4 - For make Responsive Online Exam System
5. jQuery Datatable Plugin - For list data on web page in table format with different feature like searching sorting etc.
6. Parsley.js - For Validate form data at client side
7. Bootstrap Datetimepicker - User for Data and time field form data
8. TimeCircles - For Display remaining exam time on web page.

BACK END:

1. PHP - For write system login
2. Mysql - For store system data
3. DomPdf - For generate exam result in PDf format

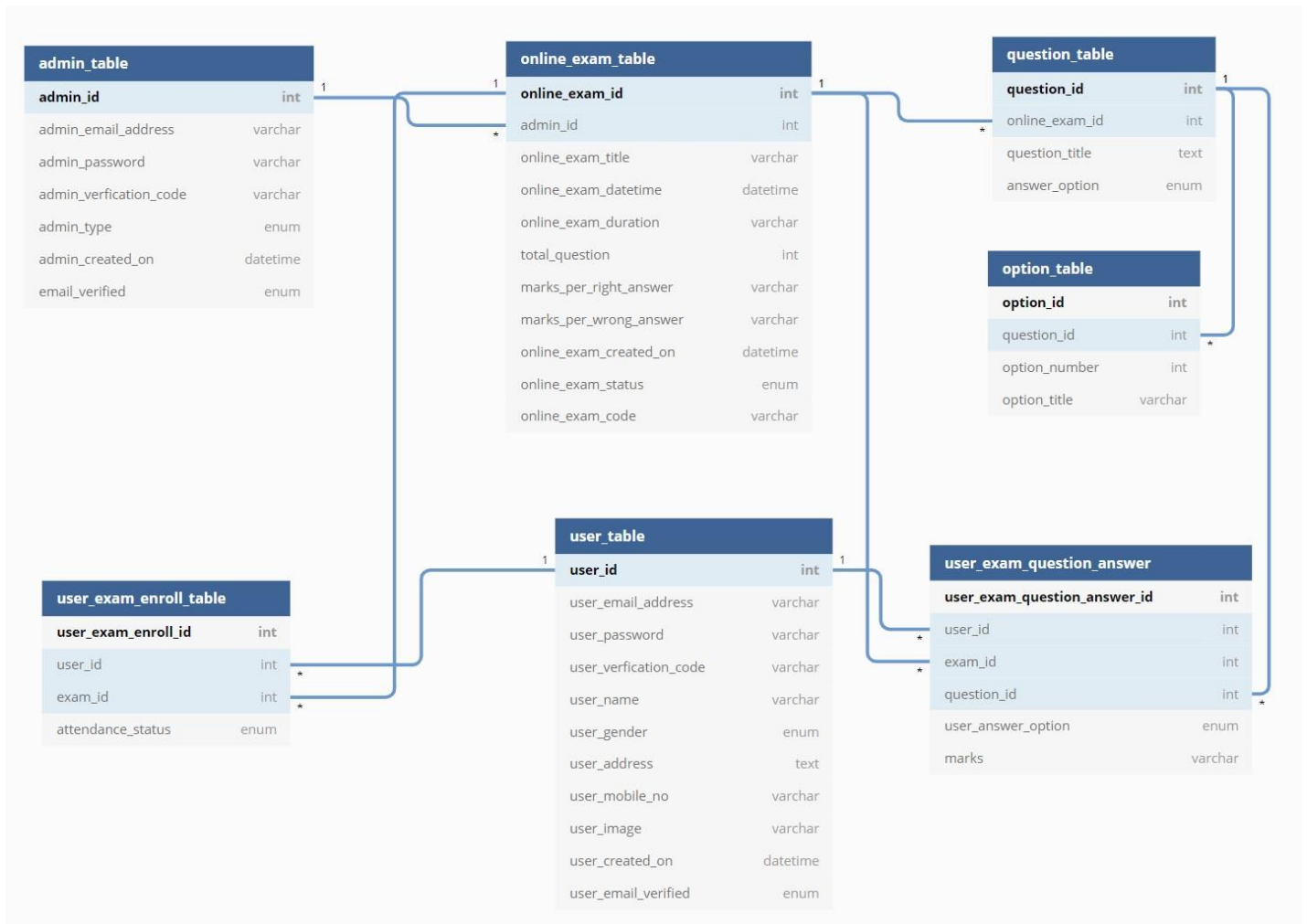
WEB SERVER:

WAMP SERVER

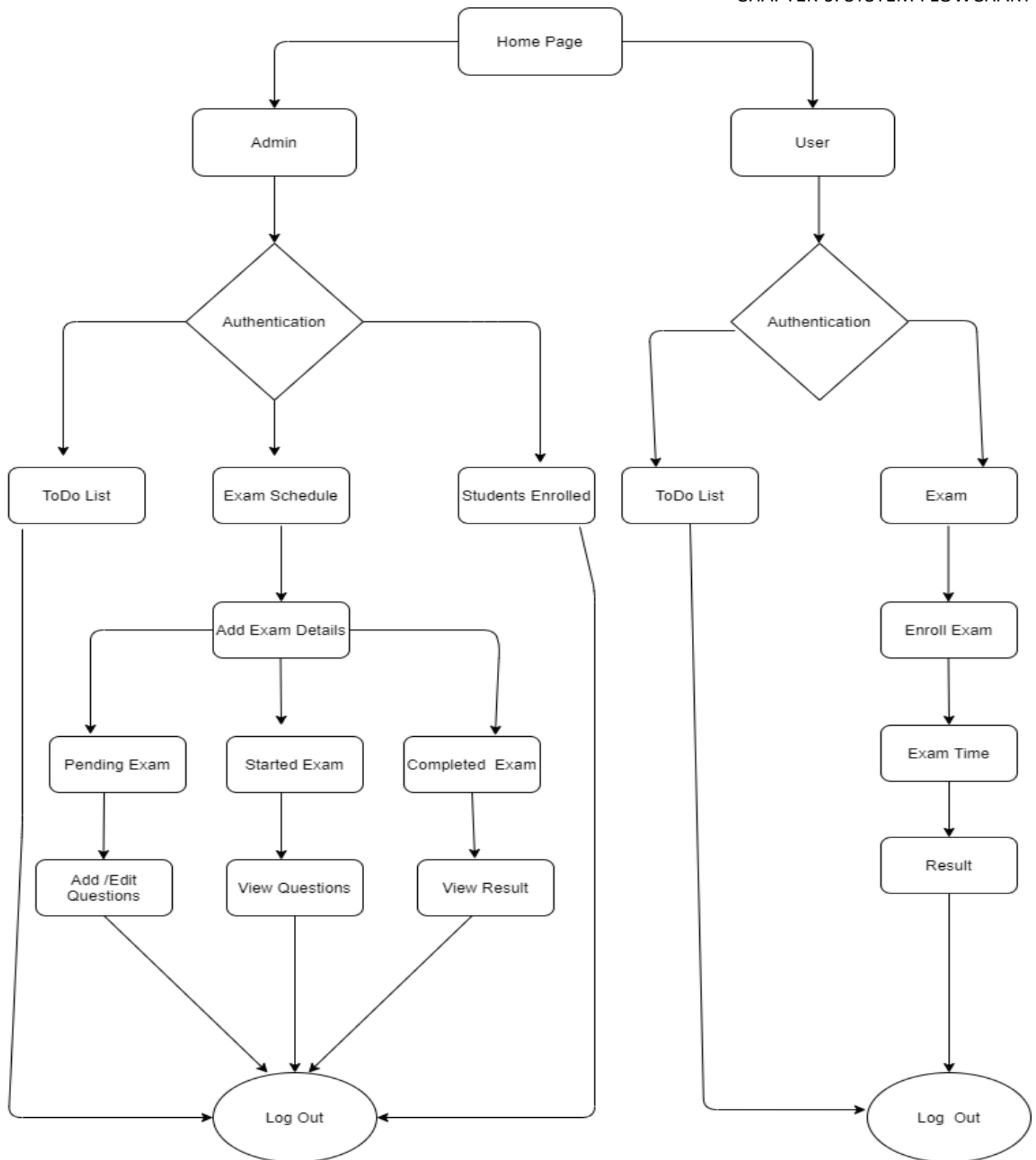
DATABASE:

PHPMYADMIN

CHAPTER 5: DATABASE STRUCTURE



CHAPTER 6: SYSTEM FLOWCHART

**Fig. 6.1 System Flowchart**

CHAPTER 7: PROJECT OUTPUTS

HOMEPAGE

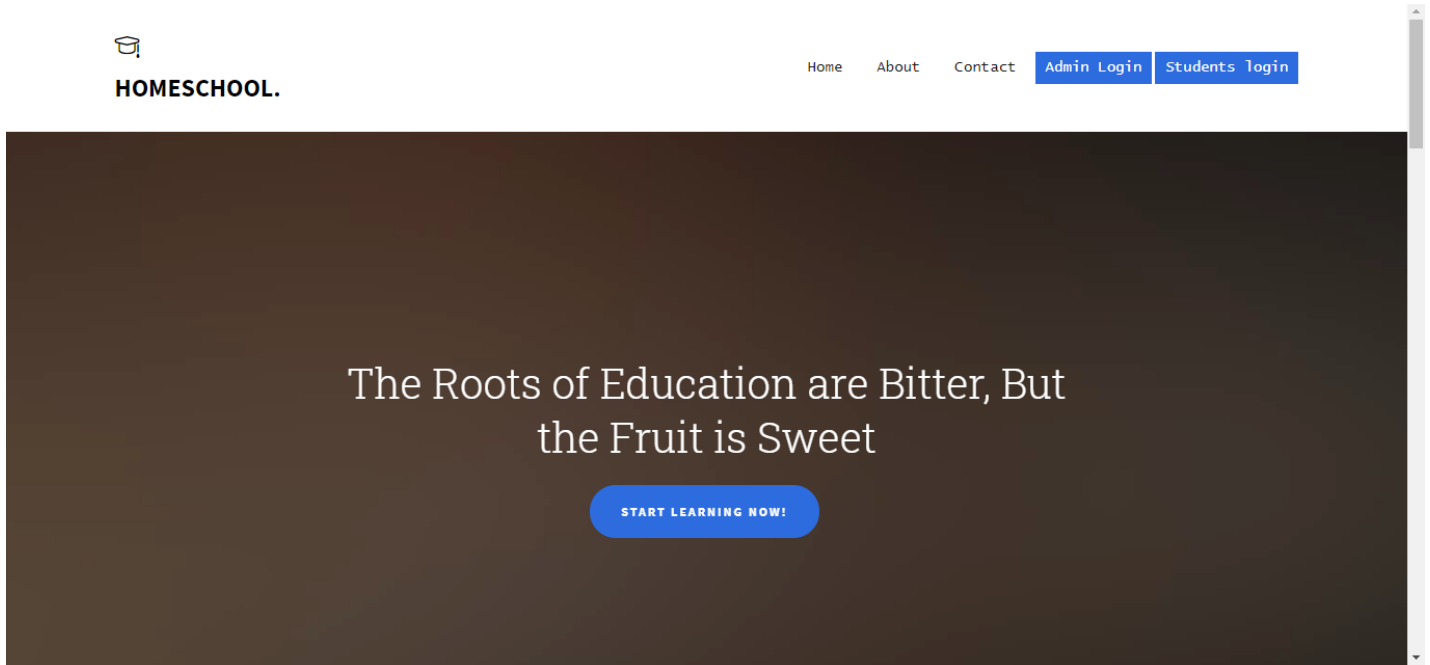


Fig. 7.1 HOMEPAGE 1

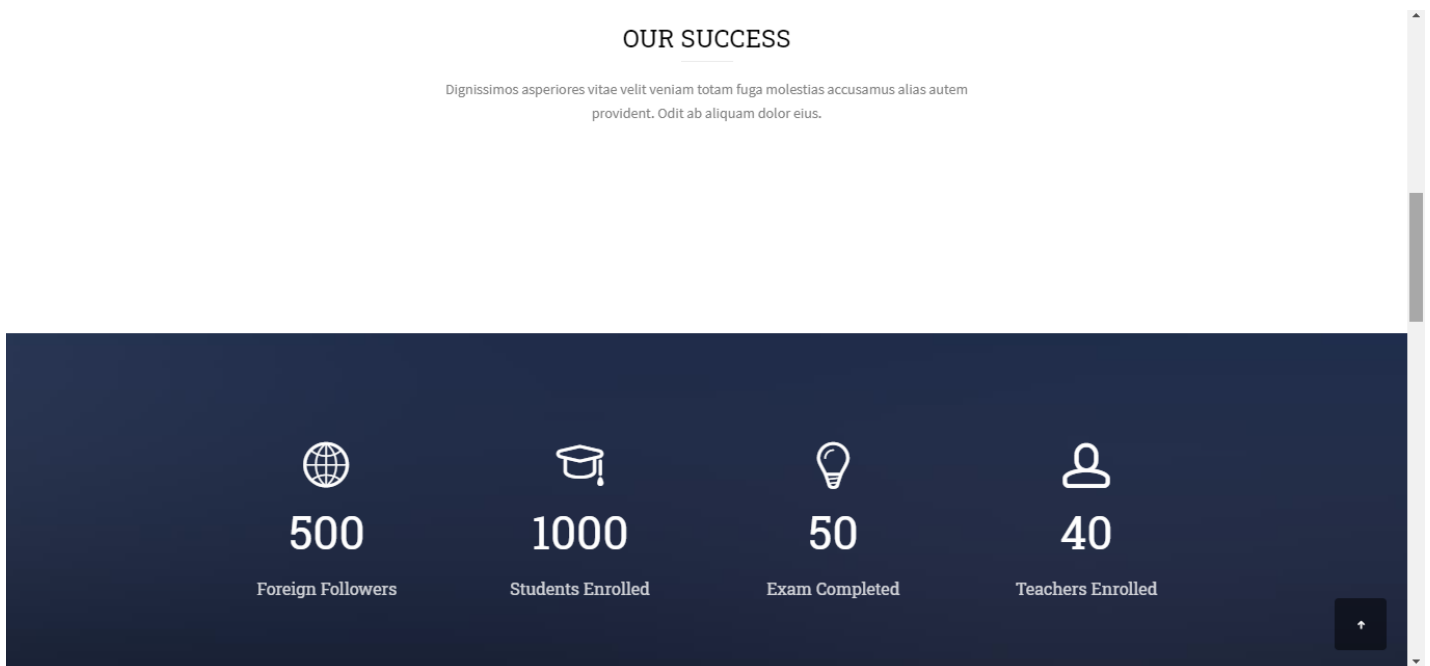
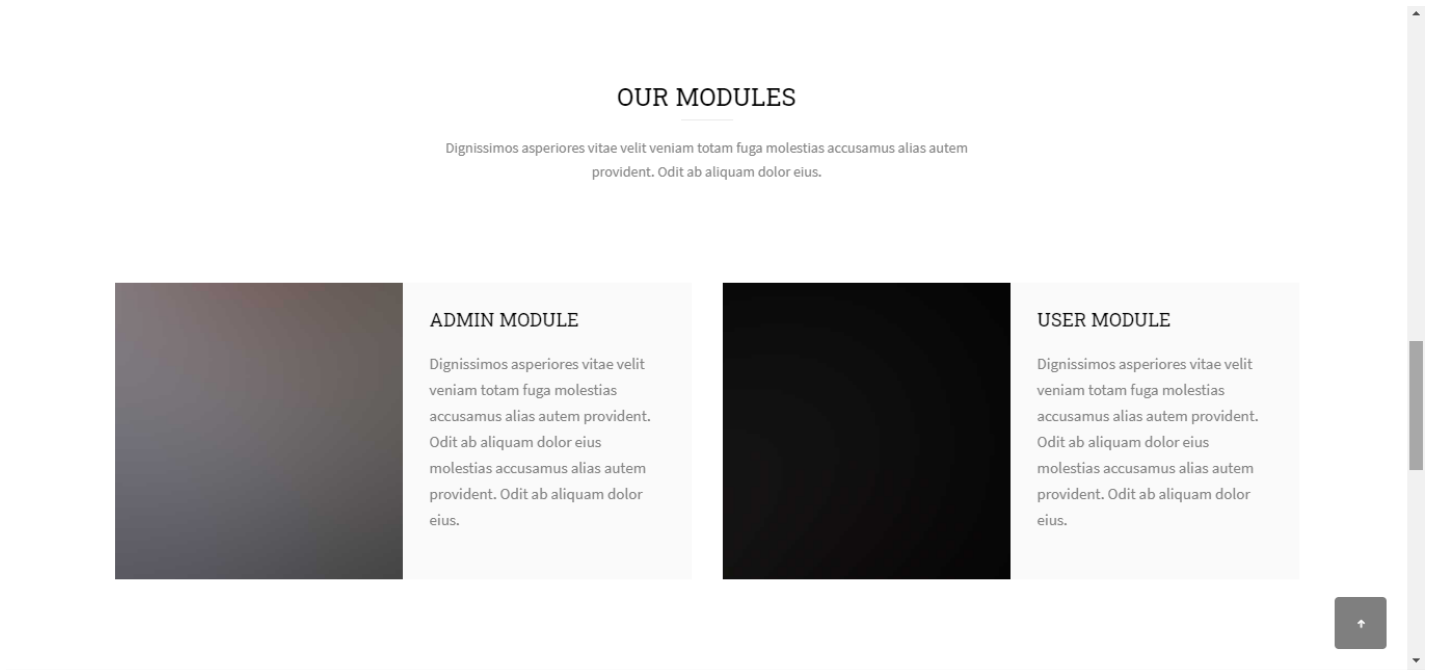
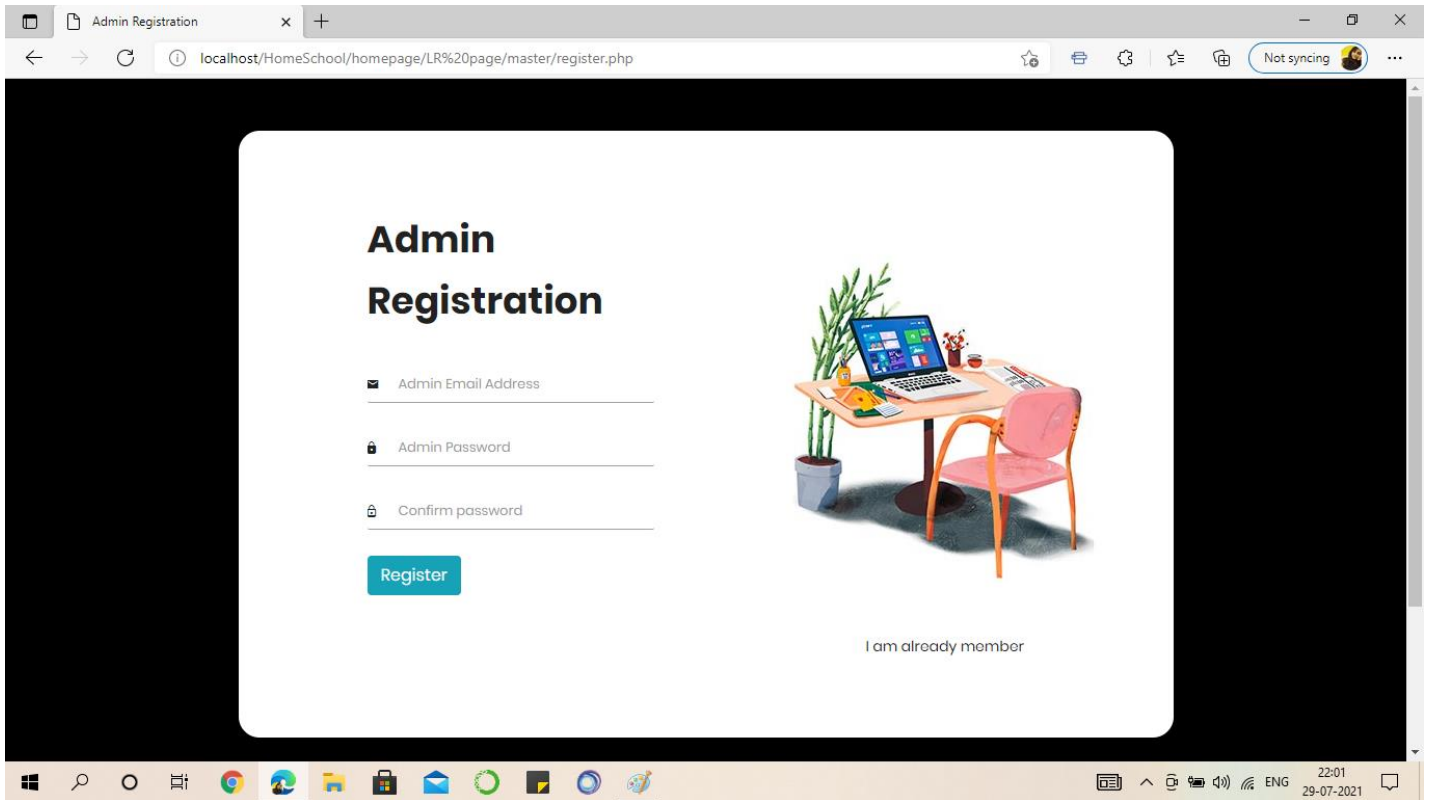


Fig. 7.2 HOMEPAGE 2

**Fig. 7.3 HOMEPAGE 3****ADMIN MODULE**



The screenshot shows a web browser window with the title 'Admin Registration'. The address bar displays 'localhost/HomeSchool/homepage/LR%20page/master/register.php'. The page content is centered on a white background with a dark blue border. On the left, there is a registration form with three input fields: 'Admin Email Address' (with an envelope icon), 'Admin Password' (with a lock icon), and 'Confirm password' (with a lock icon). Below these fields is a blue 'Register' button. To the right of the form is an illustration of a desk with a laptop, a potted plant, and a pink chair. Below the illustration, the text 'I am already member' is displayed as a link. The browser's taskbar at the bottom shows various application icons and the system clock indicating 22:01 on 29-07-2021.

Admin Registration

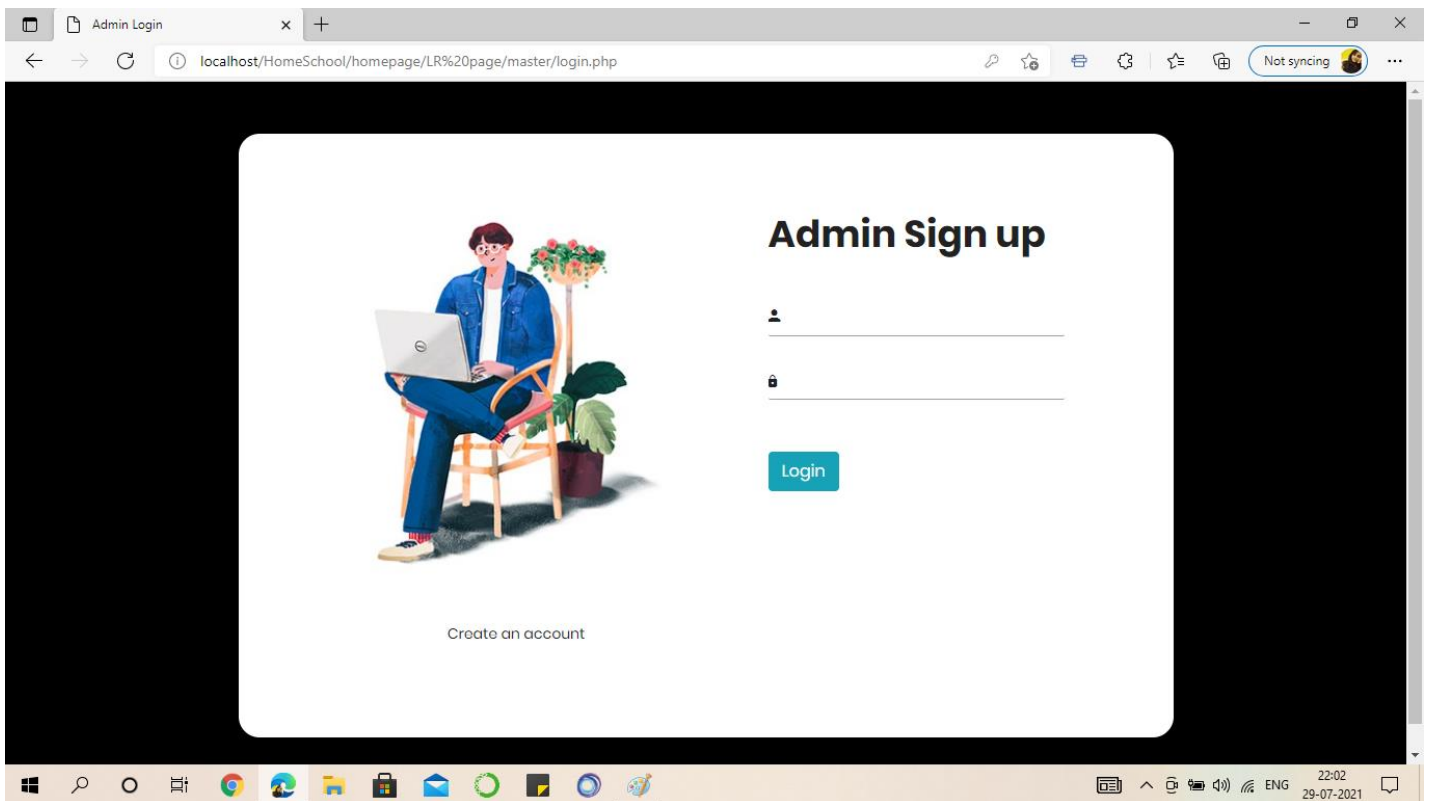
Admin Email Address

Admin Password

Confirm password

Register

I am already member

Fig. 7.4 ADMIN REGISTRATION

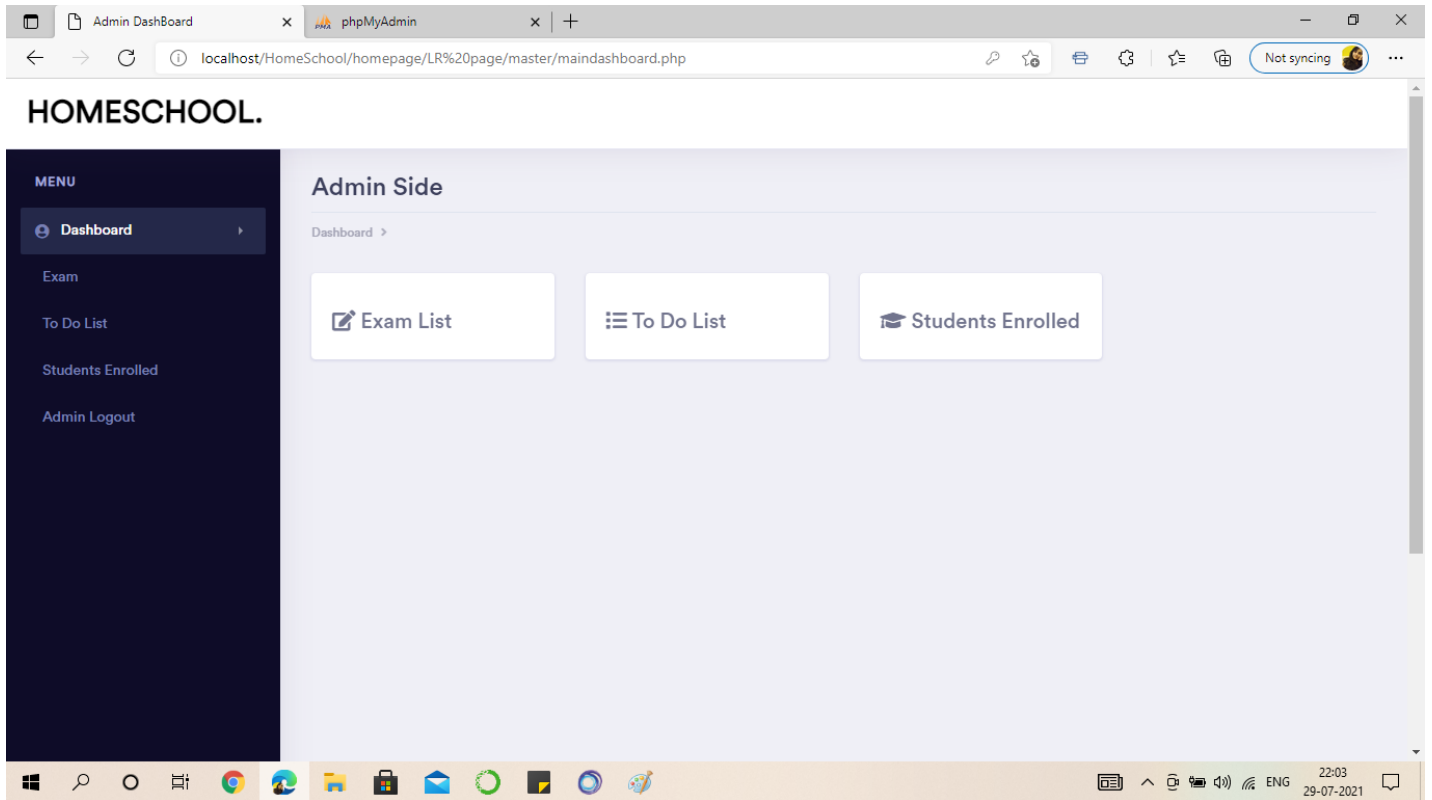
The screenshot shows a web browser window with the title 'Admin Login'. The address bar displays 'localhost/HomeSchool/homepage/LR%20page/master/login.php'. The page content is centered on a white background with a dark blue border. On the left, there is an illustration of a person sitting on a pink chair, using a laptop, with a potted plant next to them. To the right of the illustration is a sign-up form with two input fields: a username field (with a person icon) and a password field (with a lock icon). Below these fields is a blue 'Login' button. Below the illustration, the text 'Create an account' is displayed as a link. The browser's taskbar at the bottom shows various application icons and the system clock indicating 22:02 on 29-07-2021.

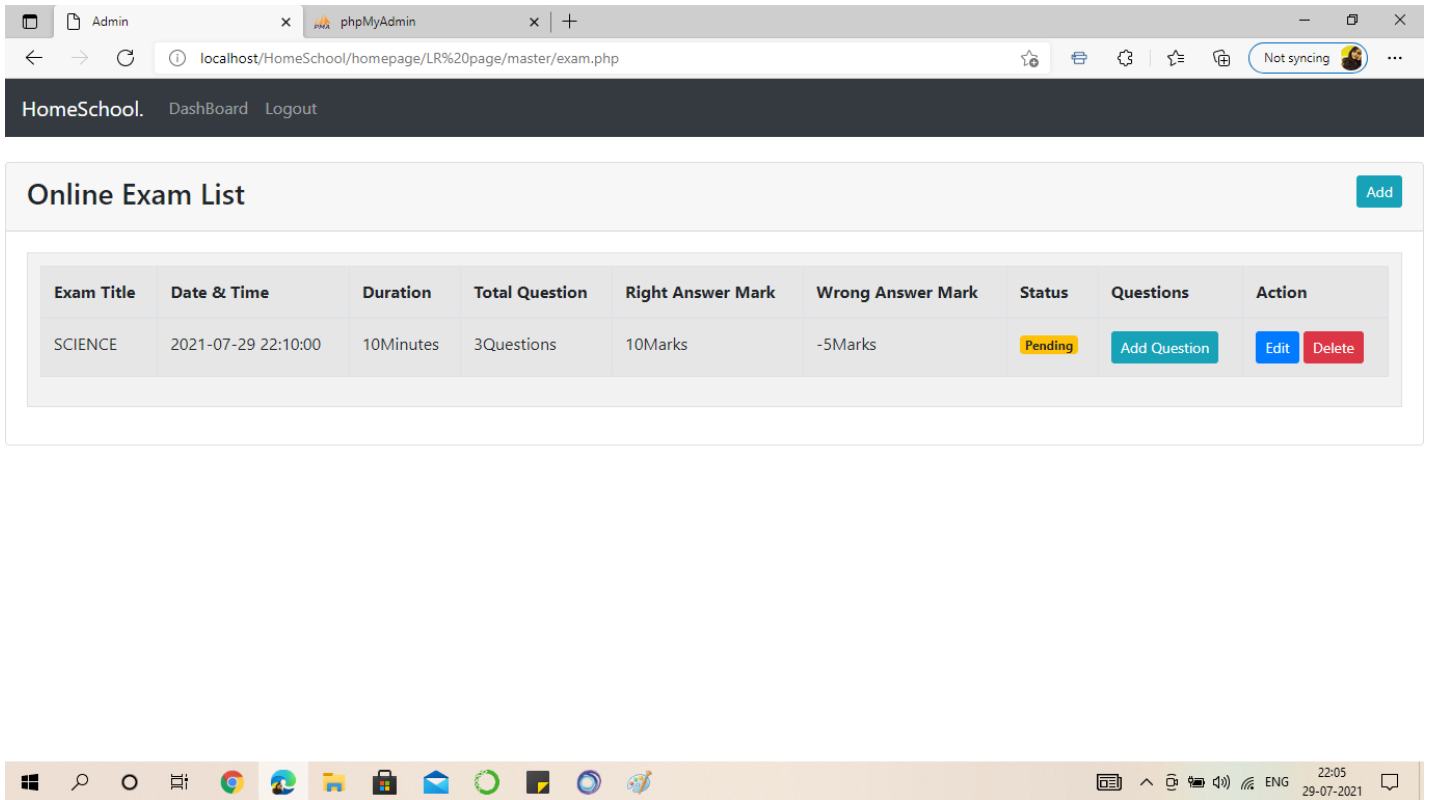
Admin Sign up

Login

Create an account

Fig. 7.5 ADMIN SIGNUP

**Fig. 7.6 ADMIN DASHBOARD**

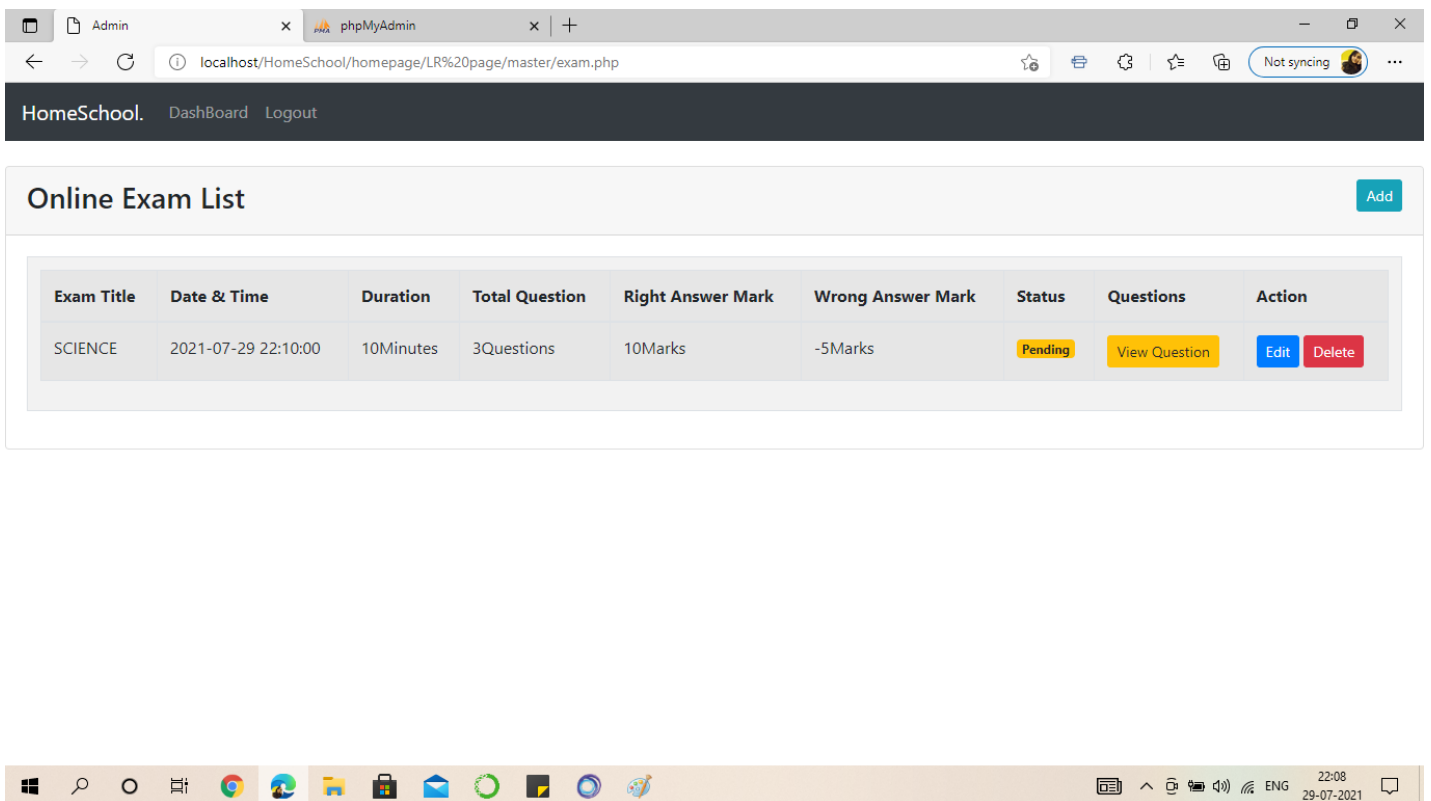


HomeSchool. DashBoard Logout

Online Exam List Add

Exam Title	Date & Time	Duration	Total Question	Right Answer Mark	Wrong Answer Mark	Status	Questions	Action
SCIENCE	2021-07-29 22:10:00	10Minutes	3Questions	10Marks	-5Marks	Pending	Add Question	Edit Delete

Fig. 7.7 EXAM LIST 1



HomeSchool. DashBoard Logout

Online Exam List Add

Exam Title	Date & Time	Duration	Total Question	Right Answer Mark	Wrong Answer Mark	Status	Questions	Action
SCIENCE	2021-07-29 22:10:00	10Minutes	3Questions	10Marks	-5Marks	Pending	View Question	Edit Delete

Fig. 7.8 EXAM LIST 2

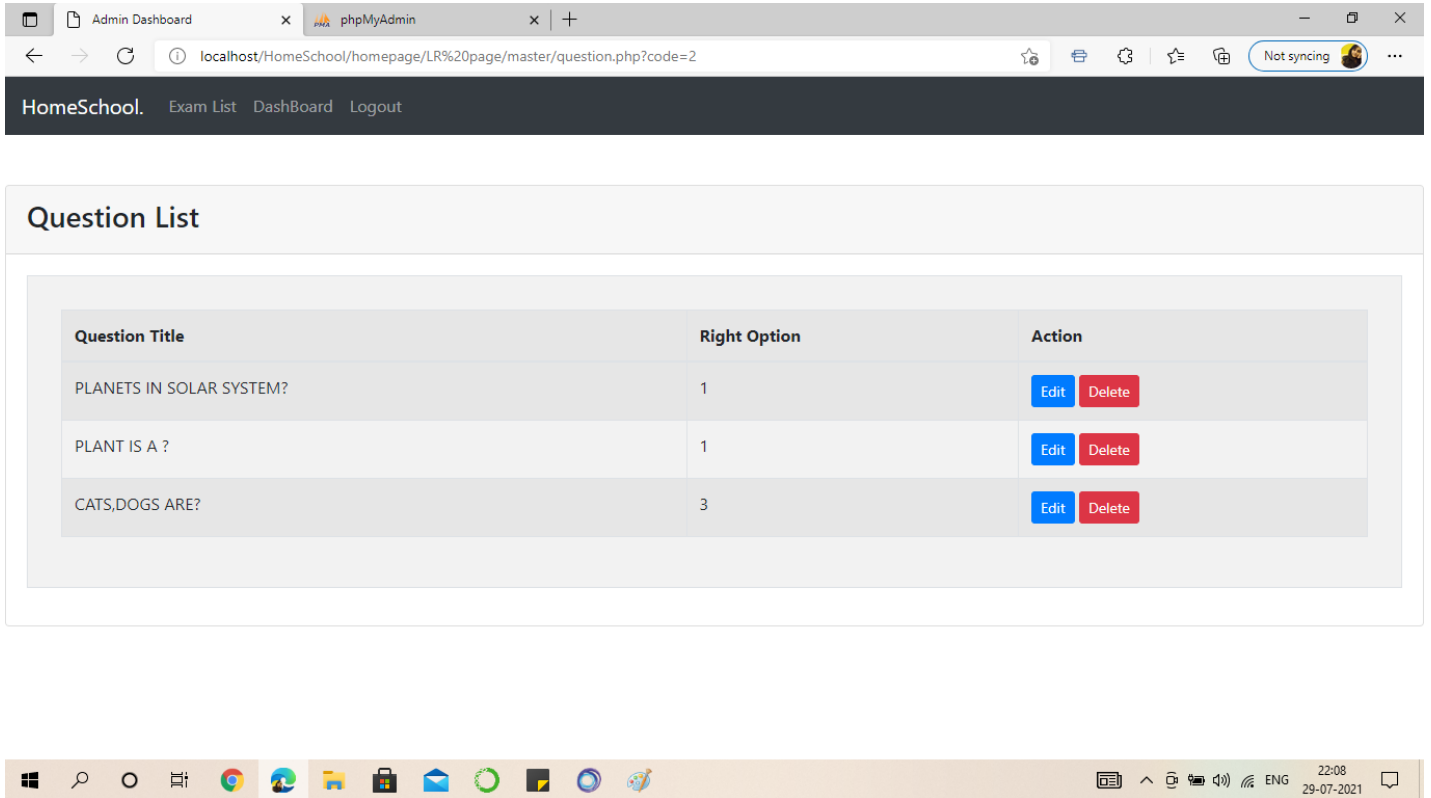


Fig. 7.9 QUESTION LIST

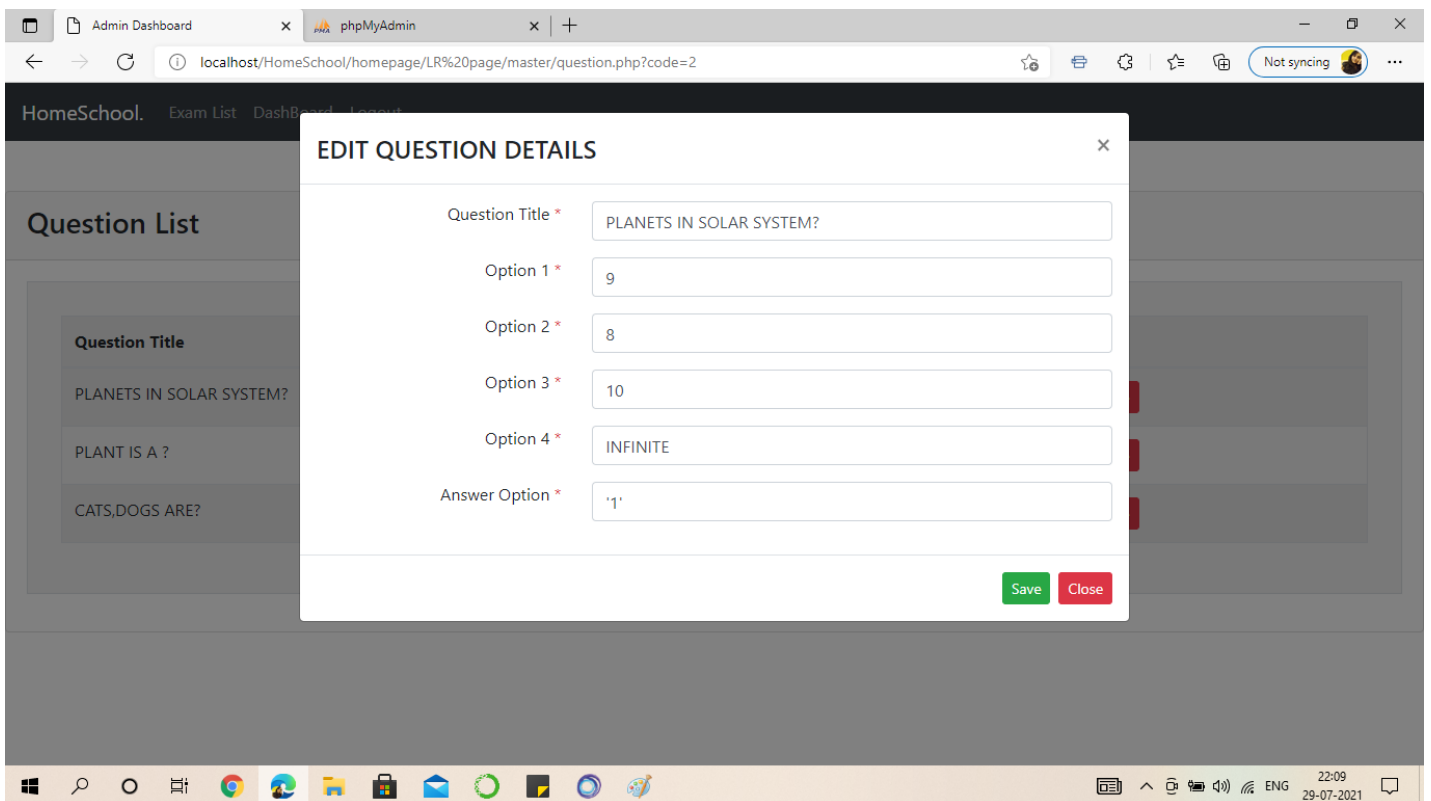


Fig. 7.10 EDIT QUESTION DETAILS

The screenshot shows a web browser window with the URL `localhost/HomeSchool/homepage/LR%20page/master/exam.php`. The page title is "Online Exam List" with an "Add" button. Below the title is a table with the following data:

Exam Title	Date & Time	Duration	Total Question	Right Answer Mark	Wrong Answer Mark	Status	Questions	Action
SCIENCE	2021-07-29 22:10:00	10Minutes	3Questions	10Marks	-5Marks	Completed	View Question	Result

The Windows taskbar at the bottom shows the time as 22:20 on 29-07-2021.

Fig. 7.11 EXAM LIST 3

The screenshot shows a web browser window with the URL `localhost/HomeSchool/homepage/LR%20page/master/admin_exam_result.php?code=5081`. The page title is "Exam Result" with a "PDF" button. Below the title is a table with the following data:

User Name	Attendance Status	Marks
Vaidehi Patel	Present	15

The Windows taskbar at the bottom shows the time as 22:21 on 29-07-2021.

Fig. 7.12 EXAM RESULT 1

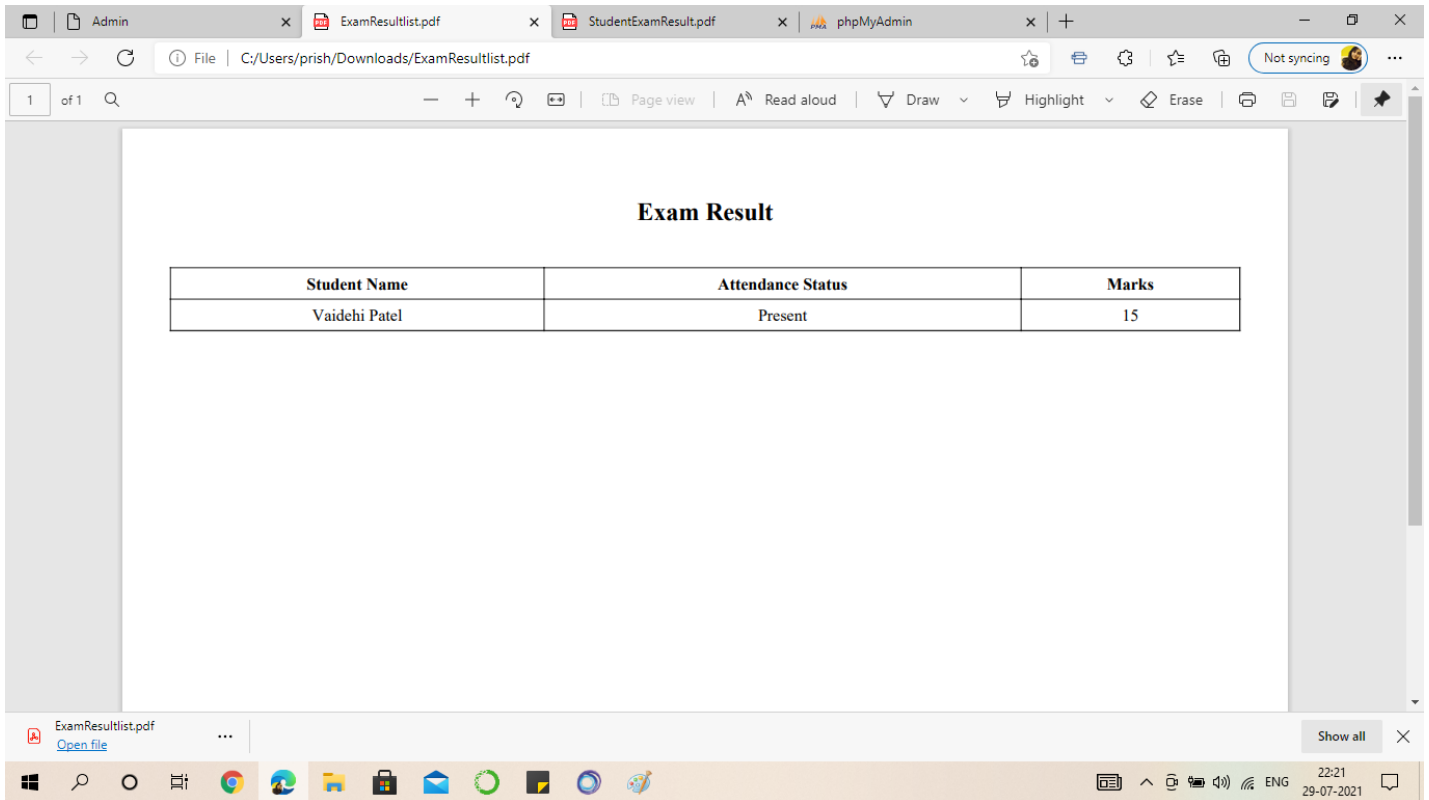


Fig. 7.13 EXAM RESULT PDF

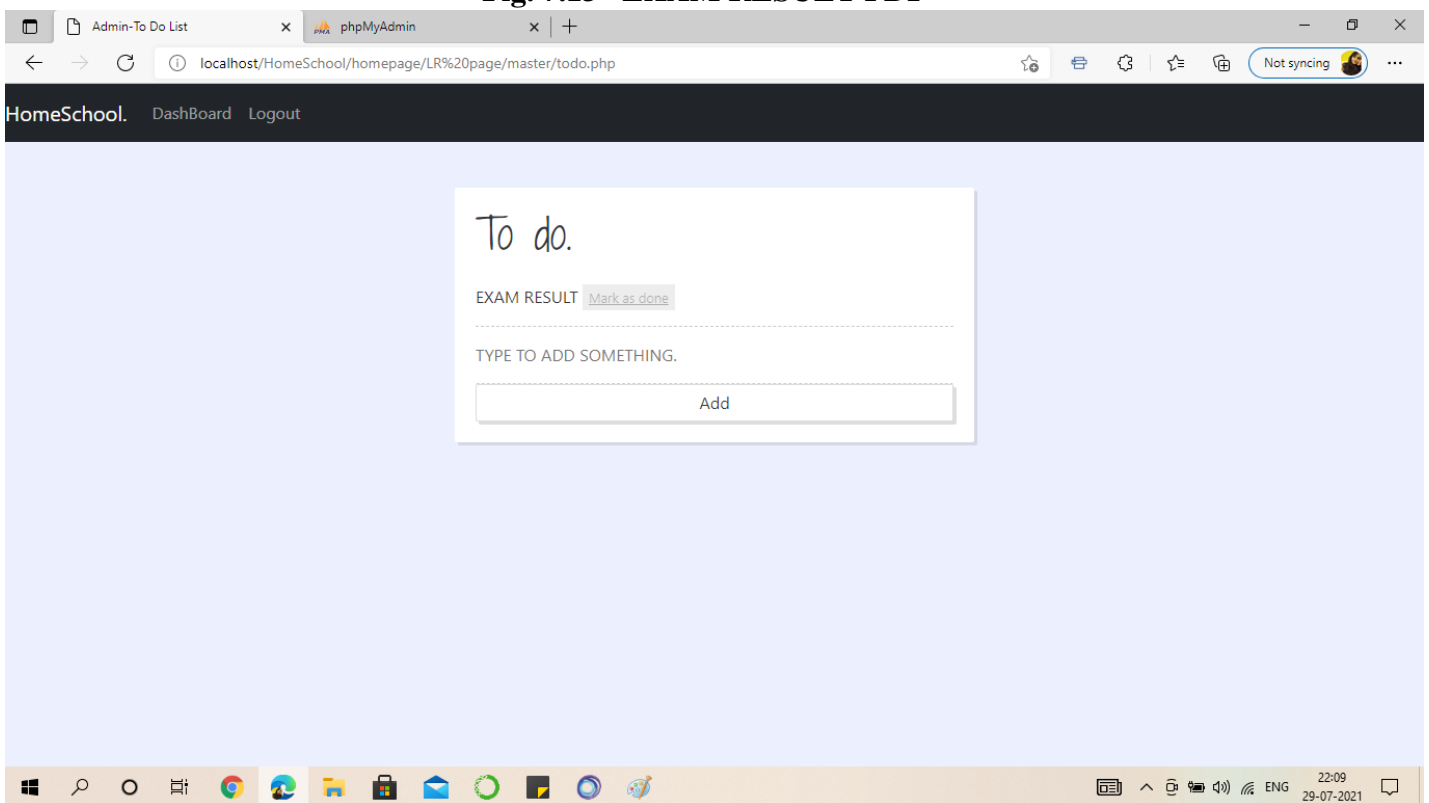
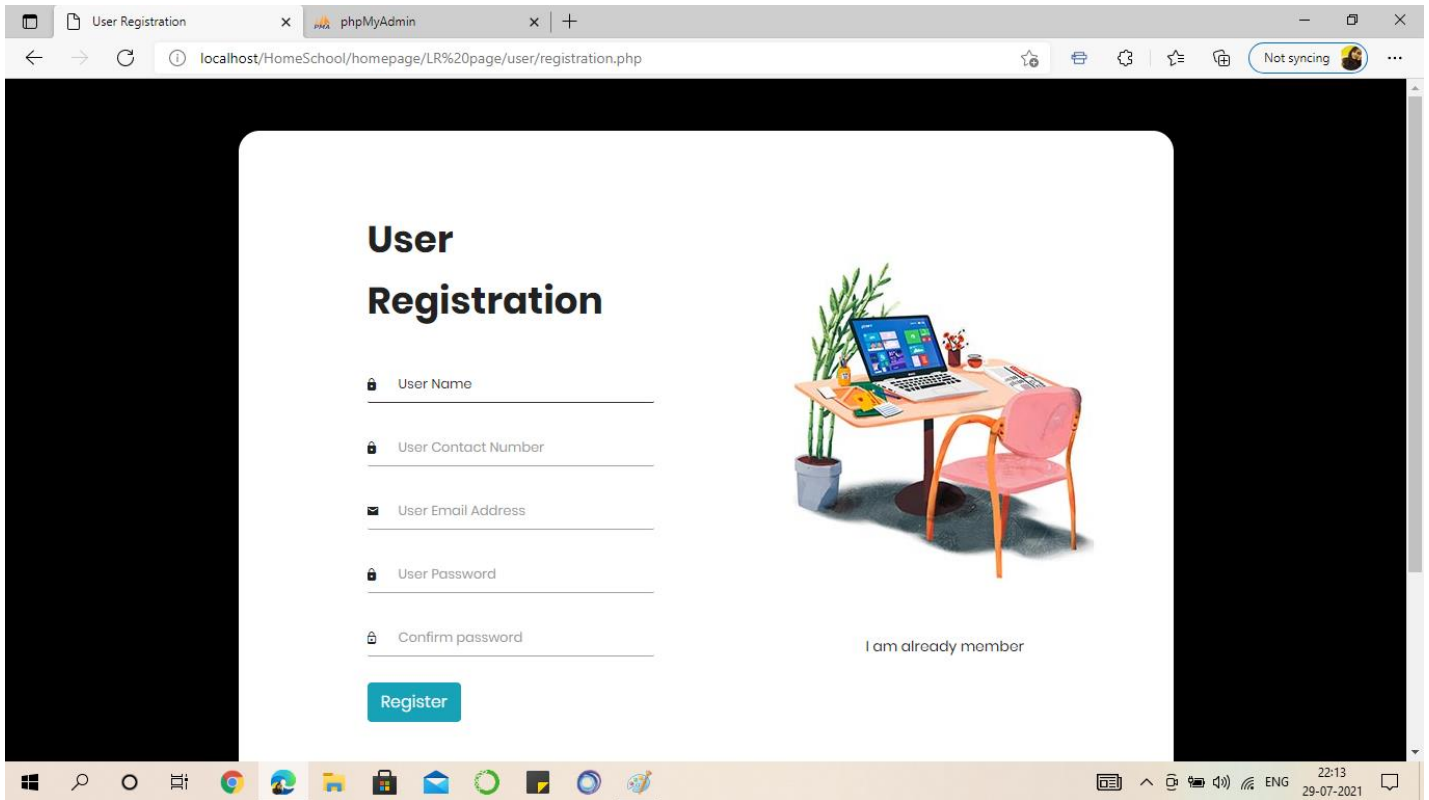


Fig. 7.14 TO DO

User Module



The screenshot shows a web browser window with two tabs: 'User Registration' and 'phpMyAdmin'. The address bar displays 'localhost/HomeSchool/homepage/LR%20page/user/registration.php'. The page content is a registration form titled 'User Registration' in a large, bold, black font. To the right of the form is an illustration of a desk with a laptop, a potted plant, and a pink chair. The form includes five input fields, each with a lock icon: 'User Name', 'User Contact Number', 'User Email Address', 'User Password', and 'Confirm password'. Below these fields is a blue 'Register' button. At the bottom right of the form area, there is a link that says 'I am already member'. The browser's taskbar at the bottom shows various icons and the system clock indicating 22:13 on 29-07-2021.

User Registration

User Name

User Contact Number

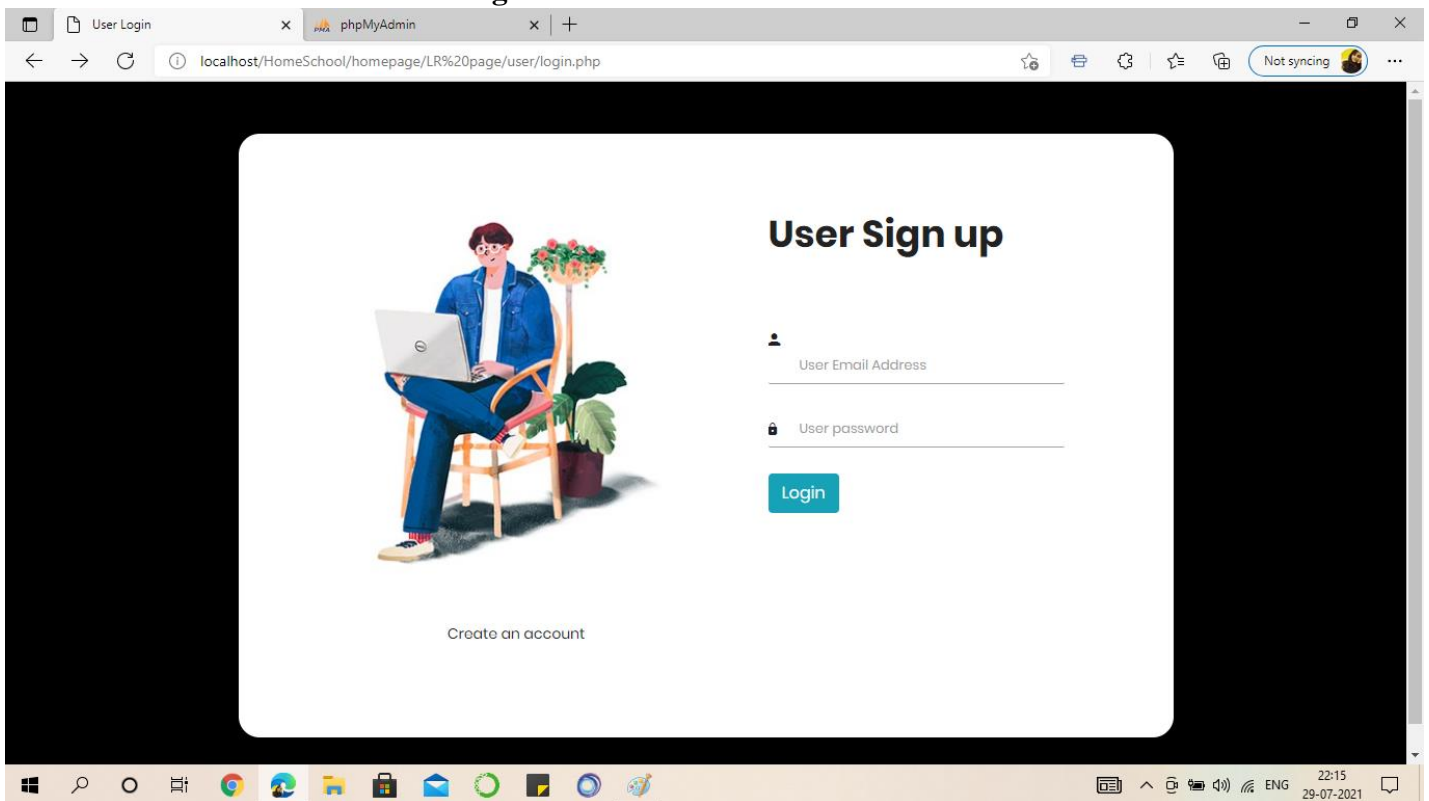
User Email Address

User Password

Confirm password

Register

I am already member

Fig. 7.15 USER REGISTRATION

The screenshot shows a web browser window with two tabs: 'User Login' and 'phpMyAdmin'. The address bar displays 'localhost/HomeSchool/homepage/LR%20page/user/login.php'. The page content is a sign-up form titled 'User Sign up' in a large, bold, black font. To the left of the form is an illustration of a person sitting in a chair, using a laptop, with a potted plant next to them. The form includes two input fields, each with a lock icon: 'User Email Address' and 'User password'. Below these fields is a blue 'Login' button. At the bottom left of the form area, there is a link that says 'Create an account'. The browser's taskbar at the bottom shows various icons and the system clock indicating 22:15 on 29-07-2021.

User Sign up

User Email Address

User password

Login

Create an account

Fig. 7.16 USER SIGN UP

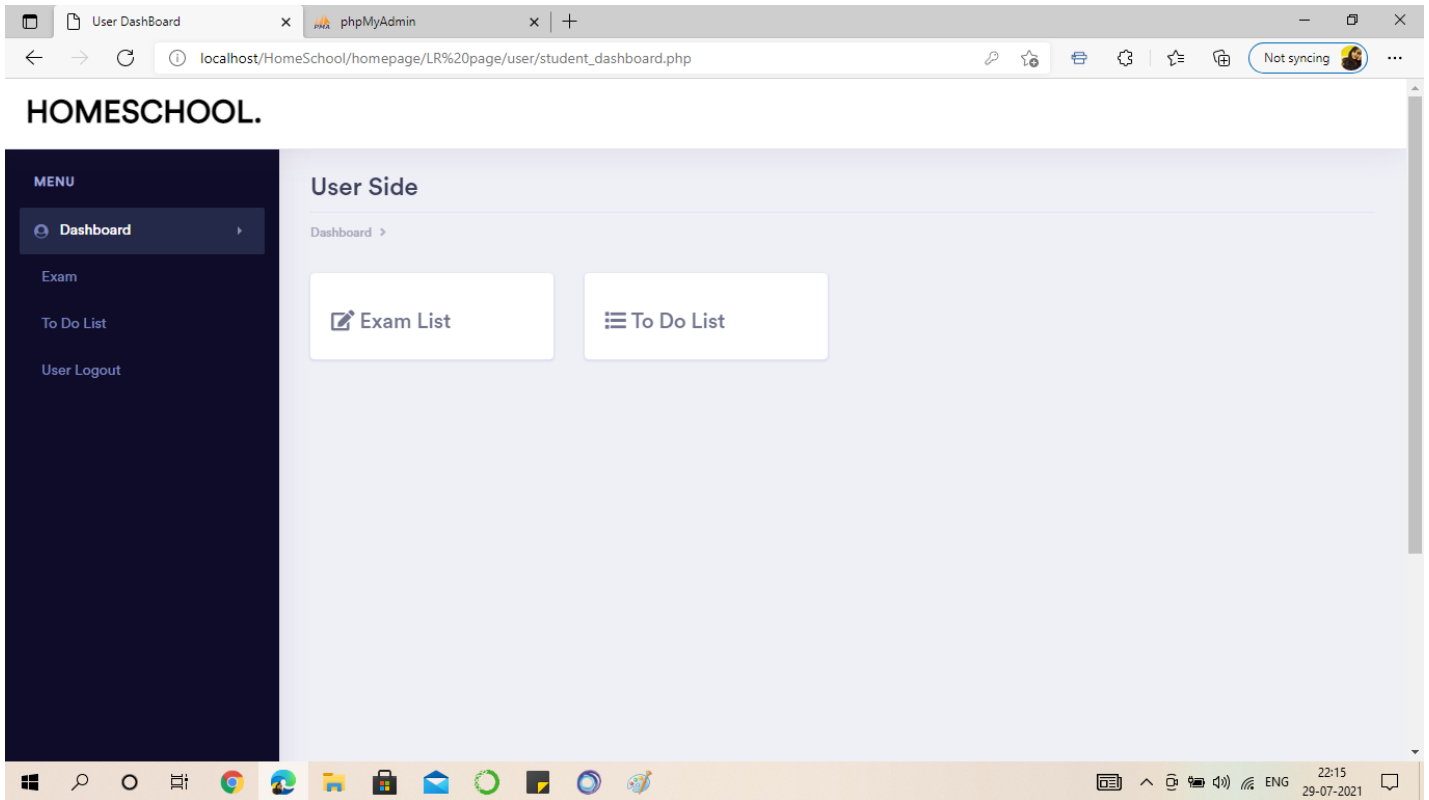


Fig. 7.17 USER DASHBOARD

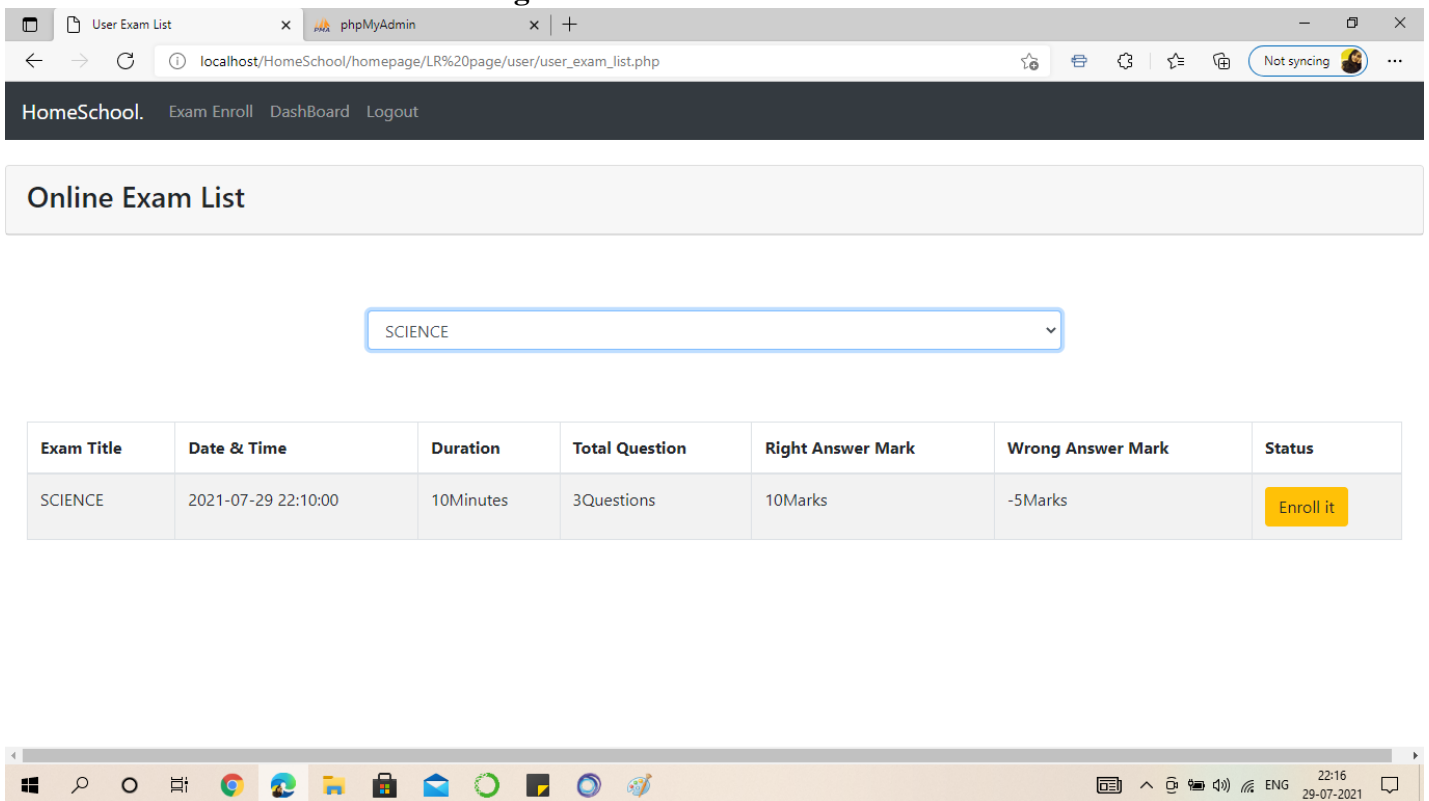


Fig. 7.18 USER EXAM ENROLL 1

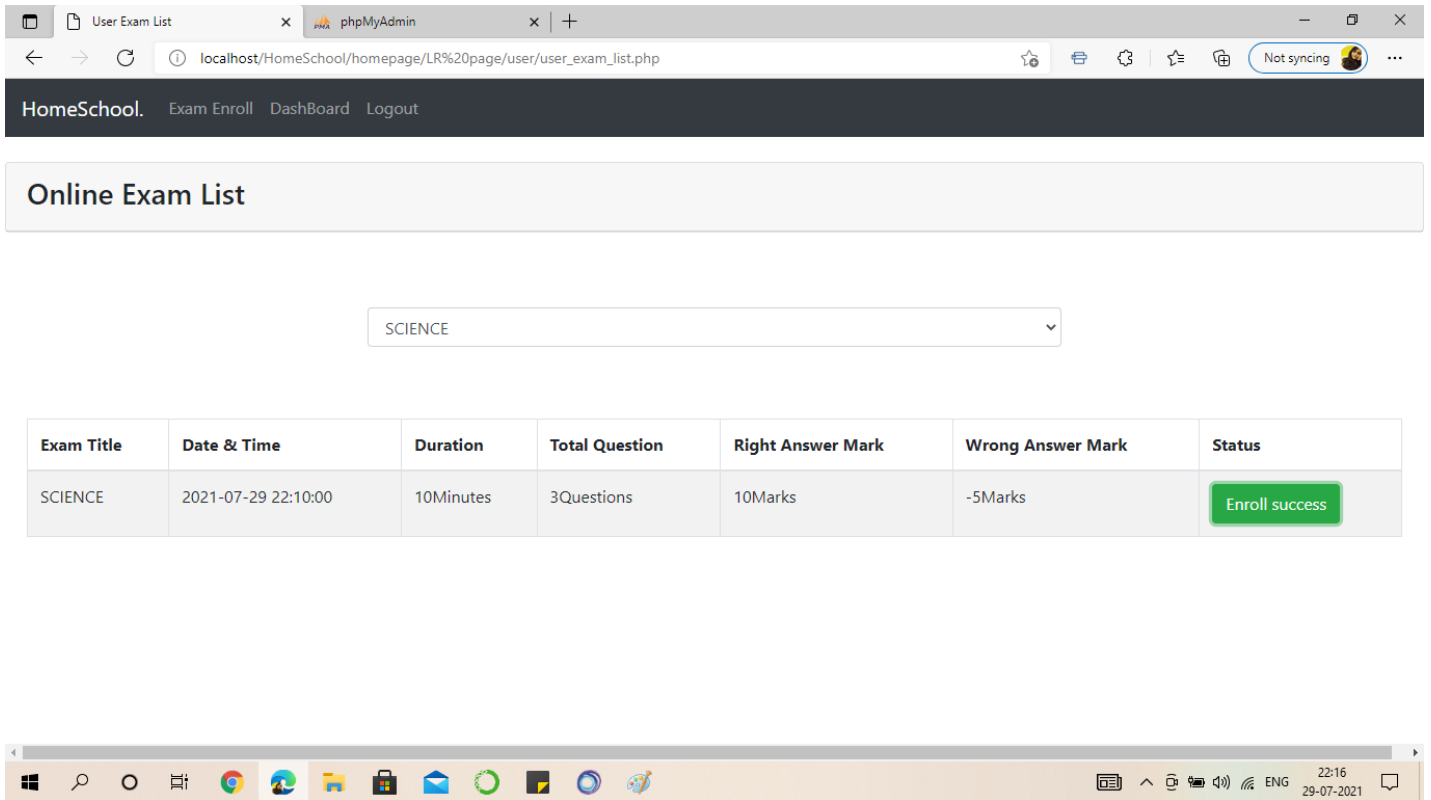


Fig. 7.19 USER EXAM ENROLL 2

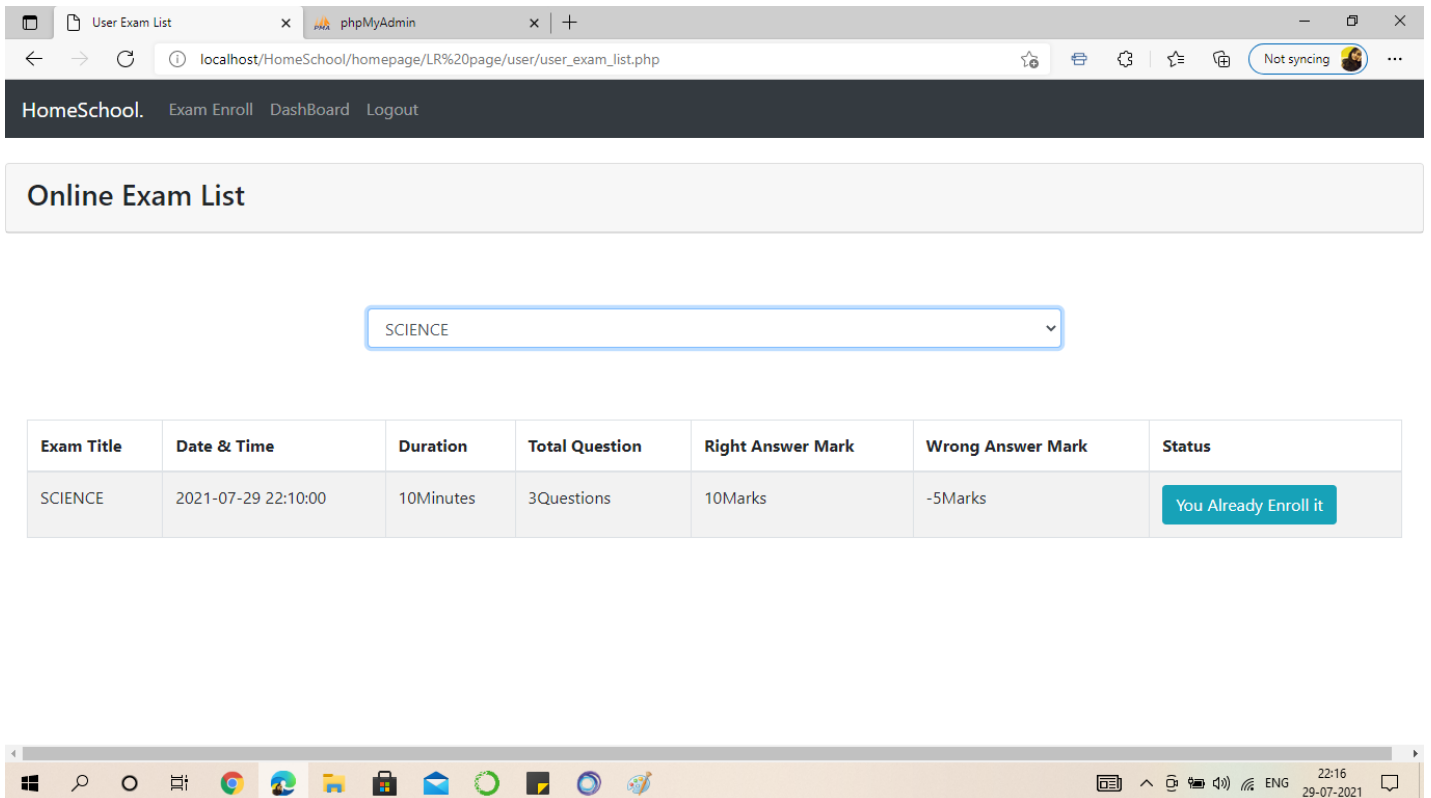


Fig. 7.20 USER EXAM ENROLL 3

The screenshot shows a web browser window with the URL `localhost/HomeSchool/homepage/LR%20page/user/enroll_exam.php`. The page title is 'HomeSchool.' and it includes a 'Logout' link. The main content area is titled 'User Enrolled Exam List' and contains a table with the following data:

Exam Title	Date & Time	Duration	Total Question	Right Answer Mark	Wrong Answer Mark	Status	Action
SCIENCE	2021-07-29 22:10:00	10Minutes	3Questions	10Marks	-5Marks	Started	View Exam

The browser's taskbar at the bottom shows the Windows logo, search icon, and several application icons. The system tray on the right indicates the time as 22:17 on 29-07-2021 and the language as ENG.

Fig. 7.21 ENROLLED EXAM LIST

The screenshot shows a web browser window with the URL `localhost/HomeSchool/homepage/LR%20page/user/view_exam.php?code=5081`. The page title is 'HomeSchool.' and it includes a 'Logout' link. The main content area is titled 'User Details' and contains a table with the following data:

Name	Vaidehi Patel
Email ID	vaidehi@gmail.com

Below the user details, the exam interface is displayed. The question is 'PLANETS IN SOLAR SYSTEM?'. There are four radio button options: 9, 8, 10, and INFINITE. To the right of the question, there are two circular progress indicators. The first indicator is labeled 'MINUTES' and shows a value of 2. The second indicator is labeled 'SECONDS' and shows a value of 9. The browser's taskbar at the bottom shows the Windows logo, search icon, and several application icons. The system tray on the right indicates the time as 22:17 on 29-07-2021 and the language as ENG.

Fig. 7.23 EXAM 1

Name Vaidehi Patel

Email ID vaidehi@gmail.com

CATS, DOGS ARE?

☐ BIRDS
 ☐ WILD ANIMALS
 ☒ PET ANIMALS
 ☐ NONE

Submit

MINUTES 1

SECONDS 40

Fig. 7.24 EXAM 2

HomeSchool. Logout

RESULT

PDF

Question	Option 1	Option 2	Option 3	Option 4	Your Answer	Answer	Result	Marks
PLANETS IN SOLAR SYSTEM?	9	8	10	INFINITE	option2	option1	Wrong	-5
PLANT IS A ?	LIVING THING	NON-LIVING THING	INTERMEDIATE	NONE	option1	option1	Right	+10
CATS, DOGS ARE?	BIRDS	WILD ANIMALS	PET ANIMALS	NONE	option3	option3	Right	+10
Total Marks								15

Fig. 7.25 RESULT

The screenshot shows a PDF document titled 'StudentExamResult.pdf' open in a viewer. The document contains a student's information and an exam result table.

Student Name	Vaidehi Patel
Student Email ID	vaidehi@gmail.com

Exam Result

Question	Option 1	Option 2	Option 3	Option 4	Your Answer	Answer	Marks
PLANETS IN SOLAR SYSTEM?	9	8	10	INFINITE	option2	option1	-5
PLANT IS A ?	LIVING THING	NON-LIVING THING	INTERMEDIATE	NONE	option1	option1	+10
CATS, DOGS ARE?	BIRDS	WILD ANIMALS	PET ANIMALS	NONE	option3	option3	+10
Total Marks							15

Fig. 7.26 RESULT PDF

CHAPTER 8: PROJECT LIMITATION

Limitations

- In case of poor or slow internet connection, the process of exam will take a while.
- This system has been designed to meet general requirements of online exam process so it too has some limitation. These limitations can be enhanced in future updates.
- Online examination supports only multiple choice questions and no other format of questions like true false or theory type questions. So this system cannot work for theoretical type questions. This will do injustice to the users who are sometime aware of the concept but not sure about the exact answer. This feature can be added in the system with little changes.
- Online examination portal does not support for adding image with the question. So questions containing diagrams can not be saved in this system.

CHAPTER 9: PROJECT OUTCOMES

EXPECTED OUTCOMES

- Put less efforts in organizing exam and conducting one.
- Instant downloadable PDF of the exam result both on user as well as admin side.
- Instant rank wise downloaded PDF with student details and result.
- Manage the exam easily.

CHAPTER 10: FUTURE ENHANCEMENTS

Future Enhancement

- The interface can still be improved.
- The website can be made more personalized for the user.
- This system will also work for theoretical type questions. This will do justice to the users who are sometime aware of the concept but not sure about the exact answer
- Online examination portal will support adding image with the question. So questions containing diagrams can be saved in this system.
- Verification email will be sent at the time of registration.

CHAPTER 11: REFERENCES

BOOKS REFERRED:

- Computer Science by Sumita Arora
- Database System Concepts by Abraham Silberschatz, Henry F. Korth and S. Sudarshan

ONLINE SOURCES AND REFERENCES:

- <https://www.javatpoint.com/ajax-tutorial>
- <https://github.com/dompdf/dompdf>
- <https://datatables.net/>