

# Credit Card Transaction Report

Q4

Q3

Q2

Q1

Week\_Start\_Date

All

Revenue

56.52M

Transactions

46M

Transaction Count

667K

Interest

7.98M

Gold

Blue

Silver

Platinum

F

M

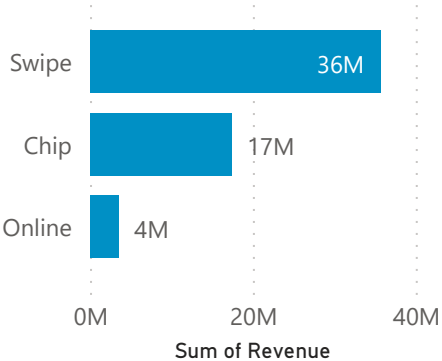
Med

Low

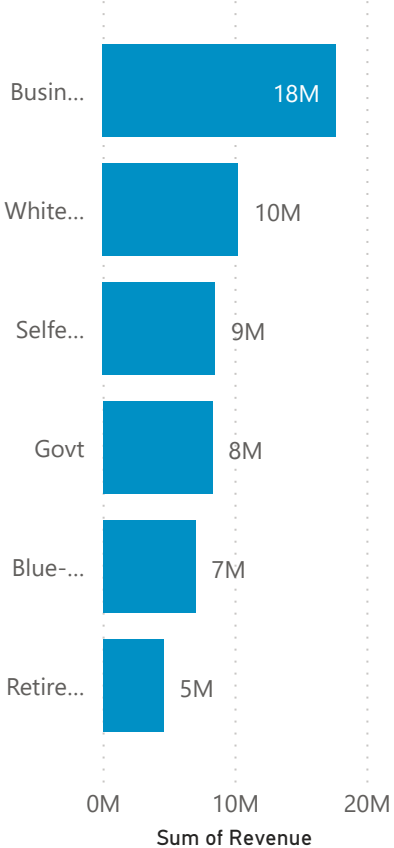
High

Card_Category	Sum of Revenue	Sum of Total_Trans_Amt	Sum of Interest_Earned
Blue	4,71,88,611.62	37840749	66,14,172.62
Gold	25,33,682.16	2091362	3,84,755.16
Platinum	11,35,608.05	953314	1,61,629.05
Silver	56,59,108.98	4647596	8,21,922.98
Total	5,65,17,010.81	45533021	79,82,479.81

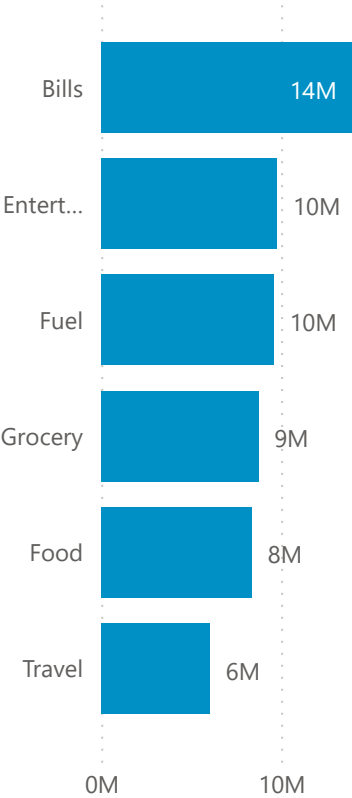
Revenue by Chips



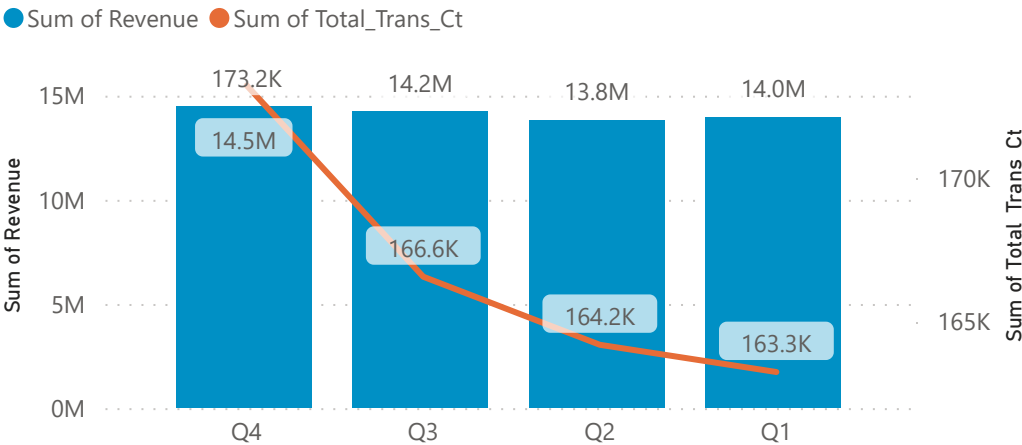
Revenue by Customer Job



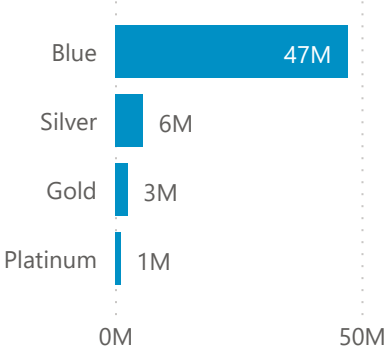
Revenue by Expenditure Type



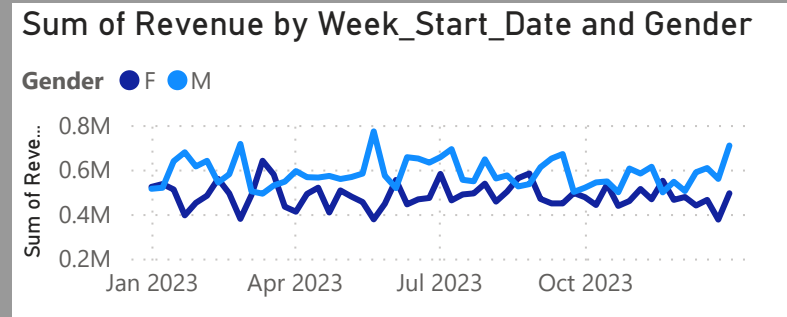
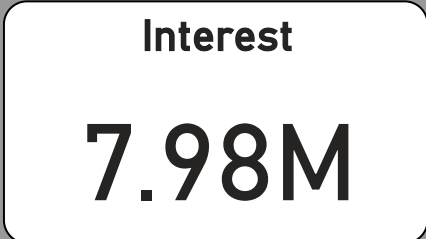
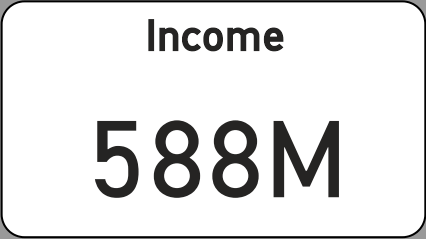

QTR Revenue & Total Transaction



Revenue by Customer Job



# Credit Card Customer Report



Sum of Revenue	Sum of Total_Trans_Amt	Sum of Interest_Earned	Customer_Job
1,76,97,472.01	14538883	25,84,604.01	Businessman
1,02,83,123.92	8359688	14,64,690.92	White-collar
83,35,533.84	6701573	11,82,230.84	Govt
85,42,826.40	6640301	11,41,510.40	Selfemployeed
70.40.606.42	5602930	9.67.751.42	Blue-collar
5,65,17,010.81	45533021	79,82,479.81	

