

RADISSON HOSPITALITY ANALYSIS

\$1,708.77M

57.87%

134.59K

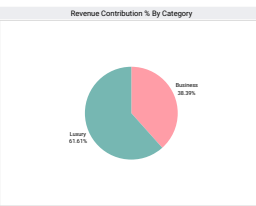
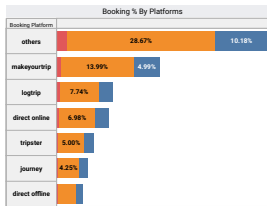
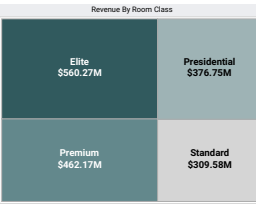
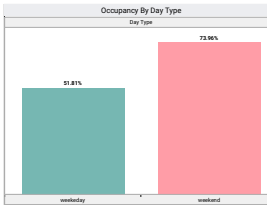
All Day Type

Day Type

☒ weekend

| Revenue Split By City | | | | |
|-----------------------|---------|--------|---------------|--------|
| Property Name | | | | |
| Radisson Bay | 19.96% | 26.63% | 21.70% | 31.70% |
| Radisson Blu | 28.34% | 21.48% | 22.21% | 27.97% |
| Radisson City | 30.79% | 21.35% | 19.22% | 28.65% |
| Radisson Ensisla | 66.32% | | 14.94% 18.74% | |
| Radisson Grands | 35.33% | 21.86% | 25.76% | |
| Radisson Palace | 33.38% | 14.75% | 29.31% | 22.56% |
| Radisson Savaara | 100.00% | | | |

| Occupancy Split By City | | | | |
|-------------------------|---------|--------|--------|--------|
| Property Name | | | | |
| Radisson Bay | 19.64% | 28.46% | 23.41% | 28.49% |
| Radisson Blu | 27.03% | 25.85% | 26.05% | 21.06% |
| Radisson City | 22.19% | 27.82% | 22.46% | 27.53% |
| Radisson Exotica | 57.13% | 19.33% | 23.54% | |
| Radisson Grands | 24.52% | 24.31% | 30.77% | 20.40% |
| Radisson Palace | 27.59% | 22.15% | 27.74% | 22.52% |
| Radisson Seasons | 100.00% | | | |



| Property by Key Metrics | | | | | | |
|-------------------------|------------|-----------|----------|-----------------|-------------|--------------------|
| Property Name | Property 1 | Revenue | Capacity | Successful Bids | Occupancy % | Canceled Booking % |
| Radisson Bay | 19662 | \$26,486 | 9,018 | 4,323 | 53.8% | 25.27% |
| | 17962 | \$31,914 | 7,808 | 3,434 | 43.6% | 24.7% |
| | 19662 | \$62,268 | 11,132 | 5,231 | 65.61% | 24.73% |
| | 19662 | \$56,480 | 6,892 | 3,012 | 65.81% | 24.31% |
| | 19662 | 137,558 | 6,716 | 4,818 | 65.76% | 24.33% |
| Radisson Blu | 17961 | \$73,706 | 8,844 | 4,163 | 60.26% | 24.34% |
| | 19661 | \$52,949 | 7,680 | 3,455 | 65.65% | 24.17% |
| | 19661 | 272,590 | 10,264 | 5,726 | 62.32% | 24.63% |
| Radisson City | 19660 | \$34,504 | 8,740 | 4,082 | 52.76% | 24.18% |
| | 17960 | \$88,006 | 11,316 | 6,013 | 53.14% | 25.06% |
| | 19660 | \$81,059 | 10,038 | 4,538 | 55.14% | 24.61% |
| | 19660 | \$81,059 | 11,026 | 5,079 | 55.52% | 24.61% |
| | 19659 | \$118,658 | 9,138 | 5,279 | 65.65% | 24.61% |
| Radisson Ecoxia | 17959 | \$49,322 | 6,302 | 3,442 | 60.16% | 24.61% |
| | 18559 | \$47,640 | 11,778 | 5,205 | 64.62% | 24.42% |
| | 19559 | \$60,029 | 8,740 | 4,230 | 53.23% | 24.42% |
| Radisson Grand | 19558 | \$39,046 | 4,764 | 2,123 | 55.51% | 25.06% |
| | 19558 | \$41,226 | 5,844 | 2,584 | 55.84% | 25.04% |
| | 18558 | \$46,258 | 6,072 | 4,145 | 65.17% | 25.06% |

