

BANK LOAN REPORT



Total Loan Application

38.6K

MTD
4.3k

MOM
6.9%

Total Funded Amount

\$435.8M

MTD
\$54.0M

MOM
13.0%

Total Amount Received

\$473.1M

MTD
\$58.1M

MOM
15.8%

Average Interest Rate

12.0%

MTD
12.4%

MOM
0.4%

Average DTI

13.3%

MTD
13.7%

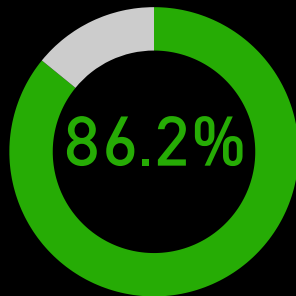
MOM
0.4%

Summary

Overview

Details

Good Loan Issued



Good Loan Applications

33.2K

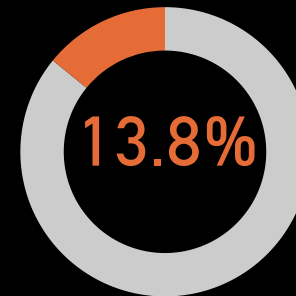
Good Loan Funded Amount

\$370.2M

Good Loan Received Amount

\$435.8M

Bad Loan Issued



Bad Loan Applications

5.3K

Bad Loan Funded Amount

65.5M

Bad Loan Received Amount

37.3M

State :

All

Grade :

All

Good vs Bad...

All

Loan Status

loan_status	Count of id	Sum of loan amount	Sum of total payment	MTD Total Funded Amount	MTD_Received_Amount	Average of int. rate	Average of dti
Charged Off	5333	6,55,32,225	\$3,72,84,763	\$87,32,775	\$53,24,211	13.88%	14.00%
Current	1098	1,88,66,500	\$2,41,99,914	\$39,46,625	\$49,34,318	15.10%	14.72%
Fully Paid	32145	35,13,58,350	\$41,15,86,256	\$4,13,02,025	\$4,78,15,851	11.64%	13.17%
Total	38576	43,57,57,075	\$47,30,70,933	\$5,39,81,425	\$5,80,74,380	12.05%	13.33%

BANK LOAN REPORT



Total Loan Application

38.6K

MTD

4.3k

MOM

6.9%

Total Funded Amount

\$435.8M

MTD

\$54.0M

MOM

13.0%

Total Amount Received

\$473.1M

MTD

\$58.1M

MOM

15.8%

Average Interest Rate

12.0%

MTD

12.4%

MOM

0.4%

Average DTI

13.3%

MTD

13.7%

MOM

0.4%

Summary

Overview

Details

State :

All

Grade :

All

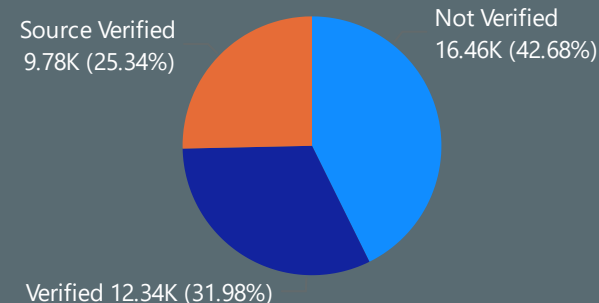
Good vs Ba...

All

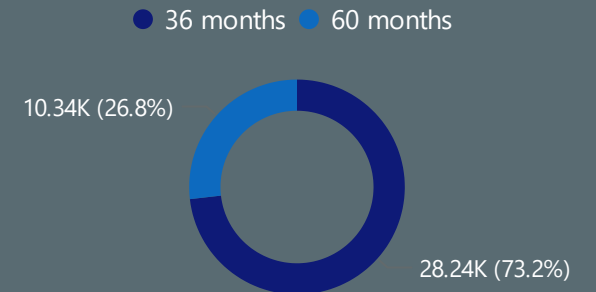
Total Loan Applications by Month Name



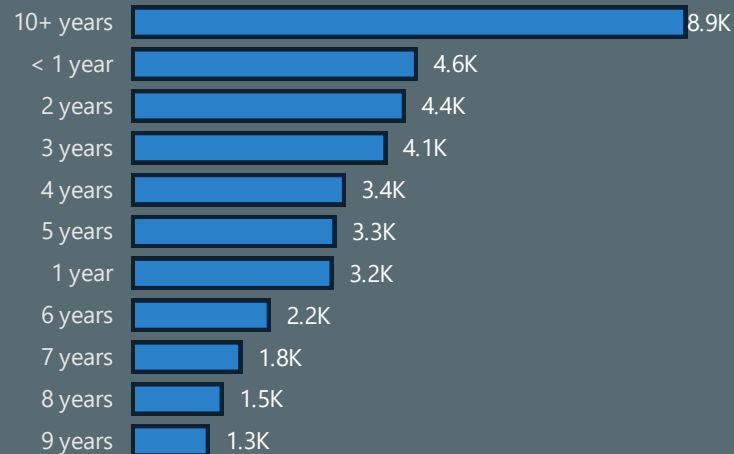
Total Loan Applications by Verification Status



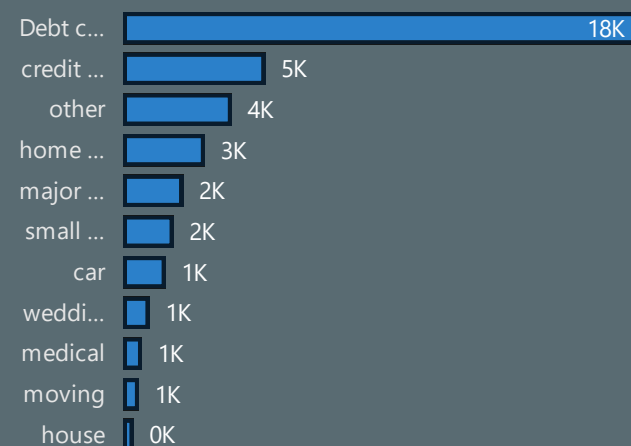
Total Loan Applications by Term



Total Loan Applications by Employee Length



Total Loan Applications by Purpose



Total Loan Applications by Home Ownership--



BANK LOAN REPORT



Total Loan Application

38.6K

MTD

4.3k

MOM

6.9%

Total Funded Amount

\$435.8M

MTD

\$54.0M

MOM

13.0%

Total Amount Received

\$473.1M

MTD

\$58.1M

MOM

15.8%

Average Interest Rate

12.0%

MTD

12.4%

MOM

0.4%

Average DTI

13.3%

MTD

13.7%

MOM

0.4%

Summary

Overview

Details

State :

All

Grade :

All

Good vs Ba...

All

id	Purpose	Home_Ownershi	Grade	Sub_Grad	Issue_Date	Loan_Amount	Int_Rate	Installment	Total_Paymen
632417	small business	OWN	F	F1	11 May 2021	35000	0.20	932.17	10430
653921	renewable_energy	MORTGAGE	D	D5	11 March 2021	35000	0.16	851.51	39846
668166	credit card	MORTGAGE	G	G2	11 February 2021	35000	0.20	936.66	53494
670409	Debt consolidation	RENT	F	F3	11 February 2021	35000	0.19	907.73	49122
672549	credit card	MORTGAGE	E	E3	11 February 2021	35000	0.17	872.48	52349
672680	Debt consolidation	OWN	E	E1	11 February 2021	35000	0.16	858.59	35479
673070	Debt consolidation	MORTGAGE	E	E4	11 February 2021	35000	0.18	879.47	3511
673667	credit card	MORTGAGE	D	D5	11 February 2021	35000	0.16	851.51	41509
674426	Debt consolidation	MORTGAGE	F	F1	11 March 2021	35000	0.18	893.54	53612
674448	Debt consolidation	MORTGAGE	G	G2	11 February 2021	35000	0.20	936.66	56199
674846	home	MORTGAGE	C	C4	11 February 2021	35000	0.14	1,192.83	41819
674982	Debt consolidation	MORTGAGE	G	G4	11 February 2021	35000	0.21	951.21	14374
675763	home	MORTGAGE	E	E4	11 February 2021	35000	0.18	879.47	43703
676268	Debt consolidation	MORTGAGE	C	C1	11 February 2021	35000	0.13	1,173.91	41341
676756	Debt consolidation	MORTGAGE	E	E3	11 February 2021	35000	0.17	872.48	49760
676888	home	MORTGAGE	F	F1	11 March 2021	35000	0.18	893.54	53612