

Credit Card Customer Report

Revenue

55M

Interest

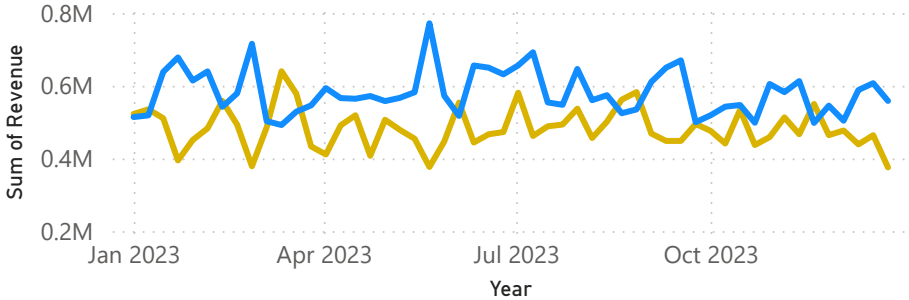
7.84M

CSS

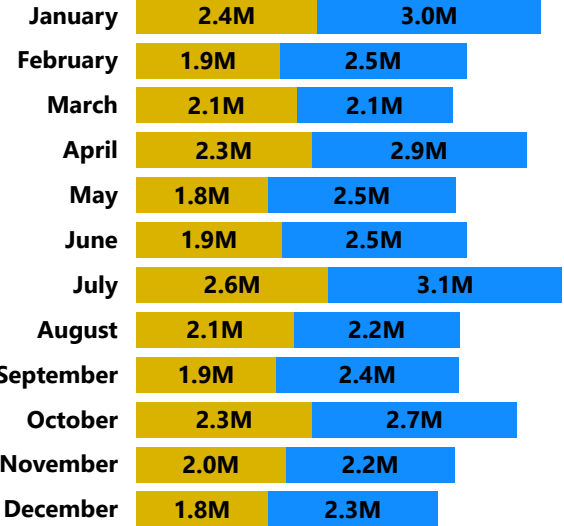
3.19

Sum of Revenue by Year, Month, Day and Gender

Gender ● F ● M



Sum of Revenue by Month and Gender



Week_Start_Date

All

F

5.88K

M

4.23K

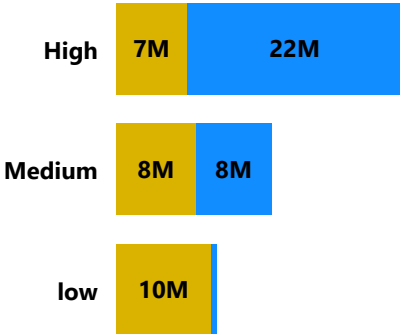
low

Medium

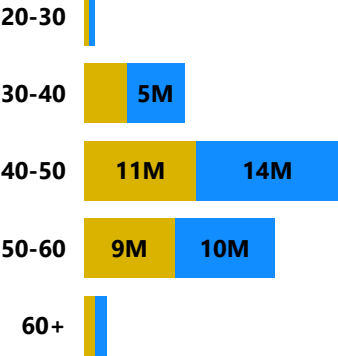
High

Customer_Job	Revenue	Total_Trans_Amt	Sum of Income
Blue-collar	6904279	5488838	72262158
Businessman	17387832	14285412	186959919
Govt	8111701	6507875	88773989
Retirees	4535184	3623120	48675030
Selfemployeed	8261758	6395026	75313288
White-collar	10114656	8221742	103930055
Total	55315410	44522013	575914439

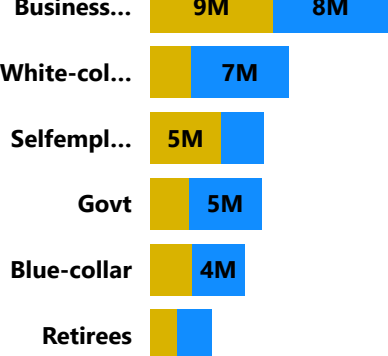
Income Group



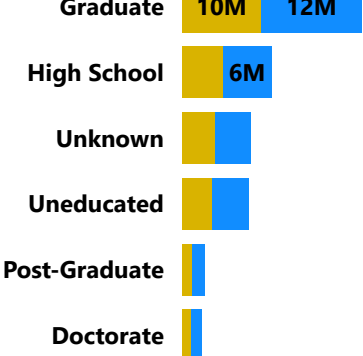
Age Group



Customer job



Education Level



Top 5 States

