

EXPENSES _1

Annual Payroll :This bar chart deals with t..	comarison between Contract Labour vs e..	Equipment cost: It contains a bubble cha..	Advertisement cost :The shape of the cha..	Rental payment &Machinery : This is ..
---	--	--	--	--



EXPENSES_1

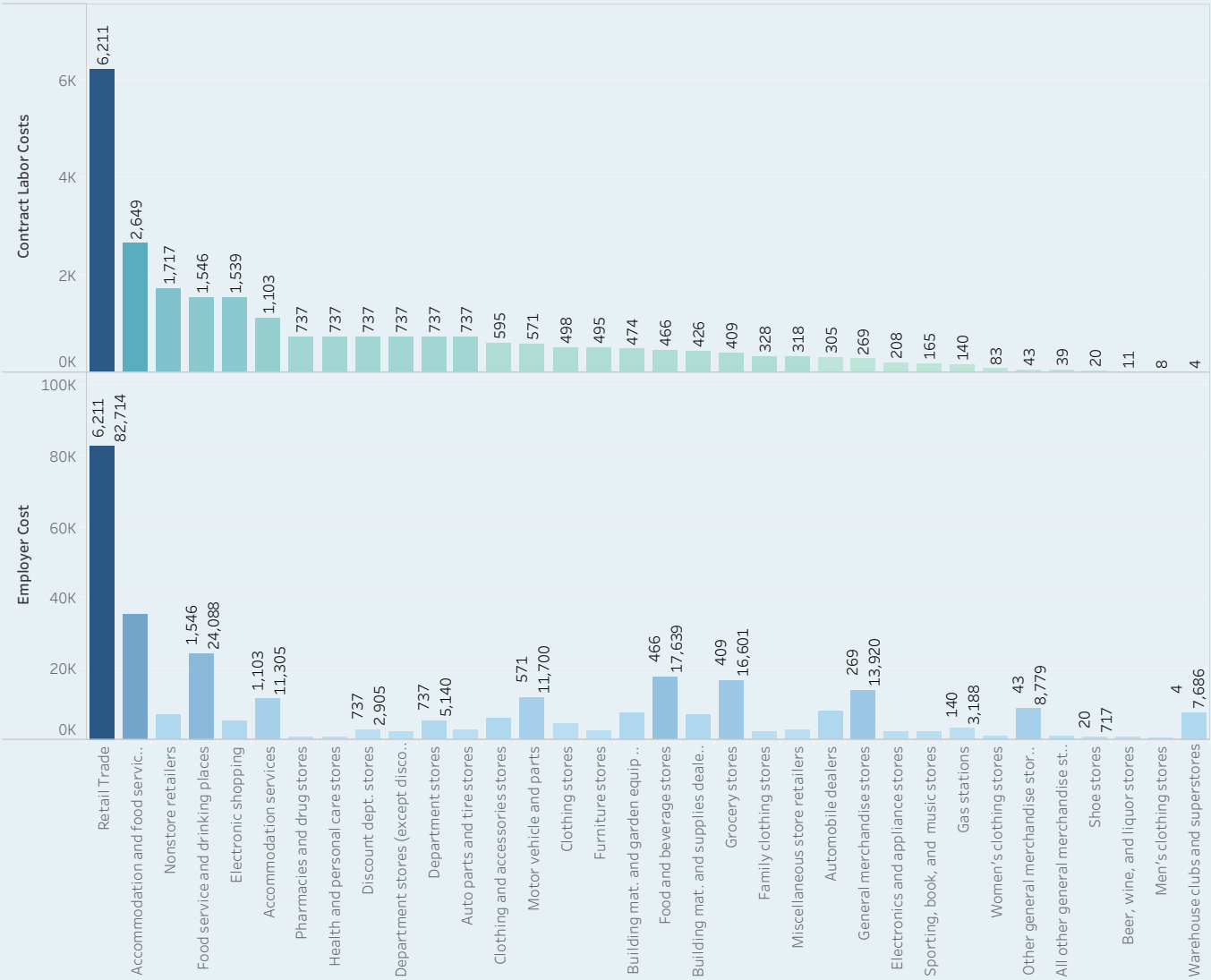
Annual Payroll :This bar chart deals with t..

comarison between Contract Labour vs e..

Equipment cost: It contains a bubble cha..

Advertisement cost :The shape of the cha..

Rental payment &Machinery : This is ..



EXPENSES _1

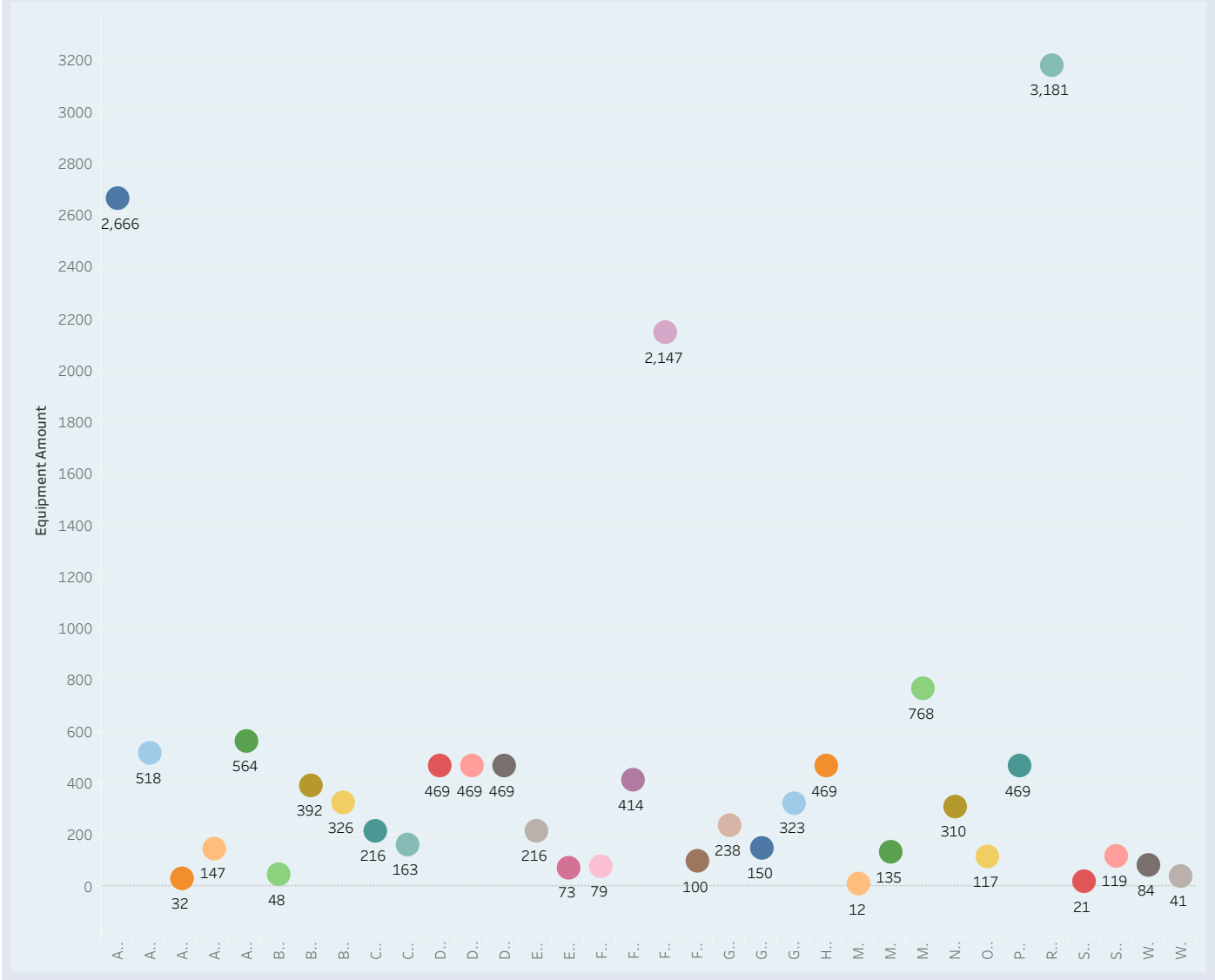
Annual Payroll :This bar chart deals with t..

comarison between Contract Labour vs e..

Equipment cost: It contains a bubble cha..

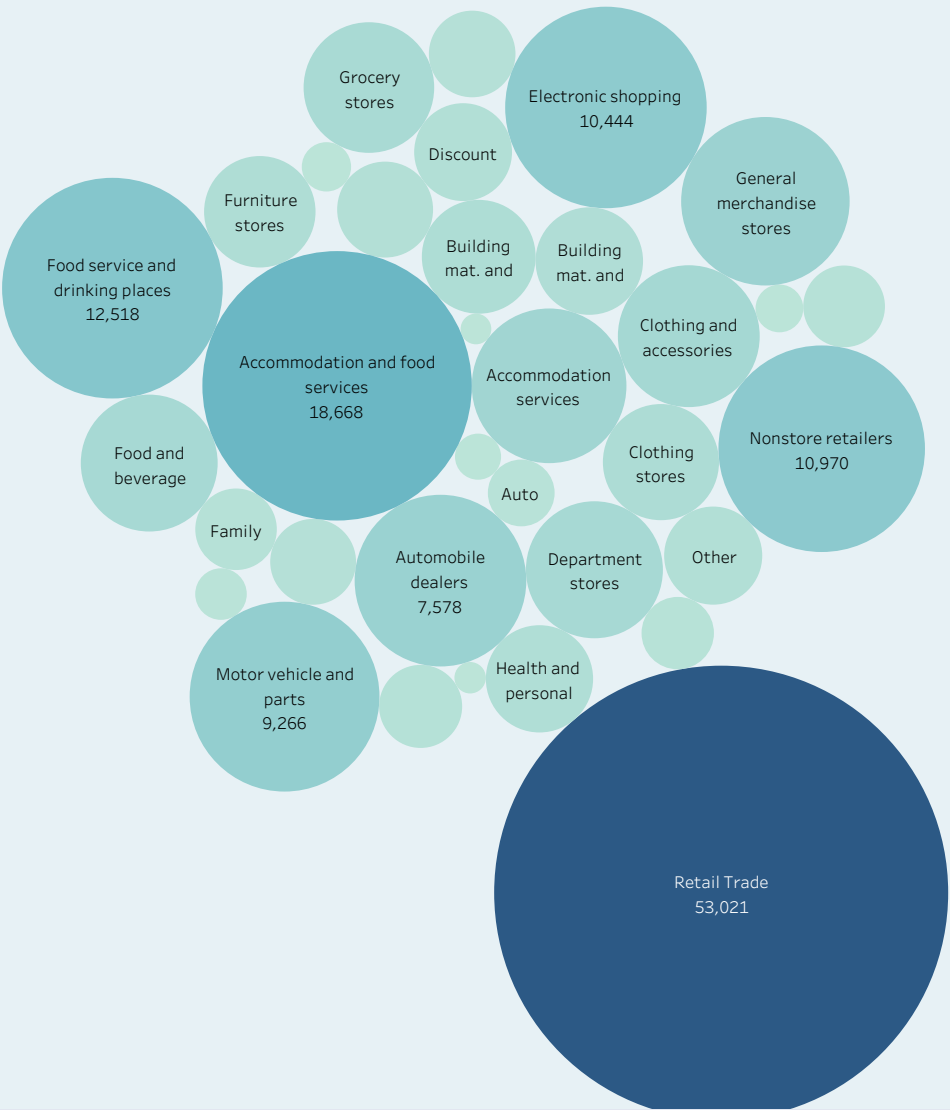
Advertisement cost :The shape of the cha..

Rental payment &Machinery : This is ..



EXPENSES _1

Annual Payroll :This bar chart deals with t..	comarison between Contract Labour vs e..	Equipment cost: It contains a bubble cha..	Advertisement cost :The shape of the cha..	Rental payment &Machinery : This is ..
---	--	--	--	--



EXPENSES _1

Annual Payroll :This bar chart deals with t..	comarison between Contract Labour vs e..	Equipment cost: It contains a bubble cha..	Advertisement cost :The shape of the cha..	Rental payment &Machinery : This is ..
---	--	--	--	--

3,461 Retail Trade	1,710 Accommodation and food services	682 Accommodation services	413 Food and beverage stores	375 Health and personal care stores	375 Pharmacies and drug stores	344 Grocery stores		
		610 Building mat. and garden equip dealers	337 Motor vehicle and parts	234 Gas stations	132	123	119	
	1,028 Food service and drinking places	488 Nonstore retailers	308 Electronic shopping	228 Automobile	114	104	96	
		476 Building mat. and supplies dealers	236 General	171	87			
				153				