

blinkit

India's Last Minute App

Outlet Location Type

All

Outlet Size

All

Item Type

All

\$1.20M

TOTAL SALES



\$141

AVG SALES



8523

NO OF ITEM



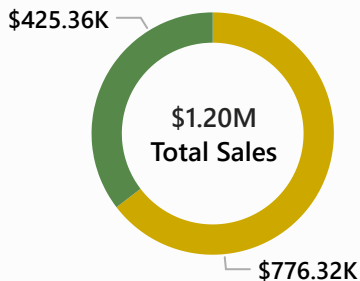
3.9

AVG RATING



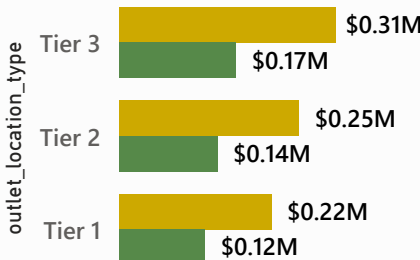
Fat Content

Low Fat Regular

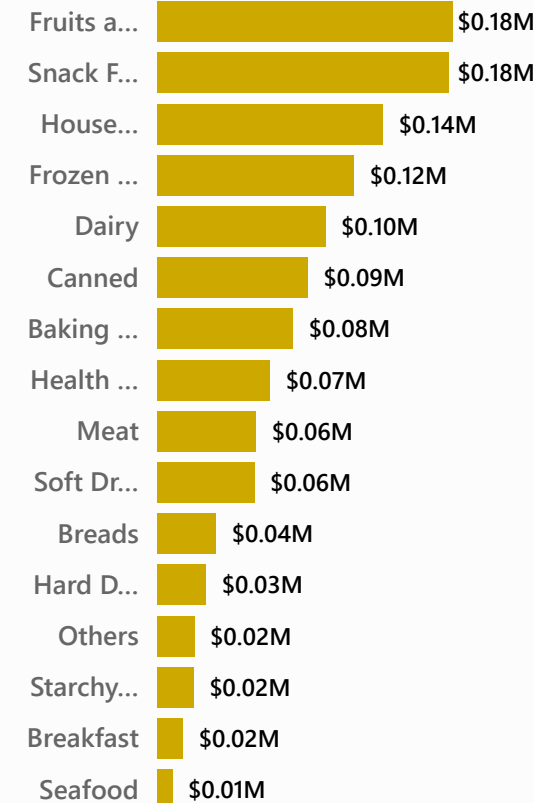


Fat by Outlet

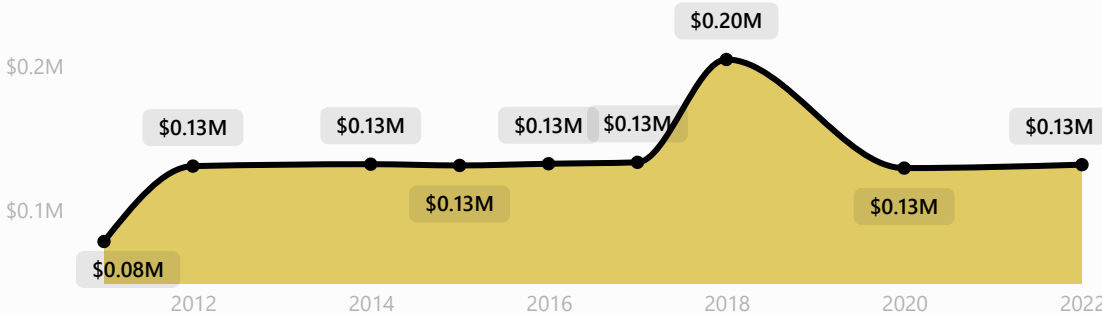
Low Fat Regular



Item Type

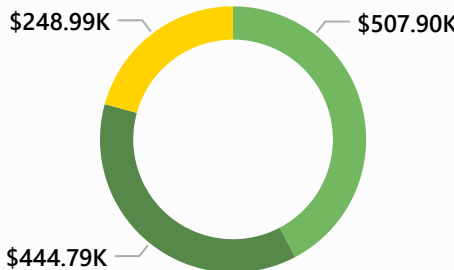


Outlet Establishment

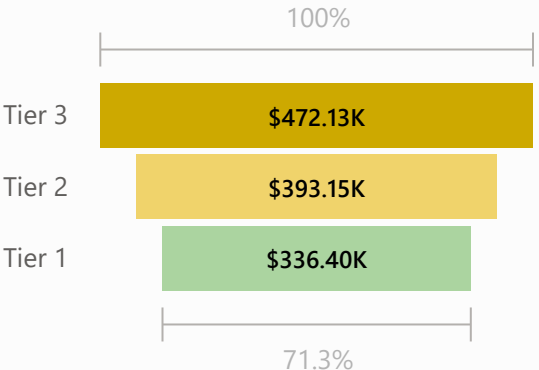


Outlet Size

Medium Small High



Outlet Location



Outlet Types

Outlet Type	Total Sales	No of Item	Avg Sales	Avg Rating	Item Visibility
Supermarket Type1	\$787.55K	5577	\$141	4	338.65
Grocery Store	\$151.94K	1083	\$140	4	113.57
Supermarket Type3	\$130.71K	935	\$140	4	54.80
Supermarket Type2	\$131.48K	928	\$142	4	56.62