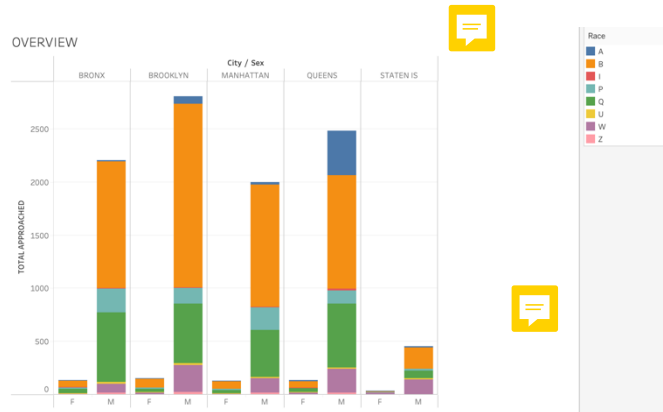
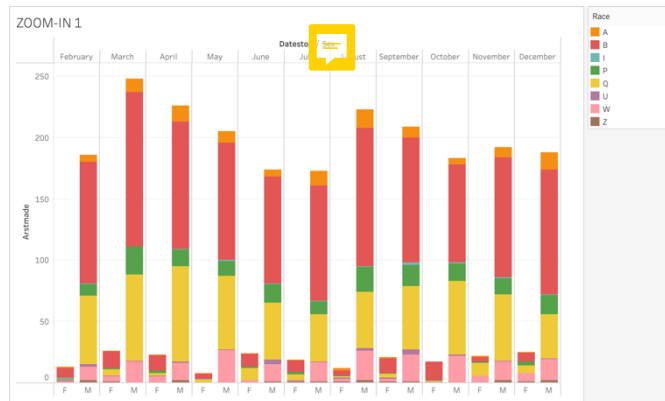


STOP AND FRISK DATA STORY



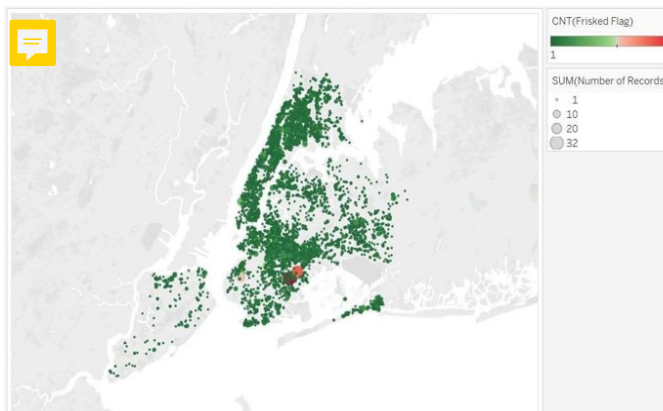
- Individuals from Race 'B' have been approached the most in all five cities. (More than 50 % in each area)
- Most of the approached individuals were males.
- Race 'A' and Race 'Z' are the least approached amongst all the races.



- Most number of arrests happened in March.
- The number of Race 'B' arrests are greater than any other arrests in the entire year of 2016.
- Number of females arrested are less than 10% of the number of males arrested



- Criminal Trespass, CPW and robbery are the most common offenses.
- Most number of criminal trespasses have occurred in Brooklyn



- Maximum number of frisks happened at Ralph Avenue (32 Frisks)
- Maximum number of people are arrested from East 11 Street. (11 Arrests)
- Most number of frisks happened in Brooklyn and Manhattan as compared to other parts of the city. Which possibly means a greater number of people of Race 'B' live there.
- Staten Island has least number of arrests.

