

Credit Card Transaction Report

Revenue

55M

Total interest

7.8M

Trans_amount

45M

Trans_count

656K

Card_Category	Sum of Revenue	Sum of Total_Trans_Amt	Sum of Interest_Earned
---------------	----------------	------------------------	------------------------

Blue	46139398	36957875	6495887.7
------	----------	----------	-----------

Gold	2454072	2024078	373784.2
------	---------	---------	----------

Platinum	1135608	953314	161629.1
----------	---------	--------	----------

Silver	5586332	4586746	812081.3
--------	---------	---------	----------

Total	55315410	44522013	7843382.2
-------	----------	----------	-----------

Q4

Q3

Q2

Q1

Week_Start_Date

All

F

M

Silver

Blue

Gold

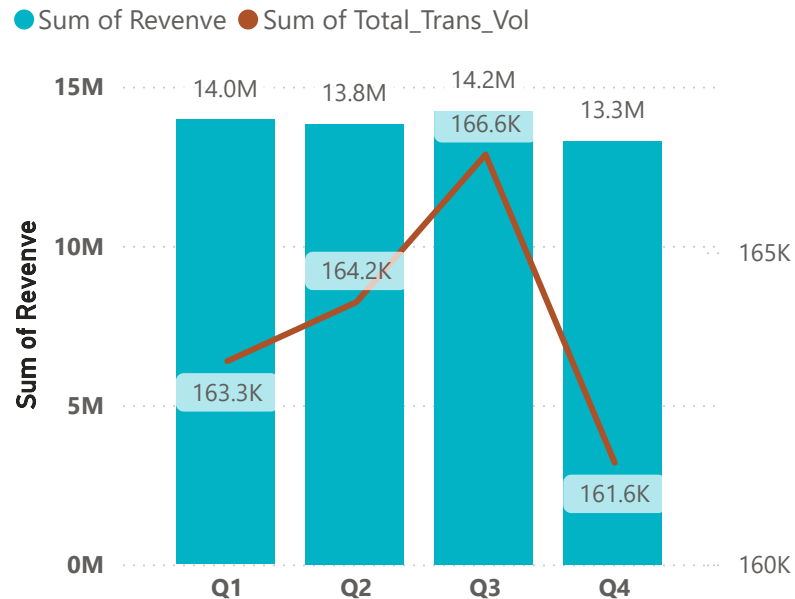
Platinum

med

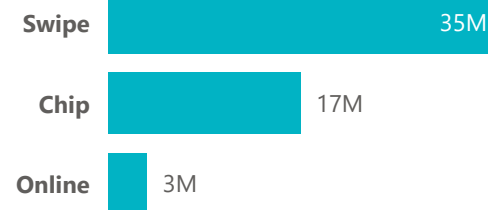
low

high

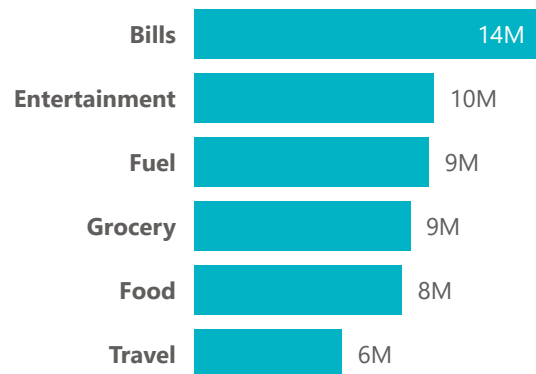
QTR Revenue and Total Transaction Count



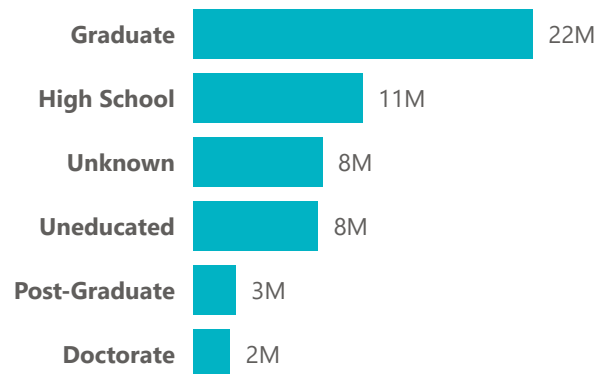
Revenue by Customer job



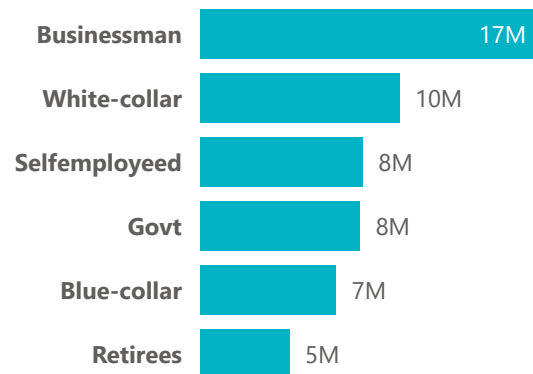
Revenue by Expenditure Type



Revenue by Education level



Revenue by Customer job



Revenue by Customer job

