

# HR Analysis Dashboard

Human Resources

Research &  
Development

Sales

## Attrition by Gender

Male



Female



1470

Total Emp



237

Attrition



16.1%

Attrition Rate



37

Avg of Age



6.5K

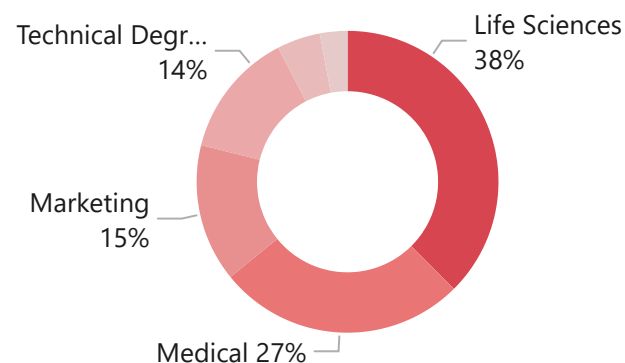
Avg salary



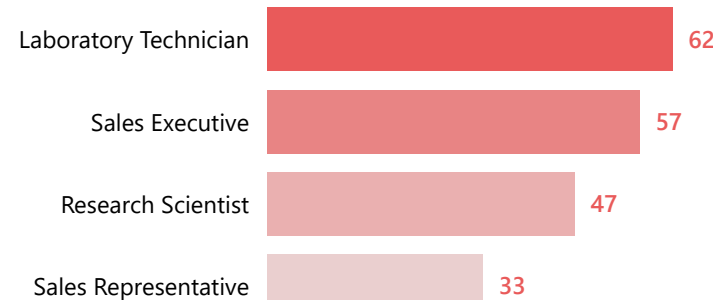
7

Tenure

## Attrition by Education Field

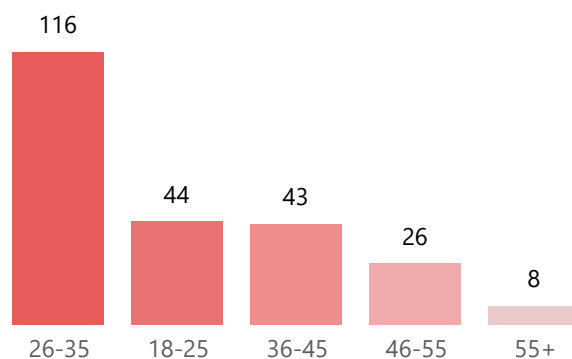


## Attrition by Job Role

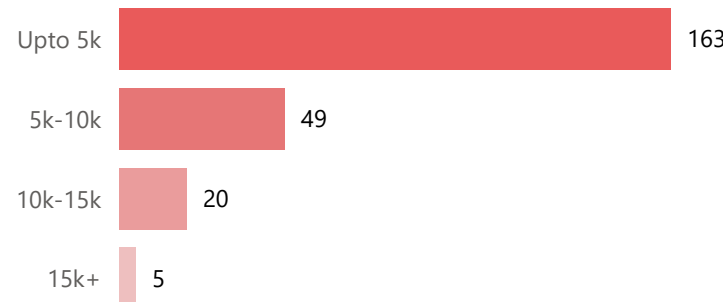


JobRole	1	2	3	4	Total
Healthcare Representative	2	2	1	4	9
Human Resources	5	2	3	2	12
Laboratory Technician	20	8	21	13	62
Manager	1	2	1	1	5
Manufacturing Director	2	2	4	2	10
Research Director	0	1	1	0	2
Research Scientist	13	10	15	9	47
Sales Executive	16	9	18	14	57
Sales Representative	7	10	9	7	33
Total	66	46	73	52	237

## Attrition by Age



## Attrition by Salary Slab



## Attrition by Years ay Company

