

iRevolution 1

KPI:This is split bar

Battery Type:This is Line Bar

Treemap Showing Brand-Price Cpmparison: This is T..

Bubble Chart showing Model-Wise Share of iphone: This is text ta..

Model Specification Explanation: This is Bar Chart

Brand	Discount Percentage	Mrp	Number Of Reviews	Measure Names
Apple	0	49,900	356	<div><div><input type="checkbox"/></div>Count of iRevolutio..</div> <div><div><input checked="" type="checkbox"/></div>Discount Percentage</div> <div><div><input checked="" type="checkbox"/></div>Mrp</div> <div><div><input type="checkbox"/></div>Number Of Ratings</div> <div><div><input checked="" type="checkbox"/></div>Number Of Reviews</div> <div><div><input checked="" type="checkbox"/></div>Sale Price</div> <div><div><input checked="" type="checkbox"/></div>Star Rating</div>
				<div>Upc</div> <div>MOBEXRGV7EHHTGUH</div>

iRevolution 1

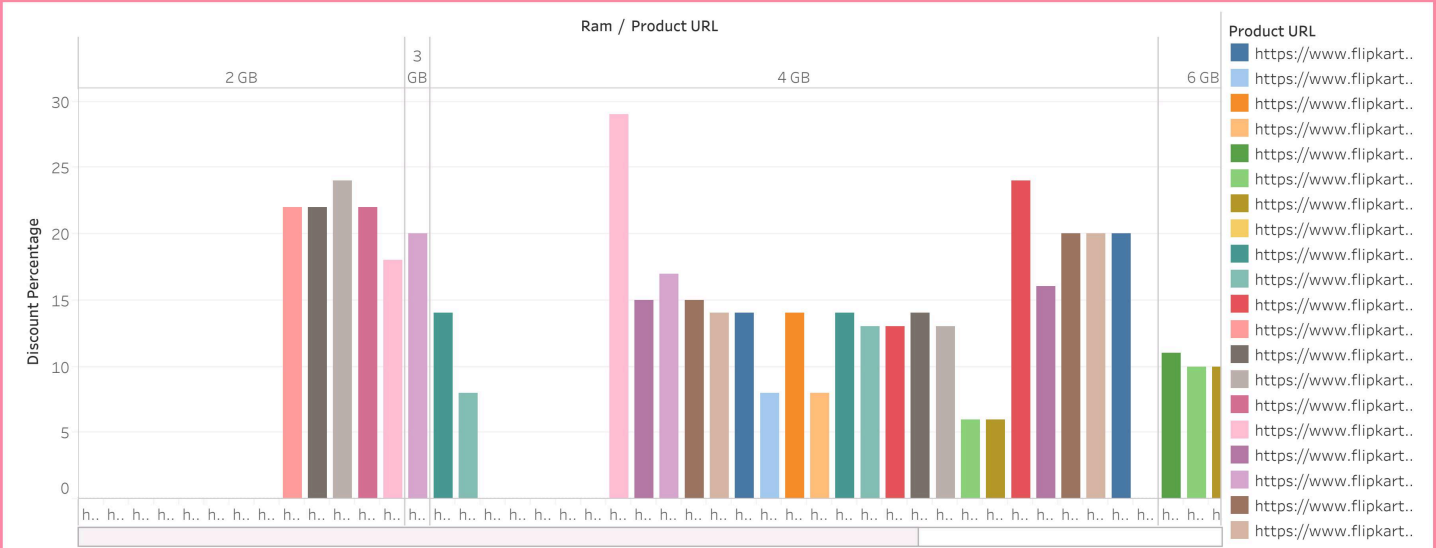
KPI:This is split bar

Battery Type:This is Line Bar

Treemap Showing Brand-Price Cmparison: This is T..

Bubble Chart showing Model-Wise Share of iphone: This is text ta..

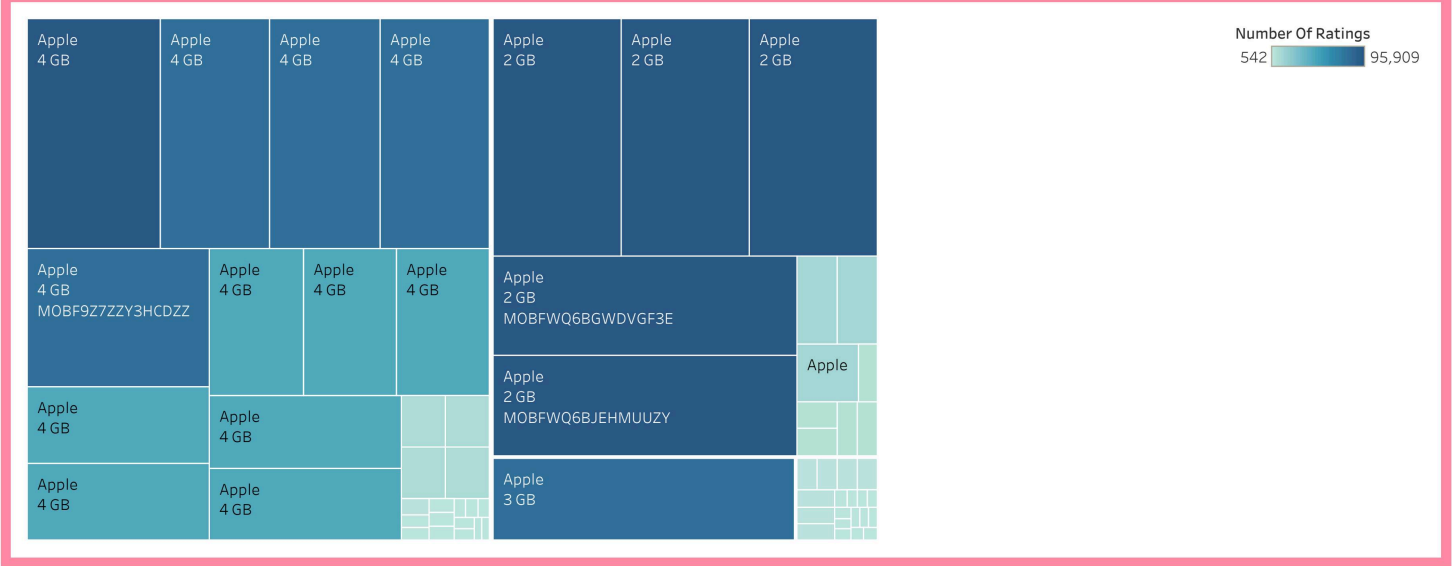
Model Specification Explanation: This is Bar Chart



**iRevolution 1**

KPI	Battery Type	Brand-Price Comparison	Model-Wise Share of iPhone	Model Specification Explanation
This is split bar	This is Line Bar	Showing Comparison: This is T..	Showing Model-Wise Share of iPhone: This is text ta..	This is Bar Chart

**Model Specification**  
Explanation: This is Bar Chart



# iRevolution 1

KPI: This is split bar

**Battery Type:**This is Line Bar

**Treemap Showing**  
**Brand-Price**  
**Cmparison: This is T..**

**Bubble Chart showing  
Model-Wise Share of  
iphone: This is text ta..**

**Model Specification**  
Explanation: This is Bar Chart

[illegible]

iRevolution 1

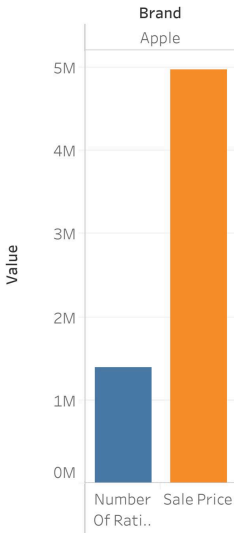
KPI:This is split bar

Battery Type:This is Line Bar

Treemap Showing Brand-Price Cpmparison: This is T..

Bubble Chart showing Model-Wise Share of iphone: This is text ta..

Model Specification Explanation: This is Bar Chart



Measure Names

- Number Of Ratings
- Sale Price

iRevolution 2

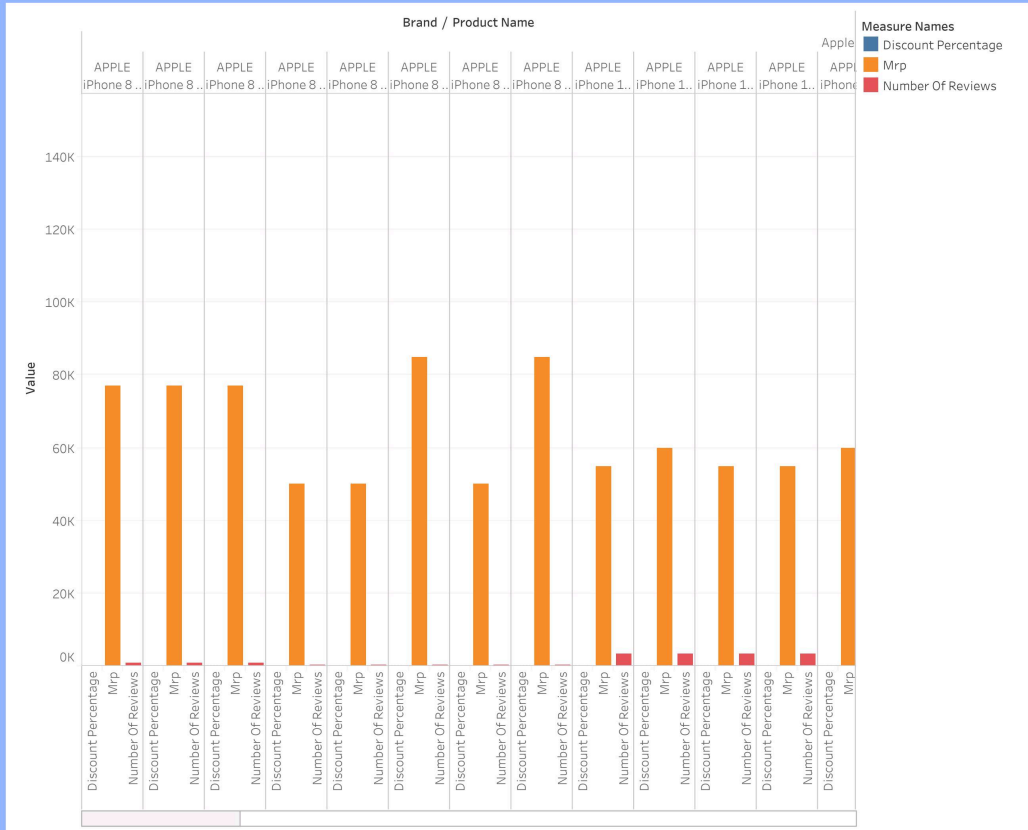
Lined Bar-Chart showing Country-Wise Best Selling Smartph..

Donut Chart for Quarterly share:This is Bubble Chart

Line Chart for annual Revenue Year-Wise : This is Bar Chart

Text Table for yearly KPI:This is text table

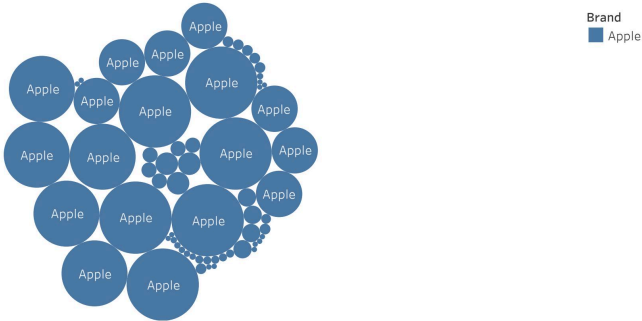
Map showing Global Market Share: This is Stacked Bars





iRevolution 2

Lined Bar-Chart showing Country-Wise Best Selling Smartph..	<b>Donut Chart for Quarterly share:</b> <b>This is Bubble Chart</b>	Line Chart for annual Revenue Year-Wise : This is Bar Chart	Text Table for yearly KPI:This is text table	Map showing Global Market Share: This is Stacked Bars
---	---	---	---	---



## iRevolution 2

Lined Bar-Chart showing Country-Wise Best Selling Smartph..

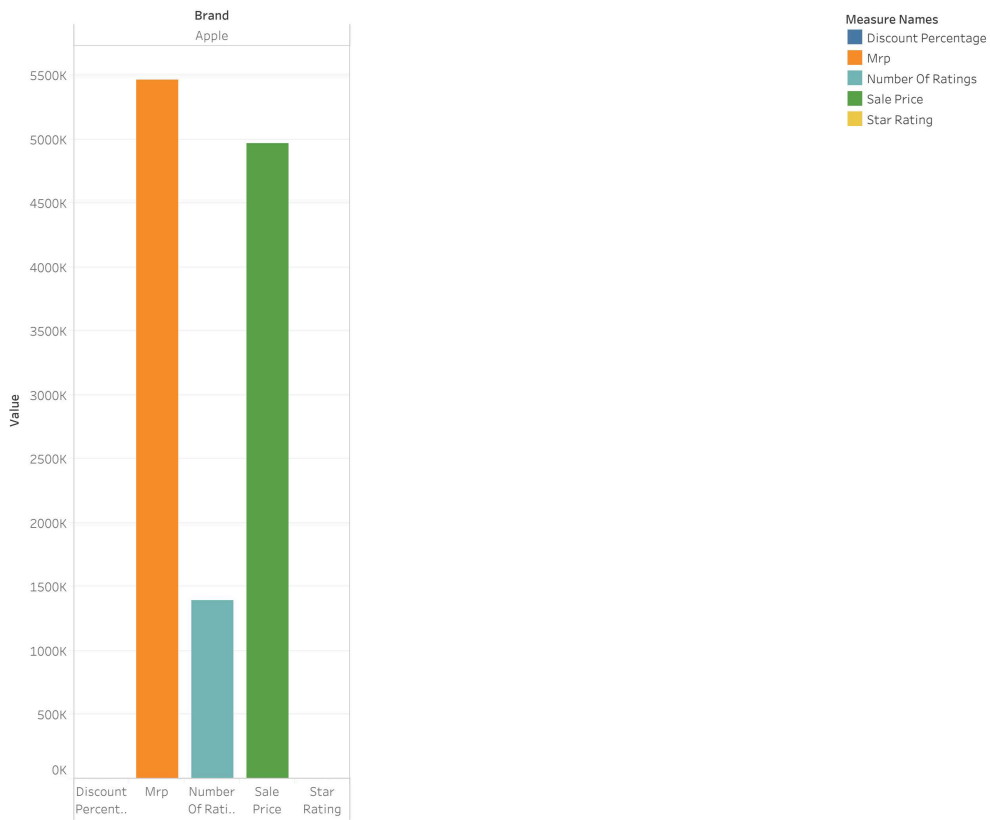
Donut Chart for Quarterly share:This is Bubble Chart

Line Chart for annual Revenue Year-Wise : This is Bar Chart

Text Table for yearly KPI:This is text table

Map showing Global Market Share: This is Stacked Bars

Measure Names	Value
Discount Percentage	0K
Mrp	5450K
Number Of Ratings	1400K
Sale Price	4950K
Star Rating	0K





## iRevolution 2

Lined Bar-Chart showing Country-Wise Best Selling Smartph..

Donut Chart for  
Quarterly share: This is  
Bubble Chart

Line Chart for annual Revenue Year-Wise :  
This is Bar Chart

**Text Table for yearly KPI:**This is text table

Map showing Global Market Share: This is Stacked Bars

iRevolution 2

- Lined Bar-Chart showing Country-Wise Best Selling Smartph..
- Donut Chart for Quarterly share:This is Bubble Chart
- Line Chart for annual Revenue Year-Wise : This is Bar Chart
- Text Table for yearly KPI:This is text table
- Map showing Global Market Share: This is Stacked Bars

