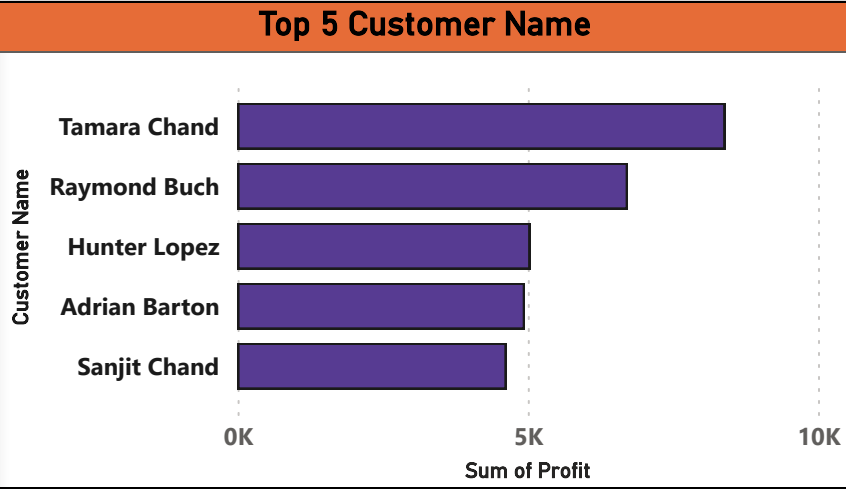
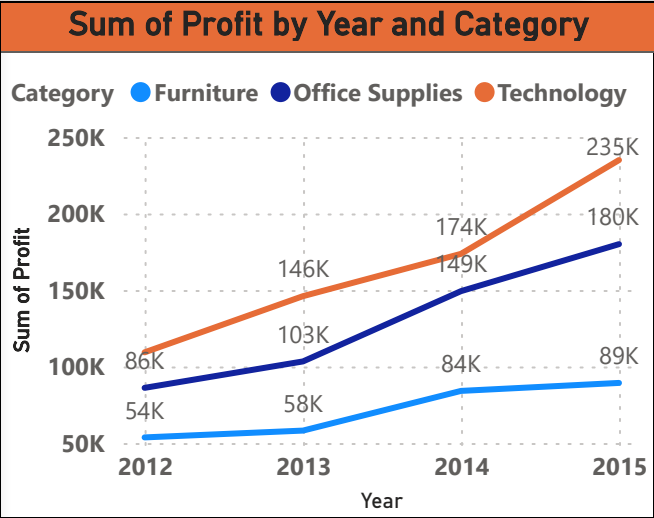
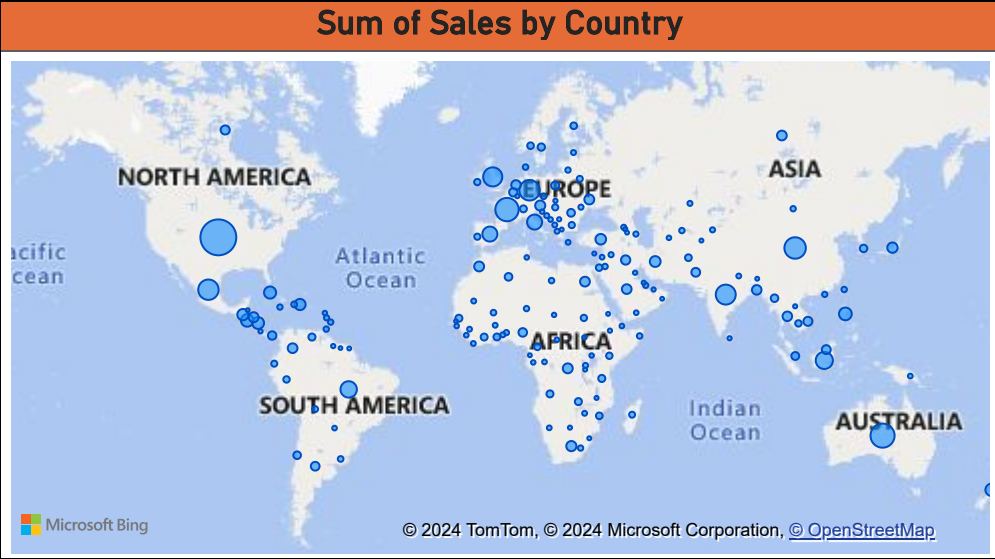


Market	Sum of Profit	Sum of Sales	Sum of Quantity	Category
Asia Pacific	197,070.06	1,537,454.70	10480	Technology
Europe	187,355.64	1,163,660.58	27547	Office Sup
Europe	169,290.89	1,233,569.09	7991	Technology
USCA	152,701.57	862,452.84	7081	Technology
USCA	130,570.32	749,503.40	23581	Office Sup
Asia Pacific	113,375.24	1,461,551.30	10169	Furniture
LATAM	100,586.72	788,713.82	7593	Technology
Europe	92,905.19	890,106.56	6381	Furniture
Asia Pacific	92,730.74	1,043,652.27	27948	Office Sup
Total	1,467,457.29	12,642,501.91	178312	



12.64M

Sum of Sales

1.47M

Sum of Profit

178K

Sum of Quantity

