

SALES ANALYSIS DASHBOARD

TOTAL SALES

322.97K

TOTAL GOODS SOLD

6K

TOTAL COST OF GOODS SOLD

307.59K

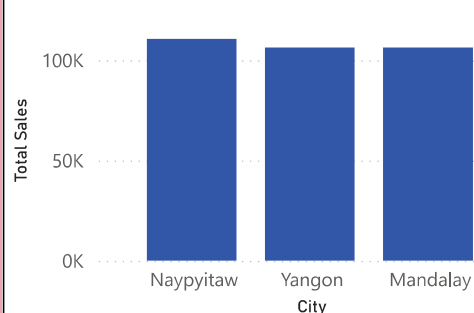
TOTAL GROSS INCOME

15.38K

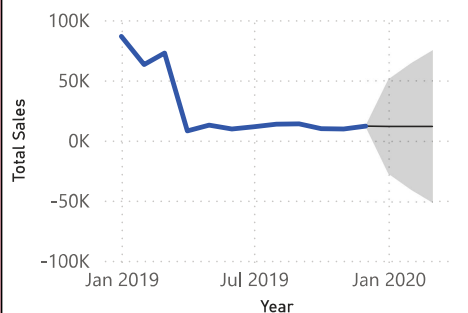
AVERAGE RATING

6.97

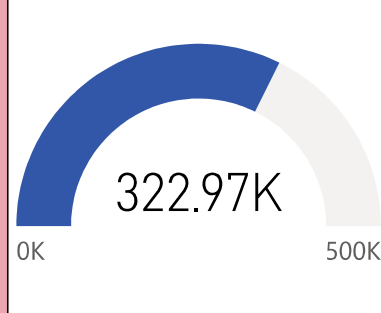
TOTAL SALES BY CITY



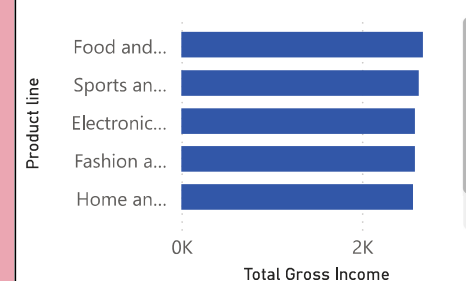
SALES TREND



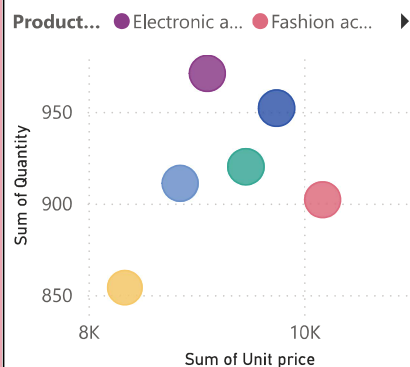
TARGET SALES



TOTAL GROSS INCOME BY PRODUCT LINE



SALES V QUANTITY



PROFIT TREND BY MONTH



TOTAL SALES BY PRODUCT LINE



CHOOSE CITY

- ☐ Mandalay
- ☐ Naypyitaw
- ☐ Yangon

CHOOSE PAYMENT METHOD

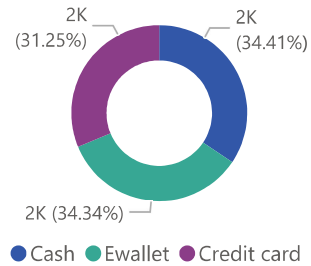
Cash Credit card Ewallet

[CLICK HERE TO MOVE TO NEXT PAGE](#)

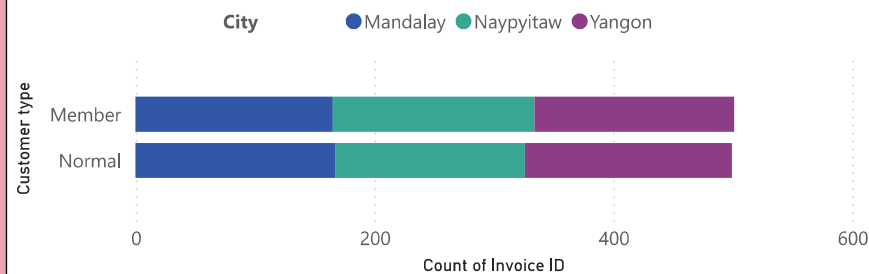


CUSTOMER AND PRODUCT INSIGHTS

PREFERRED PAYMENT METHOD

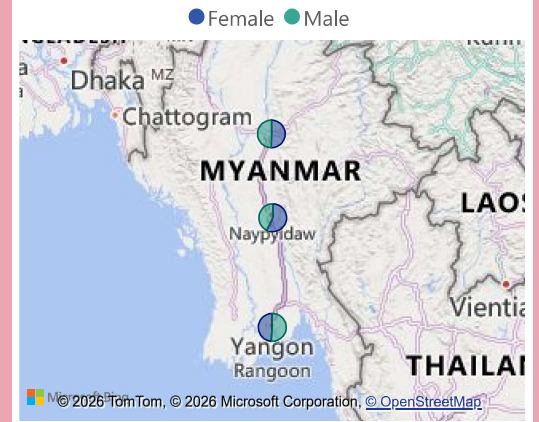


MEMBERS vs NORMAL CUSTOMER BY CITY

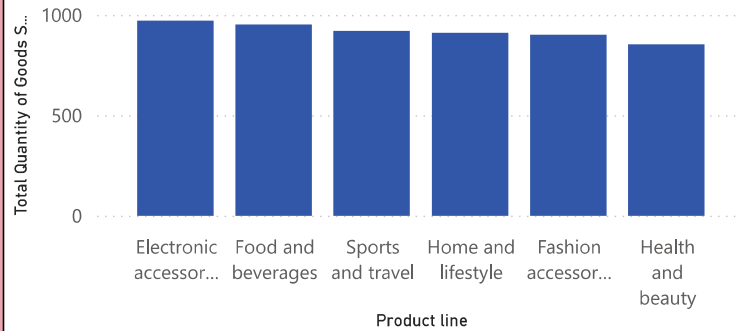


⚠ This visual type is being retired soon. Contact yo...

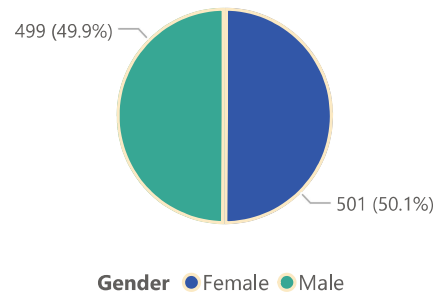
TOTAL GOODS SOLD BY CITY BASED ON GENDER



TOTAL GOODS SOLD BASED ON PRODUCT LINE



CUSTOMER GENDER DISTRIBUTION



CHOOSE THE PRODUCT LINE

All

CITY WISE PAYMENT METHOD CHOSEN BASED ON GENDER

City	Female	Male	Total
Mandalay	162	170	332
Naypyitaw	178	150	328
Yangon	161	179	340
Total	501	499	1000

Gross Income based on city

Showing results for Gross Income on city

15,379.37

Sum of gross income

Content created by AI may be inaccurate. [Read terms](#)

AI GENERATED INSIGHTS

Cash had the highest Total Quantity of Goods Sold at 1896, followed by Ewallet at 1892 and Credit card at 1722.

Cash accounted for 34.41% of Total Quantity of Goods Sold.

Yangon had the highest total Count of Invoice ID at 340, followed by Mandalay at 332 and Naypyitaw at 328.

Normal in City Yangon made up 17.30% of Count of Invoice ID.

Yangon had the highest average Count of Invoice ID at 170, followed by Mandalay at 166 and Naypyitaw at 164. At 971, Electronic accessories had the highest Total Quantity of Goods Sold and was 13.70% higher