

zepto

Sales Dashboard

Outlet Location Type

Tier 1

Tier 2

Tier 3

Outlet Size

High

Medium

Small

Item Type

All



\$1.20M

Total Sales



\$141

Avg Sales



1559

No of Items



3.92

Avg Rating



Total Sales

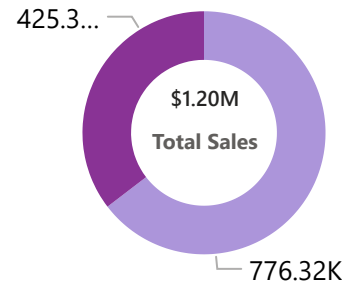
Avg Sales Per Item

No of Items

Avg Rating

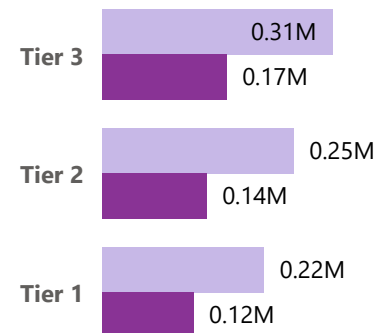
Fat Content

Low Fat
Regular

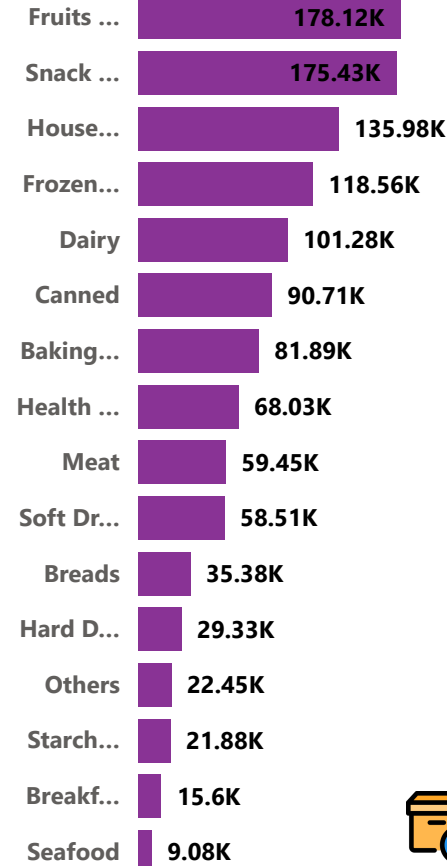


Fat by Outlet

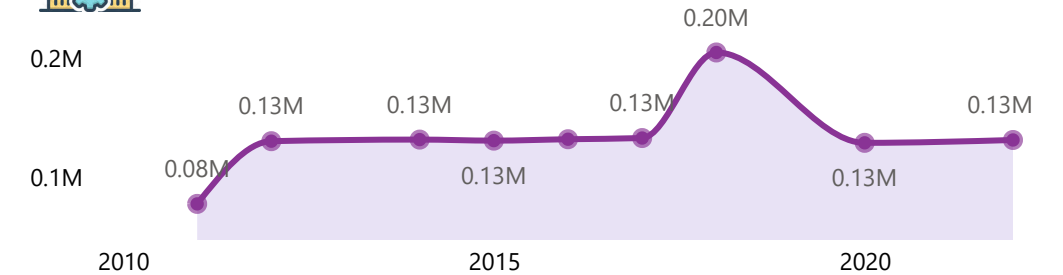
Low Fat
Regular



Item Type

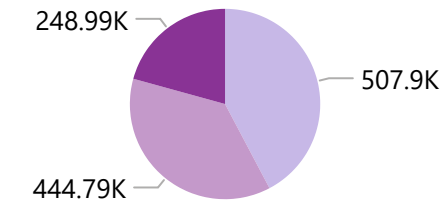


Outlet Establishment

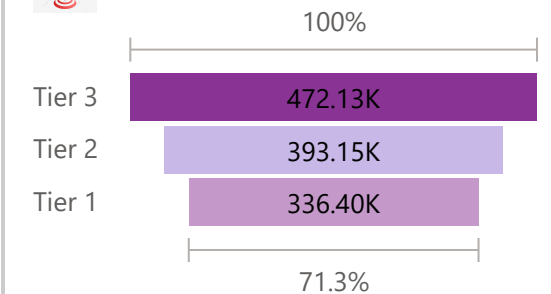


Outlet Size

Medium
Small
High



Outlet Location



Outlet Type	Total Sales	No of Items	Avg Sales	Avg Rating	Item Visibility
Supermarket Type1	787.55K	1550	141	3.92	361.27
Grocery Store	151.94K	901	140	3.93	117.47
Supermarket Type2	131.48K	928	142	3.93	60.92
Supermarket Type3	130.71K	935	140	3.91	58.77