

Healthcare Appointment No-Show Analysis & Prediction Dashboard

Filter by Gender

All

Filter by SMS Reminder

- ☐ No SMS Sent
- ☐ SMS Sent

Filter by Age Range

0 100

111K

Total Appintments

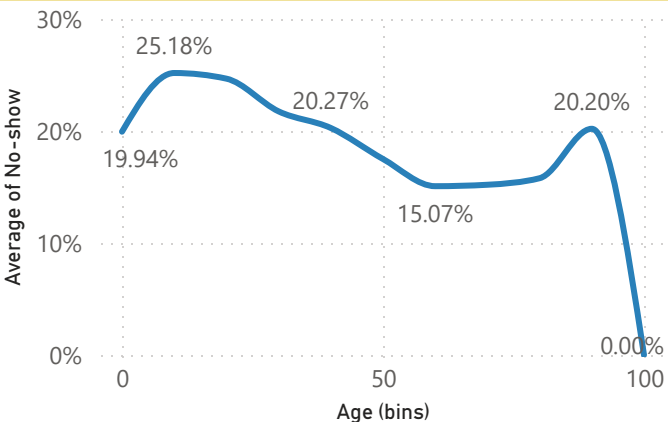
22.32K

Total No-show

20.2%

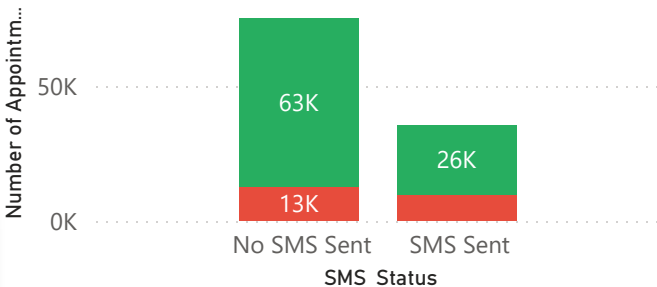
No_Show_Rate(%)

No-show Rate by Age

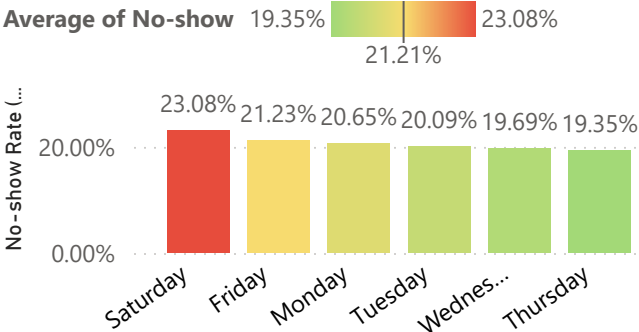


Impact of SMS Reminder on Appointment Attendance

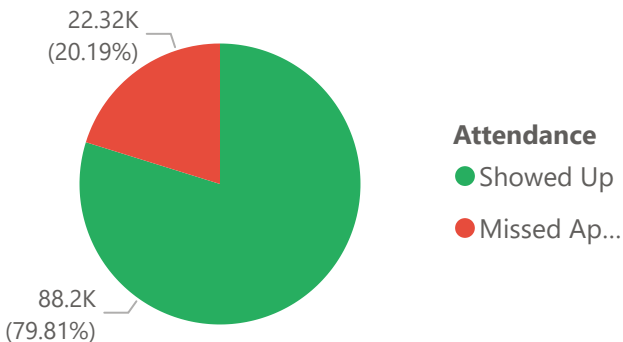
Attendance ● Missed Appointment ● Showed Up



No-show Rate by Day of the Week



Overall No-show vs Show Rate



Impact of Waiting Time on No-show Rate

