



Mobile Sales Dashboard



Brand

All

Mobile Model

All

Payment Method

All

MTD,QTD,YTD

Same Period...

Q & A



Total Sales

769M



Total Quantity

19K



Total Transactions

4K



Average Price

40K

Top 3 Sales by Mobile Model

iPhone SE	59.6M
OnePlus Nord	57.9M
Galaxy Note 20	56.0M

January

February

March

April

May

June

July

August

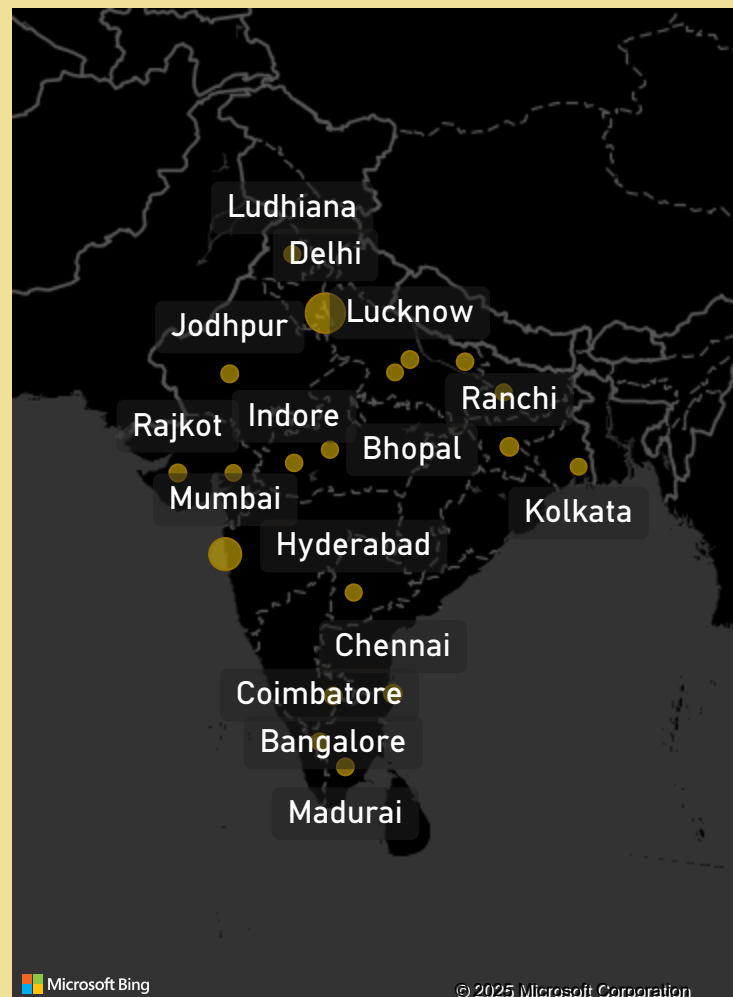
September

October

November

December

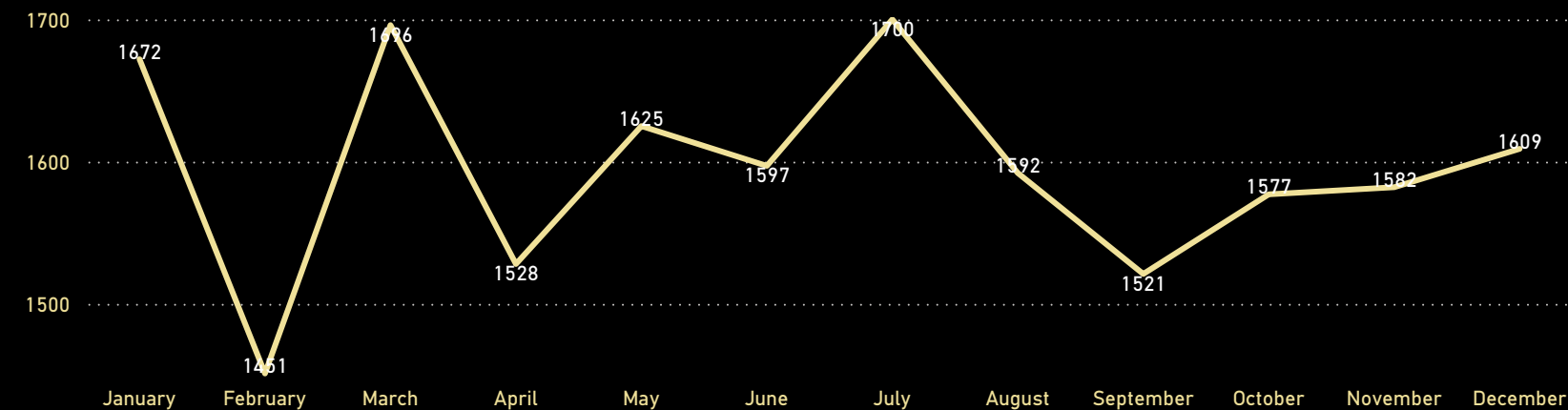
Total Sales by City



Microsoft Bing

© 2025 Microsoft Corporation

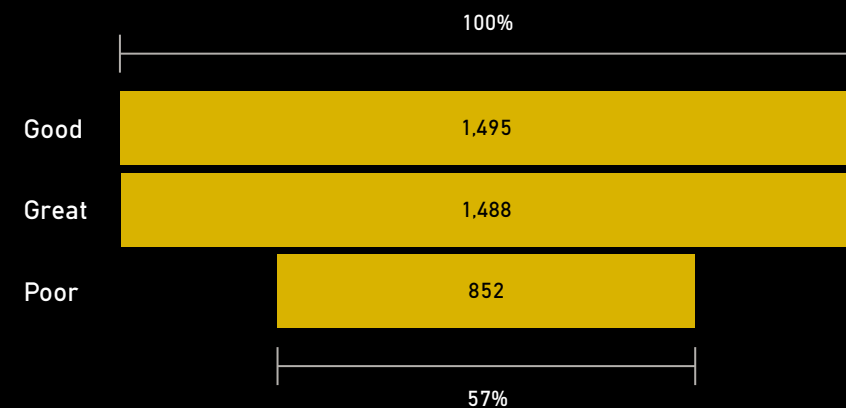
Total Quantity by Month



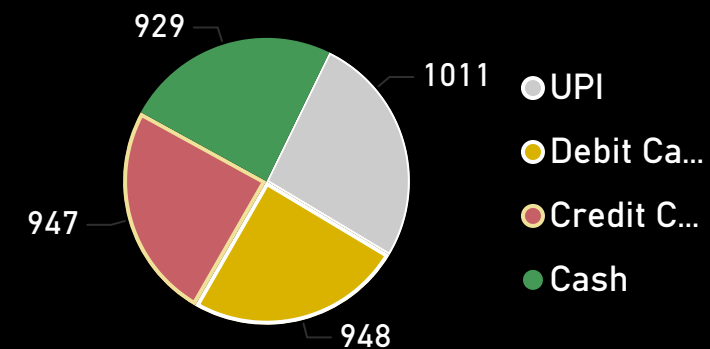
Mobile Model Total Sales Total Transactions

Mobile Model	Total Sales	Total Transactions
Vivo Y51	54837667	283
iPhone SE	59572004	280
OnePlus Nord	57888591	273
Galaxy Note 20	56005282	266
iPhone 11	51520221	265
Mi 11	49590651	263
Galaxy S21	53270714	260
Total	769204988	3835

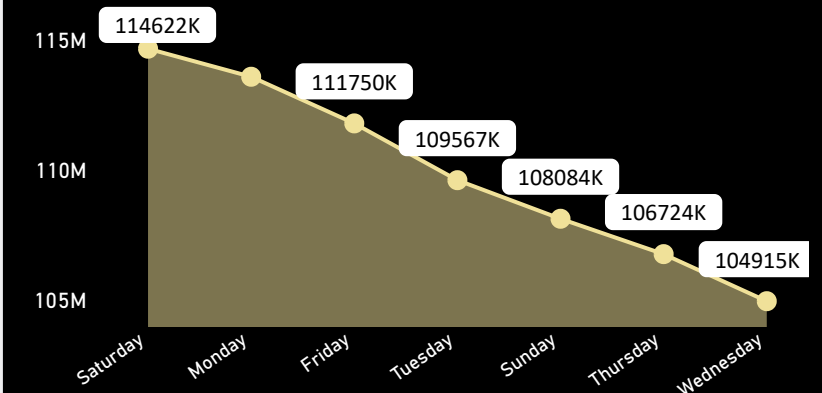
Customer Age by Rating Status



Transactions by Payment Method



Age by Rating Status





Mobile Sales Dashboard



Year

2022

Mobile Model

All

Payment Method

All

- Dashboard
- Same Period...
- Q & A



Total Sales
262M



Total Quantity
6K



Total Transactions
1K

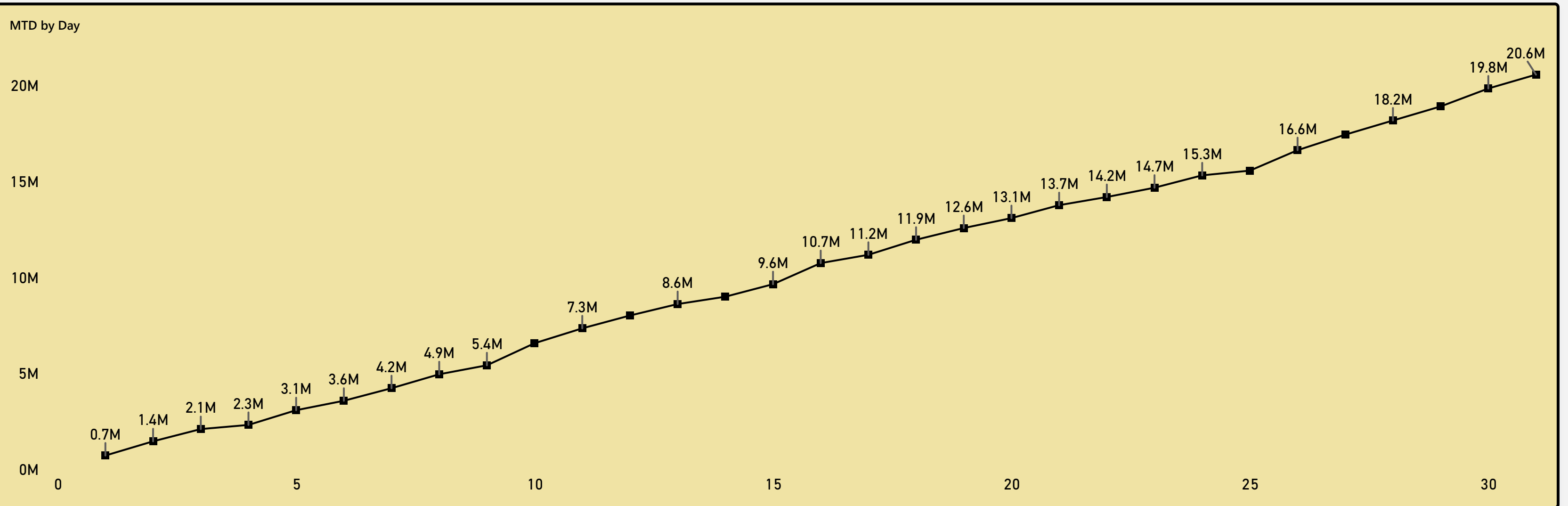


Average Price
41K

Top 3 Sales by Mobile Model

iPhone SE	21.5M
Galaxy S21	20.6M
Mi 11	20.1M

- January
- February
- March
- April
- May
- June
- July
- August
- September
- October
- November
- December





Mobile Sales Dashboard



Year

All

Mobile Model

All

Payment Method

All

- Dashboard
- MTD,QTD,YTD
- Q & A



Total Sales

769M



Total Quantity

19K



Total Transactions

4K



Average Price

40K

Top 3 Sales by Mobile Model

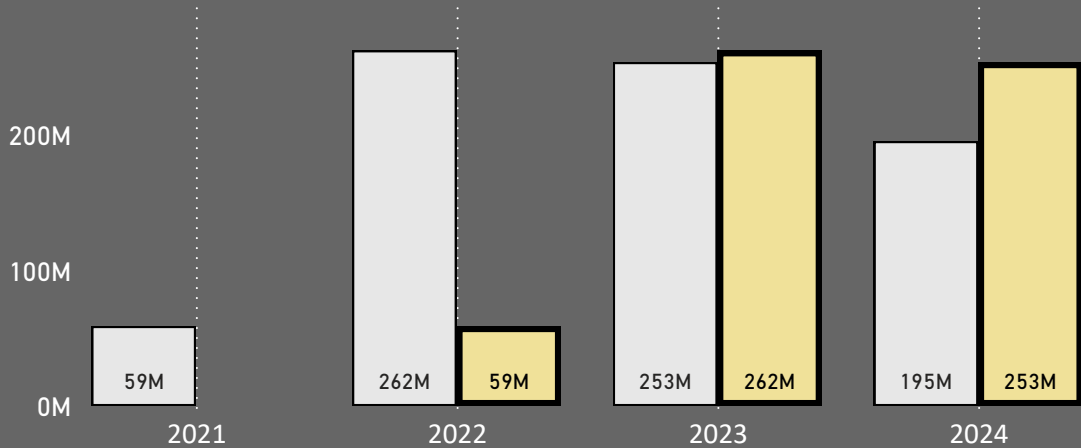
iPhone SE	59.6M
OnePlus Nord	57.9M
Galaxy Note 20	56.0M

- January
- February
- March
- April
- May
- June
- July
- August
- September
- October
- November
- December

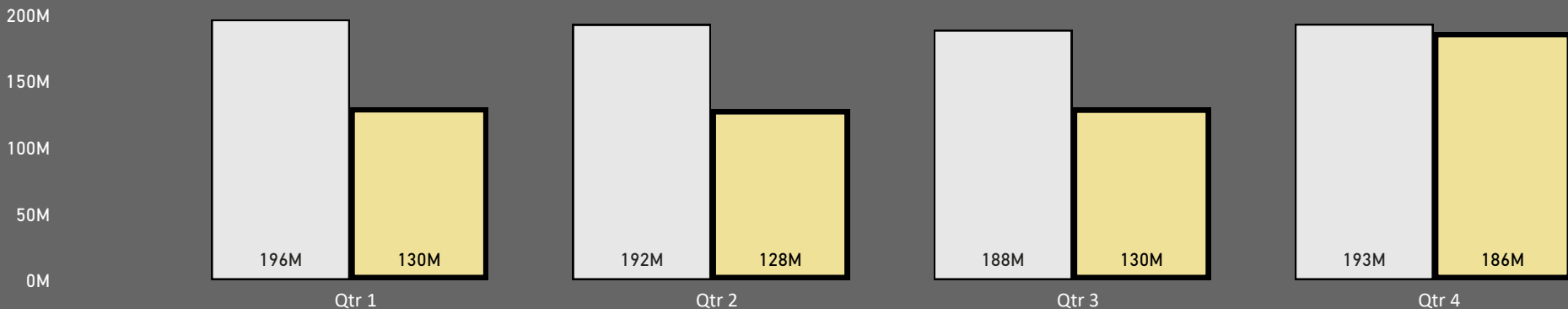
Year	Quarter	Total Sales	Same period last year
2022	Qtr 1	66946186	
2023	Qtr 1	62889301	66946186
2024	Qtr 1	66187436	62889301
2022	Qtr 2	63949060	
2023	Qtr 2	64392563	63949060
2024	Qtr 2	64058249	64392563
2022	Qtr 3	66594369	
Total		769204988	574119580

Sales of Same period last year by Year

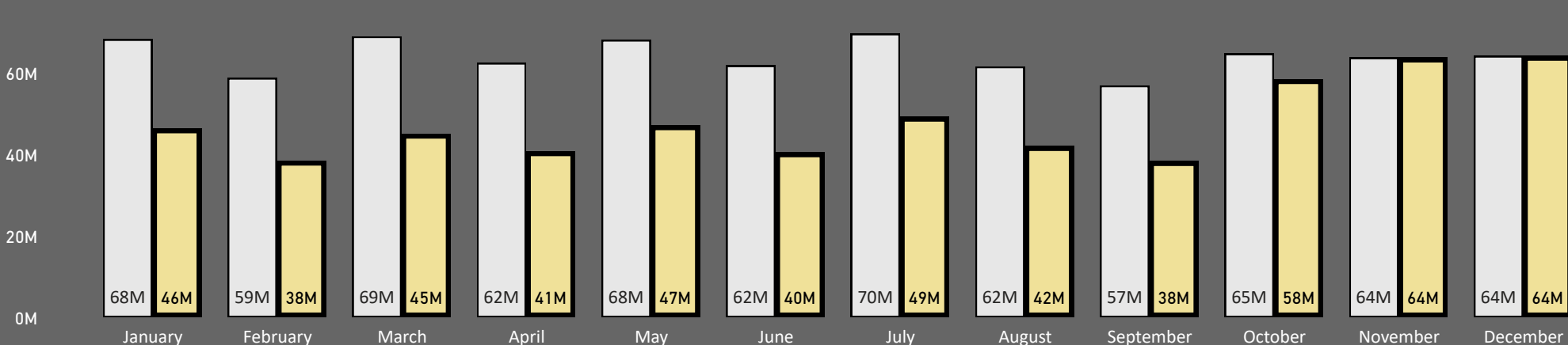
Total Sales Same period last year



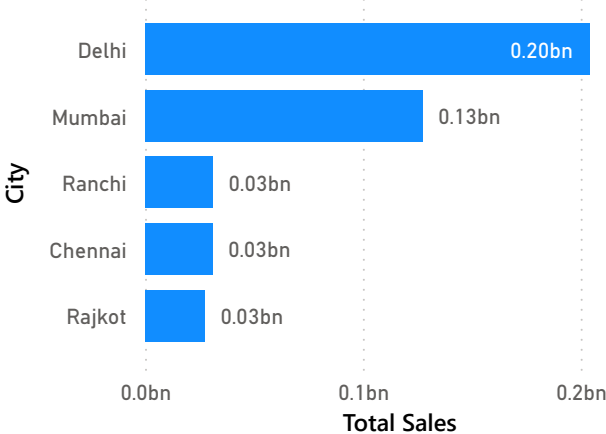
Sales of Same period last year by Year



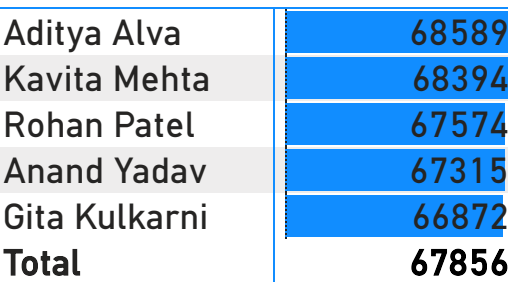
Sales of Same period last year by Year



Total Sales by City



Customer Name Average Price



Total Quantity by City

