

Credit Card Transaction Report

Revenue

57M

Amount

46M

Count

667K

Interest

8M

Weekly Start Date

All

F

M

Q4

Q3

Q2

Q1

Gold

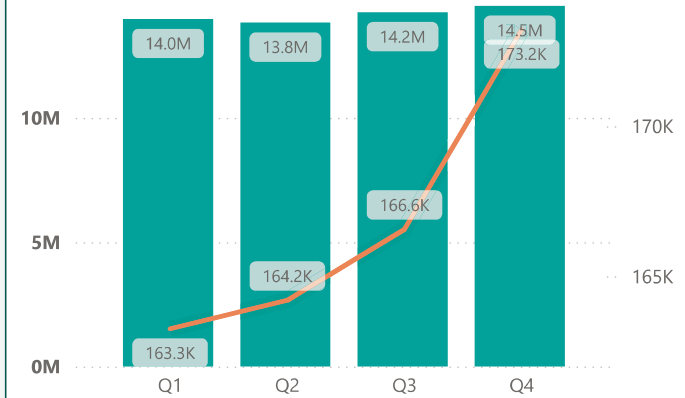
Silver

Blue

Platinum

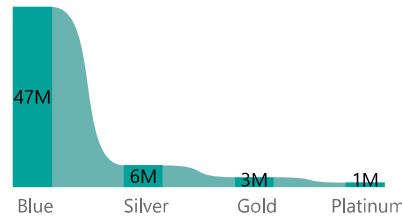
QTR Revenue and Total Trans Count

Sum of Revenue Sum of total_trans_ct

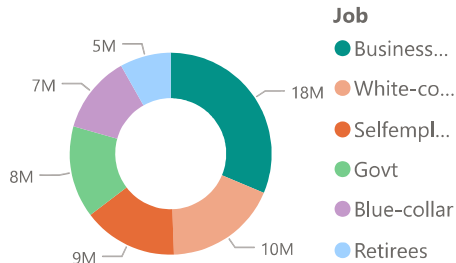


card_category	Sum of Revenue	Sum of total_trans_amt	Sum of interest_earned
Platinum	1135608	953314	161629
Gold	2533682	2091362	384755
Silver	5659109	4647596	821923
Blue	47188612	37840749	6614173
Total	56517011	45533021	7982480

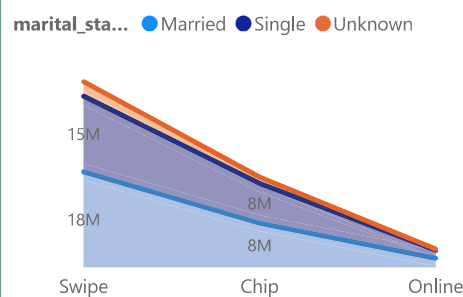
Revenue by Card Category



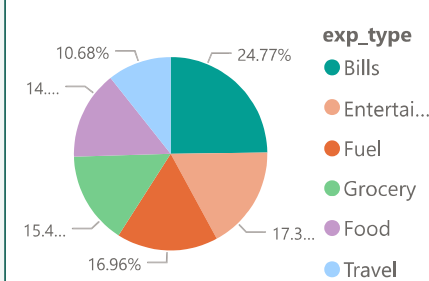
Revenue by Customer Job



Revenue by Chip



Revenue by Expenditure Type



activation_30_days %GT Count of activation_30_days

1 57.46%

0 42.54%

Total 100.00%