

Credit Card Transaction Report

Revenue

55M

Sum of Interest

8M

Total Amount

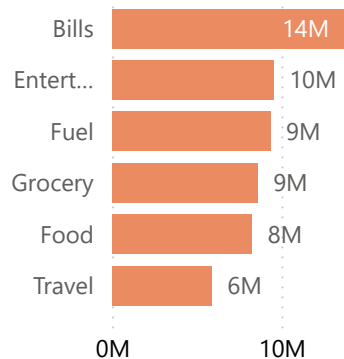
45M

count

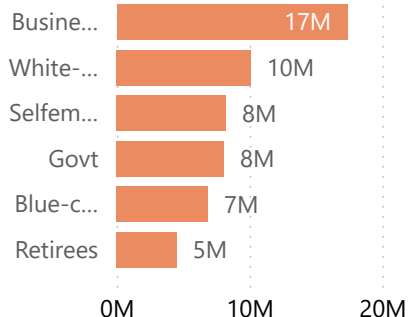
656K

Card_Category	Sum of Revenue	Sum of Total_Trans_Amt	Sum of Interest_Earned
Blue	46139398	36957875	6495888
Gold	2454072	2024078	373784
Platinum	1135608	953314	161629
Silver	5586332	4586746	812081
Total	55315410	44522013	7843382

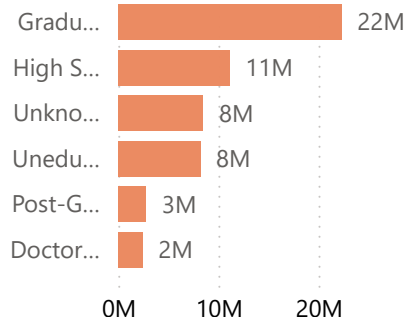
Sum of Revenue by Exp Type



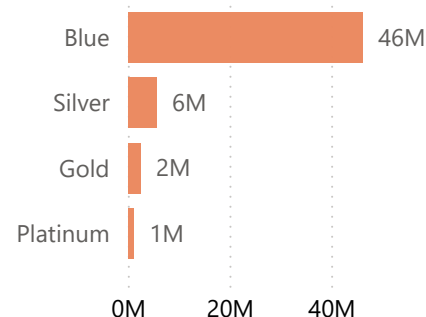
Sum of Revenue by Customer_Job



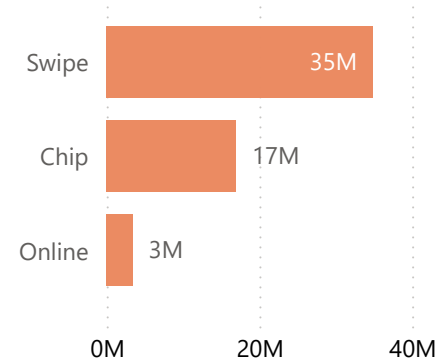
Sum of Revenue by Education_Level



Sum of Revenue by Card_Category



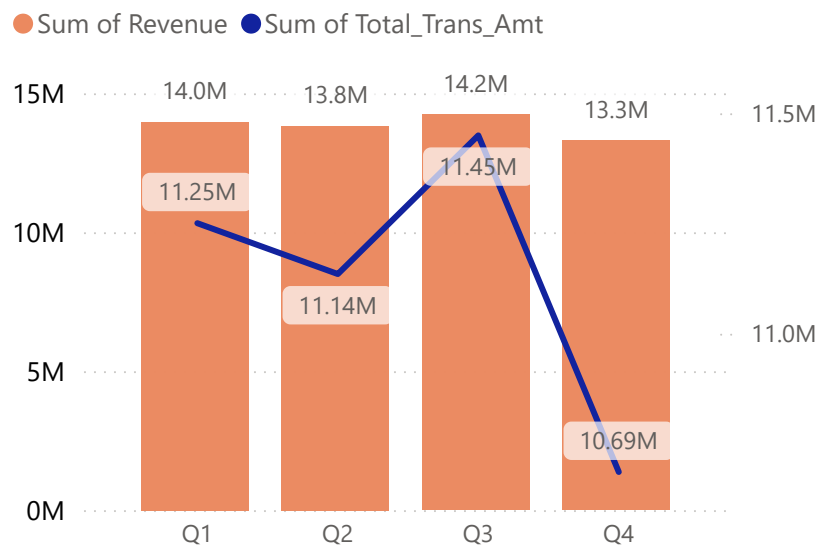
Sum of Revenue by Use Chip




Week_Start_Date

All

QTR Revenue and Total Trans Count



Credit Card Customer Report



Week_Start_Date

All

Revenue

55M

Total Interest

8M

Income

576M

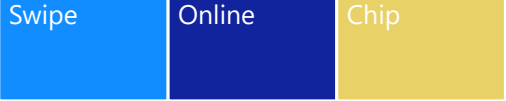
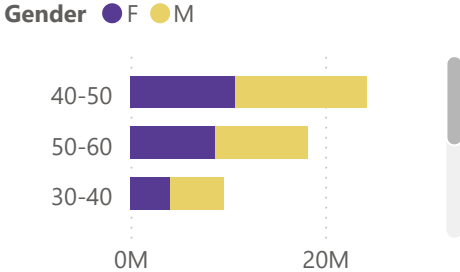
CSS

3.19

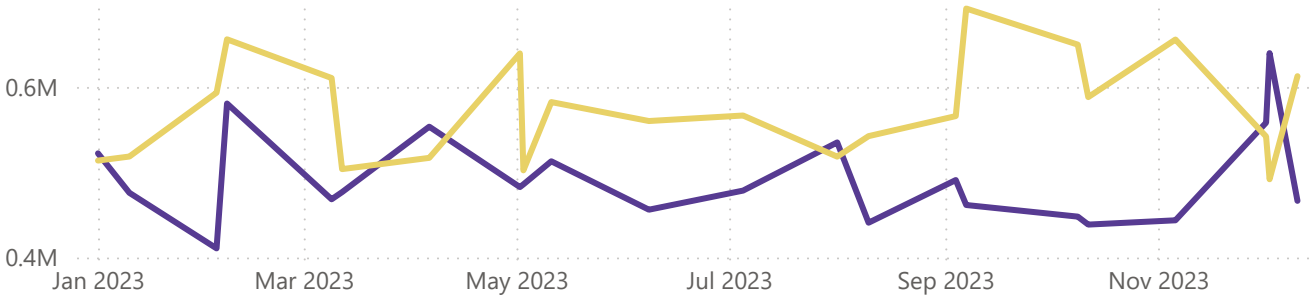
Revenue by Gender



Revenue by Age Group

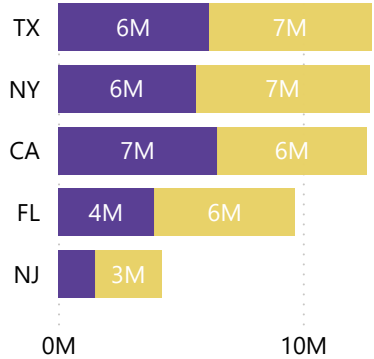


Revenue by Week

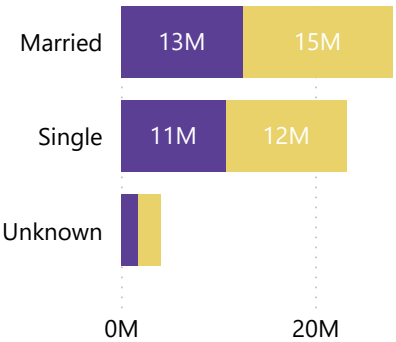


Customer_Job	Sum of Revenue	Sum of Interest_Earned	Sum of Income
Blue-collar	6904279	952801	72262158
Businessman	17387832	2539390	186959919
Govt	8111701	1160016	88773989
Retirees	4535184	630359	48675030
Total	55315410	7843382	575914439

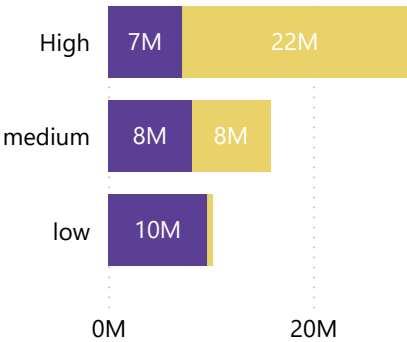
Top 5 States



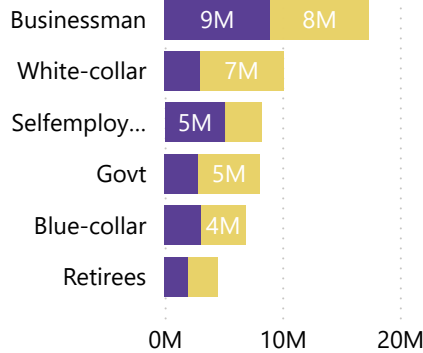
Revenue by Marital



Revenue by Income GRoup



Revenue by Customer Joab



Revenue by Education Level

